

Men's Basketball Game Notes

Contact: AARON LEAVITT Aaron.Leavitt@valpo.edu Office: 219.464.6953 Cell: 219.476.6680 www.valpoathletics.com Valpo Sports Media Relations Athletics-Recreation Center 1009 Union Street Valparaiso IN 46383

2013-14 Schedule and Results

2013	14 Schedule and	Nesults
Date	Opponent	Time/Result
Oct. 26	Hillsdale (exhibition)	W 69-60
Nov. 2	Robert Morris (exhibition)	W 90-82
Nov. 8	Murray State	W 77-74
Nov. 10	North Park	W 113-50
Nov. 13	at #/RV Illinois	L 64-52
Nov. 17	at Ohio!	L 76-72
Nov. 20	at Evansville!	L 100-92
Nov. 23	James Madison	W 81-49
Nov. 26	UCF	W 85-70
Nov. 29	Mercer!	L 117-108 (3ot)
Nov. 30	Cincinnati Christian!	W 94-58
Dec. 4	at Ball State	W 69-50
Dec. 7	Saint Louis	L 67-65
Dec. 14	Loyola Marymount	W 80-73
Dec. 21	vs. Southeastern #	W 89-46
Dec. 22	at UCF #	L 90-62
Dec. 29	at East Tennessee State	L 73-62
Jan. 2	UIC*	W 87-72
Jan. 4	at Oakland *	L 75-70
Jan. 10	Wright State *	L 62-45
Jan. 15	at Detroit *	W 78-70
Jan. 18	Milwaukee *	W 75-62
Jan. 23	at Youngstown State *	W 74-71
Jan. 25	at Cleveland State *	L 69-50
Jan. 29	#RV/ Green Bay *	W 75-60
Feb. 1	at UIC *	W 70-46
Feb. 7	Detroit *	L 59-57
Feb. 9	Oakland *	W 63-60
Feb. 15	at Milwaukee *	W 77-62
Feb. 20	at #RV/ Green Bay *	L 67-53
Feb. 22	Youngstown State *	W 68-66
Feb. 25	at Wright State *	6 p.m.
Mar. 1	Cleveland State *	1:35 p.m.
Mar. 4-11	Horizon League Championsh	ip
	(campus sites)	

All times Central.

Home games in bold and played at Athletics-Recreation Center.

! - Ohio Classic (Campus sites)

- at Jackson Hewitt UCF Holiday Classic (Orlando, Fla.)

* - indicates Horizon League game

Valparaiso (17-12, 9-5 Horizon)

Game #30 - Tuesday, Feb. 25 - 6 p.m. CT at Wright State (16-13, 8-6 Horizon)
Nutter Center (10,449) - Dayton, Ohio

Next Up in Crusader Basketball: Securing a bye in the Horizon League Championship is what the Valparaiso men's basketball team has its sights set on Tuesday night, as the Crusaders travel to Dayton, Ohio to face Wright State. A victory would guarantee Valpo no worse than a third-place finish in the league standings.

Last Time Out: It was tight all the way for the Valparaiso men's basketball team on Saturday afternoon, as the Crusaders never led Youngstown State by more than three points all game, but eight second-half 3-pointers, including the eventual game-winner inside the final minute from Bobby Capobianco, spurred Valpo to a 68-66 victory over the Penguins from the ARC. Alec Peters led the way for the Crusaders with 22 points, including five 3-pointers.

Following the Crusaders: *Audio* - Valpo Sports Radio Network (WVUR, 95.1 FM, Valparaiso; WEFM, 95.9 FM, Michigan City; WJOB, 1230 AM, Hammond) - Todd Ickow (PxP) and Aaron Leavitt (Color)

Video - ESPN3.com exclusive

Links for the live audio and video, as well as live stats, will be available at ValpoAthletics.com.

Head Coach Bryce Drew: Bryce Drew (65-32) is in his third season at the helm of the Valparaiso men's basketball program in 2013-14. Over his first two-plus seasons, Drew has led the Crusaders to 65 victories, including a school-record 26 last season, as well as two Horizon League regular season titles and one tournament championship. The 2012 HL Coach of the Year, Drew ascended to the head coaching position on May 17, 2011 after spending six seasons as an assistant and associate head coach with the Crusaders.

Series Notes: Wright State owns a narrow 12-11 edge in the all-time series over Valpo, but the Crusaders have the 9-7 advantage since joining the Horizon League. In games played at Wright State, the Crusaders are just 4-7 all-time against the Raiders. Valpo had won six of the last seven meetings in the series before WSU downed the Crusaders, 62-45, at the ARC earlier this season. Jordan Coleman paced Valpo in that game with 10 points.



@ ValpoBasketball #ValpoGameday #GoValpo



Valpo Men's Basketball



Men's Basketball Game Notes

Contact: AARON LEAVITT Aaron.Leavitt@valpo.edu

Office: 219.464.6953 Cell: 219.476.6680 www.valpoathletics.com Valpo Sports Media Relations Athletics-Recreation Center 1009 Union Street Valparaiso IN 46383

@ValpoBasketball...

...and the @HorizonLeague

- @ ValpoBasketball has won the #HLMBB regular season title each of the last two years and claimed the tournament title last year.
- The Crusaders were picked to finish in sixth place in the league standings in 2013-14 in preseason polling.
- After having a pair of All-League honorees the last two years, Valpo was one of just two teams not to have a preseason All-League choice.
- ...looking back at last year
- @ ValpoBasketball won its first #HLMBB tournament championship last year and returned to the NCAA Tournament for the first time since 2004.
- The Crusaders claimed their second straight Horizon League regular season title in 2012-13, going 13-3 in league play.
- Valpo earned a 14 seed in the Midwest Region of the NCAA Tournament, falling to Michigan State in second round action, 65-54.
- The Crusaders set new program records for total wins (26), home wins (16) and Division I true road wins (10) last year.
- Ryan Broekhoff was a First Team All-League and All-Region honoree, while Kevin Van Wijk earned Second Team honors both places.
- Lavonte Dority was tabbed the Horizon League's Sixth Man of the Year.

...looking ahead

- @ValpoBasketball has just one game left in the regular season following Tuesday's contest, as it hosts Cleveland State on Saturday.

...away from home

- @ValpoBasketball is coming off a season in which it went 10-5 in true road games - the program's first .500 season on the road since
- Valpo is just 5-8 in true road games so far this year, but is 4-3 on the road in Horizon League play.
- Over Bryce Drew's three seasons, the Crusaders are 17-7 on the road in #HLMBB games.

What's on the Line

- Tuesday's game against Wright State is critical for seeding for the #HLMBB tournament for the Crusaders.
- A win would secure Valpo no worse than a third-place finish and at least one bye in the league tournament.
- A win Tuesday also means that with a win on Saturday, the Crusaders would earn the second seed and the double bye.
- However, with a loss Tuesday, Valpo would likely fall down to the fourth seed for the tournament.

Avenging Losses

- In Bryce Drew's tenure, @ValpoBasketball has never suffered a season sweep against a league opponent.
- The Crusaders are 5-0 under Drew when facing an #HLMBB foe they lost to in the season's first matchup.
- This year, Valpo defeated Oakland in the second meeting after losing the first time around.
- The Crusaders have two games this week against teams they lost to the first time around - Wright State and Cleveland State

Block Party

- Thanks to the prowess of Moussa Gueye and Vashil Fernandez, @ ValpoBasketball has set a program record for blocked shots in a season.
- The Crusaders broke the previous record at Green Bay and now own 153 blocks on the season.
- Both Fernandez (at UIC) and Gueve (Oakland) have matched the program's single-game blocks record of 7 in the past few weeks.
- Gueye has blocked 60 shots this year, good for second in the Horizon League and already third on Valpo's single-season chart.
- Gueye became just the second player in program history to block 60+ shots in a season, joining Raitis Grafs, who did it twice.
- Fernandez is third in the league in blocks and eighth on Valpo's single-season chart with 50 rejections.
- Fernandez and Gueye are the first duo in program history to both block at least 50 shots in the same season.

Going Advanced

- @ValpoBasketball ranks among the top-91 teams in the nation in three out of the offensive "four factors" in advanced stats.
 - The Crusaders rank 51st in FT rate (46.5), 80th in effective FG pct.
- (51.6%) and 91st in offensive rebounding pct. (33.9%).
- However, Valpo is 338th in turnover pct. (22.4%) and defensively ranks 329th in forced turnover pct. (15.5%).
- Individually, Moussa Gueye ranks eighth nationally in offensive rebounding pct. (16.5%), while both Gueye (12th) and Vashil Fernandez (53rd) rank among the best in block pct.

Drew Gets New Contract, Sees Jersey Retired

- @ValpoBasketball announced in December that it had reached an agreement with Bryce Drew on a new, 10-year contract.
- The deal would keep Drew as the Crusaders' head coach through the 2022-23 campaign.
- Drew is one of just three coaches in #HLMBB history to win regular season titles in each of their first two seasons as a head coach.
- Drew currently sits as the fourth-winningest coach in #HLMBB history in terms of career winning percentage as well.
- Then, in late January, the #24 jersey became the first in Crusader history to be retired, in honor of both Drew and Bruce Lindner.

Mixing and Matching Lineups

- @ValpoBasketball has started six different lineups this year.
- The Crusaders have used a starting lineup of Fernandez, Adekoya, Peters, Dority and Williams in each of the last 11 games.
- 10 of the 12 players on the Crusaders' roster have started at least one game this season, including four of five freshmen.
- Dority and Peters have started all 29 games to date for Valpo.
- This year's roster had just five combined starts in a Crusader uniform entering the season - Dority (4) and Capobianco (1).

Freshmen Getting Minutes

- Valpo's five freshmen have combined for 42.1% of the Crusaders' total minutes played so far this season.
- Three of the five (Jubril Adekoya, Alec Peters, Lexus Williams) have played every game and are averaging at least 19 mpg, while Clay Yeo is averaging 13.1 mpg in 24 games.

Connecting From Inside

- @ ValpoBasketball has ranked among the top-5 in the nation in 2point pct. each of the last 3 years, hitting above 55% all 3 years.



Men's Basketball Game Notes

Contact: AARON LEAVITT Aaron.Leavitt@valpo.edu Office: 219.464.6953 Cell: 219.476.6680 www.valpoathletics.com Valpo Sports Media Relations Athletics-Recreation Center 1009 Union Street Valparaiso IN 46383

Horizon League Standings

(through games of Feb. 20)

(un ough guines of 1 co. 20)						
	Horizon		Overall			
<u>Team</u>	$\underline{\mathbf{W-L}}$	Pct.	$\underline{\mathbf{W-L}}$	Pct.		
Green Bay	12-2	.857	22-5	.815		
Cleveland State	10-4	.714	19-10	.655		
Valparaiso	9-5	.643	17-12	.586		
Wright State	8-6	.571	16-13	.552		
Detroit	6-8	.429	13-16	.448		
Milwaukee	6-8	.429	16-12	.571		
Oakland	6-8	.429	11-18	.379		
Youngstown State	6-8	.429	15-14	.517		
UIC	0-14	.000	5-23	.179		

Around the Horizon League

Tuesday, February 25

- *Youngstown State at Cleveland State, 6 p.m.
- *Valparaiso at Wright State, 6 p.m.
- *UIC at Milwaukee, 7 p.m.

Thursday, February 27

- *Milwaukee at Detroit, 6 p.m.
- *Green Bay at Oakland, 7 p.m.

Saturday, March 1

- *Wright State at UIC, 1 p.m.
- *Cleveland State at Valparaiso, 3 p.m.
- *Green Bay at Detroit, 3 p.m.
- *Oakland at Youngstown State, 6:05 p.m.

END OF REGULAR SEASON

* - indicates Horizon League game

- The Crusaders have ranked in the top-5 in the nation in 2-point pct. despite not having a starter taller than 6'8" during that stretch. - Valpo is shooting at a 52.7% clip from inside the arc this season.

Reloading This Year

- @ ValpoBasketball entered this season with eight newcomers after losing seven players, including six seniors, from last year's team.
- In all, only 22.8% of the scoring, 27.3% of the rebounding and 24.2% of the minutes played from last year's squad returned in 2013-14.
- Only four players on this year's roster played for the Crusaders prior to this season, and all played just last year at Valpo.
- The 8 newcomers include 5 freshmen and 3 transfers one eligible immediately, one eligible after sitting out and one who became eligible in Dec.
- This marks the first time in the last three seasons that the Crusaders have had a true freshman play for them.

In the Crusaders' Future...

- Valpo inked a pair of Canadian guards to National Letters of Intent during the early signing period.
- Max Joseph and Tevonn Walker are currently teammates at Vanier College in the St. Laurent borough of Montreal, Quebec.
- Walker was a First Team All-RSEQ All-Star last season after averaging 16.4 ppg, while Joseph is in his first year at the school.
- Walker has been ranked among the top-10 nationally in his class by Hoopstars Canada and North Pole Hoops, while Joseph has been ranked 22nd by NPH.

@WSURaiders

- Wright State enters Tuesday's game at 16-13 overall and 8-6 in #HLMBB play, one game back of the Crusaders.
- The Raiders have won three of their last four games, including a 65-61 win over Detroit last time out.
- The defensively-minded Raiders only score 67.3 ppg, but exhibit a balanced attack, as six different players average at least 7 ppg.

Bryce Drew

- Bryce Drew is in his third season as head coach of @ValpoBasketball and is in his ninth season overall on the coaching staff.
- Last season, Drew guided Valpo to its second straight regular season title, its first tournament title and a school record 26 wins.
- Drew was named #HLMBB Coach of the Year in 2011-12 in his first season as head coach.
- Drew was the first Crusader men's basketball Coach of the Year since 2001-02, when dad Homer won the honor in the Mid-Con.
- Drew led the Crusaders to 22 wins and the Horizon League regular season title in his first year at the helm.
- Prior to coaching, Drew spent seven seasons playing professionally, including six seasons in the NBA.
- Drew was a two-time Mid-Con MVP in his playing days with

Media Relations Information

Requests to cover home men's basketball games should be made through Aaron Leavitt, Assistant Director of Athletics for Media Relations, by contacting 219.464.6953 or Aaron.Leavitt@valpo.edu . Press row seating is available at the ARC for working media only. Updated statistics and notes from both schools will be available in the media room.

During the week, all player and coach interview requests should be directed to Aaron Leavitt. Media planning to attend practice should call ahead to confirm practice time. Game-day interviews prior to the contest are not permitted. Coach Drew and requested players will be available following the game in the media room.



Men's Basketball Game Notes

Contact: AARON LEAVITT Aaron.Leavitt@valpo.edu Office: 219.464.6953 Cell: 219.476.6680 www.valpoathletics.com Valpo Sports Media Relations Athletics-Recreation Center 1009 Union Street Valparaiso IN 46383

Valparaiso, helping the team to three NCAA tournament appearances.

- Drew hit "The Shot", a buzzer-beating 3-pointer in the first round of the 1998 NCAA tournament, to lift the Crusaders over Ole Miss.
- "The Shot" was named one of the top-35 All-Time Madness Moments by the NCAA as part of the celebration of 75 Years of March Madness.

#DrewFamilyDynasty

- Bryce is the third member of the Drew family to serve as head coach of @ValpoBasketball.
- Father Homer was head coach from 1988-2002, and then returned to lead Valpo from 2003-11.
- Brother Scott (current head coach of @BaylorMBB) led the Crusaders during the 2002-03 season after nine seasons as an assistant under Homer.
- A Drew has been at the helm of the Crusaders for the last 25 years. #DrewFamilyDynasty
- The Drew family has combined to lead @ ValpoBasketball to 455 victories and 11 postseason appearances. #DrewFamilyDynasty
- Overall, the trio of Drews owns 919 collegiate victories over a combined 45+ seasons of head coaching. #DrewFamilyDynasty

#CoachesWhoCanPlay

- @ValpoBasketball boasts one of the nation's highest-scoring staffs, as a trio of coaches combined for 4,211 points during their D-I careers.
- The Crusaders' coaching staff ranks fifth in the nation for most points scored on the Division I level as players.
- Head coach Bryce Drew scored 2,142 points during his four-year career with the Crusaders.
- Assistant coach Roger Powell Jr. tallied 1,178 points during his four-year career with Illinois.
- Assistant coach Matt Lottich poured in 891 points over his fouryear career at Stanford.
- Assistant coach Luke Gore also played collegiately at NAIA Bethel [Tenn.] College.

Lavonte Dority

- Dority led the Crusaders in scoring for the 15th time this season at Milwaukee, scoring 19 points in the winning effort.
- Dority set a new career best in the win at UIC, scoring 33 points (10-15 FG, 5-6 3PT, 8-10 FT), including 22 in the first half.
- Dority continued his strong play in the win over Green Bay, scoring 26 points on 9-12 FG (2-3 3PT) and 6-6 FT.
- Dority earned his second #HLMBB Player of the Week award of the last three weeks for his games against GB and UIC.
- Dority made it back-to-back 27-point efforts in the win at YSU, going 8-12 FG (3-4 3PT) and 8-8 FT.
- Dority earned #HLMBB Player of the Week honors for his efforts in Valpo's two wins at Detroit and against Milwaukee.
- Dority scored 19 of his 27 points in the first half of Valpo's win over Milwaukee, helping the Crusaders to a 10-point halftime lead.
- Dority scored 20 points, including 13-of-16 shooting from the foul line, in the win at Detroit.
- Dority tied for game-high honors against Saint Louis with 21 points, including the game-tying layup with 3.8 seconds to play.
- -Dority played 52 minutes in the 3OT game vs. Mercer, setting a then careerhigh with 31 points (7-14FG; 14-15FT) to go with 5 rebounds and 6 assists.
- Dority was named the Horizon League Sixth Man of the Year last year.
- Dority appeared in each of Valpo's last 25 games after becoming eligible last season, averaging 8.6 ppg, third-most on the team.

- Dority scored in double figures nine times and led Valpo in scoring on three occasions.
- Dority was named Horizon League Newcomer of the Week following a 20-point game at Missouri State in his Crusader debut.
- Dority transferred to Valpo from South Florida, where he appeared in 35 games, at the semester break in 2011-12.

Bobby Capobianco

- Capobianco hit two late 3-pointers, including the eventual gamewinner inside the final minute, last time out against Youngstown St.
- Capobianco narrowly missed a double-double in the home win over Oakland, tallying 10 points and nine rebounds (six offensive).
- Capobianco scored 10 points, including 8-of-10 from the foul line, in 21 minutes off the bench in the Crusaders' win at Detroit.
- Capobianco tallied 14 points and eight rebounds Dec. 7 against Saint Louis.
- Capobianco played 38 minutes off the bench in the 3OT game vs. Mercer, posting a double-double with a career-high 23 points and 10 rebounds.
- Capobianco totaled 14 points, 9 rebounds, 3 blocks and 3 steals in the Crusaders' home win over UCF.
- Capobianco enters his senior year after averaging 5.9 points and 4.5 rebounds per game last year in his first season as a Crusader.
- Capobianco traveled with an Athletes in Action squad to Jamaica this past summer.
- Capobianco shot at a 55.1% clip from the field and scored in double figures six times last season.
- Capobianco was twice named Horizon League Newcomer of the Week.
- Capobianco played his first two seasons at Indiana and sat out the 2011-12 season after transferring to Valpo.

Jordan Coleman

- Coleman posted his first career double-double in the win at Milwaukee, scoring 14 points and grabbing a career-high 11 rebounds. Coleman led the Crusaders in scoring for the fourth time this year with 10 points against Wright State.
- Coleman returned to the starting lineup with 13 points, six rebounds and three assists in the win over UIC.
- Coleman scored in double figures each of Valpo's first seven games, ending the streak with a 15-point effort in the win over UCF.
- Coleman came off the bench against James Madison and went 6-of-7 from the floor, matching his career high with 16 points.
- Coleman led Valpo at Illinois with 15 points and eight rebounds.
- Coleman set a new career high with 16 points in season-opening win over Murray State, including a perfect 8-of-8 effort from the foul line.
- Coleman appeared in 29 games off the bench in his first season as a Crusader, averaging 14.9 minutes and 4.4 points per game.
- Coleman scored a season-high 15 points in his Crusader debut against Georgia Southern.
- Coleman was an All-Conference selection for SWIC during the 2011-12 season, finishing second on the team with 10.2 ppg.
- Coleman started his collegiate career as a freshman at Hawai'i.

Vashil Fernandez

- Fernandez tallied seven points and eight rebounds last time out in the win over Youngstown State.
- Fernandez matched a Crusader single-game record with seven blocks and also led Valpo with seven rebounds at UIC.
- Fernandez set a then-career best with five blocked shots and also chipped in six points and seven rebounds against Wright State.



Men's Basketball Game Notes

Contact: AARON LEAVITT Aaron.Leavitt@valpo.edu Office: 219.464.6953 Cell: 219.476.6680 www.valpoathletics.com Valpo Sports Media Relations Athletics-Recreation Center 1009 Union Street Valparaiso IN 46383

- Fernandez tallied his second career double-double at ETSU, scoring 10 points and grabbing a career-high 14 rebounds.
- Fernandez posted his first career double-double in the win over Cincinnati Christian, tallying 11 points and 12 rebounds.
- Fernandez went 5-of-7 from the floor in a 14-point, 7-rebound effort off the bench in Valpo's season-opening victory over Murray State.
- Fernandez played for Jamaica in its first-ever appearance at the FIBA Americas Championship in September.
- Fernandez appeared in four games, including a victory over Argentina, the world's third-ranked team.
- Fernandez also traveled with an Athletes in Action squad to New Zealand this past August.
- Fernandez made 27 appearances off the bench last season in his first season of action, totaling 30 points and 38 rebounds.
- Fernandez made his senior international debut in the summer of 2012 for Jamaica at the FIBA Centrobasket tournament.
- Fernandez helped Jamaica to a 3rd place finish, its best ever at Centrobasket.

Moussa Gueye

- Gueye went for five points, five rebounds and five blocks at Green Bay, giving him 60 blocked shots on the season.
- Gueye set a new career high, matching the Crusader program record with seven blocked shots in the home win over Oakland.
- Gueye also scored nine points on perfect 4-of-4 shooting and grabbed five rebounds in the victory over the Grizzlies.
- Gueye scored a career-high 11 points in the win at YSU, hitting all five of his free throw attempts and also grabbing six boards.
- Gueye registered a career-high 13 rebounds to go with six points and four blocked shots Dec. 7 against Saint Louis.
- Gueye scored in double figures for the first time in his career with 10 points in the win over Cincinnati Christian.
- Gueye is eligible to play immediately at Valpo as a fifth-year senior after earning his bachelor's degree from Alabama.
- Gueye started 27 games as a junior last season for the Crimson Tide, helping Alabama to 23 wins and a spot in the NIT quarterfinals.
- Gueye averaged 3.9 rebounds and 1.4 blocks per game, and posted 1.9 blocks per game within SEC play, ranking third in the league.
- Gueye appeared in 12 games for Alabama as a sophomore in 2011-12 after recovering from an offseason injury.
- Gueye, a consensus pick as one of the top JuCo centers in the nation, was Conference Freshman of the Year at Lake Land [III.] College in 2009-10.

David Chadwick

- Chadwick started the second half at ETSU and played eight minutes, finishing with two points and three rebounds.
- Chadwick tallied seven points and five rebounds in just 13 minutes in the win over Southeastern.
- Chadwick paced the Crusaders in scoring after missing four games, scoring 14 points on 6-of-9 shooting in the win over CCU.
- Chadwick scored nine points off the bench in the win over North Park.
- Chadwick is eligible to play this season after sitting out last year as a transfer from Rice, and has two seasons of eligibility remaining.
- Chadwick traveled with an Athletes in Action squad on a tour of Lithuania this past summer.
- Chadwick appeared in 52 games over his two seasons at Rice.
- Chadwick was a starter at Hargrave Military Academy for a squad which reached the #1 ranking nationally.

Jubril Adekoya

- Adekoya tied for team-high honors with 11 points on 4-of-6 shooting at Green Bay.
- Adekoya hit all five of his 2-point attempts in a 12-point, 5-rebound effort in the home win over Green Bay.
- Adekoya scored a career-best 13 points and added five rebounds in the win at YSU.
- Adekoya narrowly missed a double-double in the win at Detroit, posting 11 points and nine rebounds in a season-high 34 minutes.
- -Adekoya picked up a career-high four steals, all in the first half, at Oakland.
- Adekoya scored 11 points on 4-of-5 shooting at UCF.
- Adekoya set a new career high with 12 points and also led the Crusaders with eight boards in the win at Ball State.
- Adekoya tallied seven points and eight rebounds in the win over Cincinnati Christian.
- Adekoya knocked down all four of his field goal attempts for 11 points in a win over North Park.
- Adekoya was a Third Team All-State honoree as a senior at Andrew [Ill.] H.S.
- Adekoya finished his career with the Thunderbolts as the program's all-time leading scorer and rebounds.

Nick Davidson

- Davidson hit a pair of shots for four points in four minutes of action at Cleveland State.
- Davidson tallied seven points, including his first career 3-pointer, and handed out five assists in the win over Cincinnati Christian.
- Davidson debuted for Valpo against North Park, scoring five points and grabbing three rebounds.
- Davidson was named Area Player of the Year by both the NWI Times and the Post-Tribune as a senior.
- Davidson helped Andrean [Ind.] H.S. to the regional title in 2013 as a senior.

Alec Peters

- Peters has led the Crusaders in scoring in four of the last five games, including 22 points (8-15 FG, 5-11 3PT) last time out in the win over YSU.
- Peters earned #HLMBB Freshman of the Week honors for the fourth time for his efforts against YSU and Green Bay (11 pts).
- Peters led Valpo in scoring in home games against Detroit (16 pts) and Oakland (13 pts).
- Peters matched his career high with 30 points in the win over LMU.
- Peters went 9-16 from the floor, including 4-7 from 3-point range, and 8-9 from the foul line.
- Peters was named #HLMBB Player of the Week by College Sports Madness and Freshman of the Week for the third time by the HL.
- Peters totaled 22 points, nine rebounds and five assists in 49 minutes in the triple-overtime game against Mercer.
- Peters scored 30 points at Evansville, including seven 3-pointers.
- The 30 points was the most by a Crusader freshman since Raitis Grafs scored 30 against Belmont in January of 2000.
- Peters earned his second #HLMBB Freshman of the Week honor of the season for his efforts against Evansville and JMU.
- Peters posted his first career double-double at Ohio, going for 16 points and 13 rebounds.
- Peters was named #HLMBB Freshman of the Week following the opening weekend of play.
- Peters went for 12 points and tied for team-high honors with eight rebounds in the win over Murray State to open the season.



Men's Basketball Game Notes

Contact: AARON LEAVITT Aaron.Leavitt@valpo.edu

Office: 219.464.6953 Cell: 219.476.6680 www.valpoathletics.com

Valpo Sports Media Relations Athletics-Recreation Center 1009 Union Street Valparaiso IN 46383

- Peters finished fifth in Illinois Mr. Basketball voting as a senior at Washington H.S.
- Peters was a two-time First Team All-State honoree and led the Panthers to a spot in the regional finals as a senior.

Lexus Williams

- Williams handed out a career-best eight assists in the home win over Green Bay.
- Williams earned #HLMBB Freshman of the Week honors after averaging 17 points, four rebounds and three assists per game in a pair of wins over Detroit and Milwaukee.
- -Williams scored a career-best 22 points in the win at Detroit, going 5-of-7 from the field and 10-of-12 from the foul line.
- Williams scored 11 points, including eight in the first two minutes of the second half, in the win over UIC.
- Williams was named #HLMBB Freshman of the Week Dec. 2.
- Williams tallied 11 points, eight rebounds, four assists and three steals in the win over CCU.
- Williams scored 15 points in 51 minutes against Mercer, all of which came in the first half. Williams scored eight points in his Crusader debut, the season-opening win over Murray State.
- Williams was an All-Conference honoree at Marist [III.] H.S. as a senior.
- Williams led Marist to regional final during his final season after helping program capture the regional championship as a junior.

Clay Yeo

- Yeo was named #HLMBB Freshman of the Week Feb. 10 for his effort in the win over Oakland.
- Yeo hit a career best four 3-pointers for 12 points, including the game-winner with 7.4 seconds to play.
- Yeo's defense in his 25 minutes limited Travis Bader to just 1-of-8 3-point shooting.
- Yeo hit three of four shots, including both of his 3-point attempts, for eight points off the bench at Cleveland State.
- Yeo scored five key second-half points to give Valpo the lead for good in the win at Detroit.
- Yeo tallied nine points and six rebounds off the bench in the win at Ball State.
- Yeo played a team-high 30 minutes in the win over CCU, totaling 11 points and five assists.
- Yeo went 6-of-8 from the floor for 15 points and also handed out a team-best five assists in win over North Park.

1/		14/1	
Va	Ipo	When	
Playing at home	11-4	Outrebounding opponents	16-4
Playing on the road	5-8	Outrebounded by opponents	1-6
Playing at a neutral site	1-0	7 11	
		Better FG% than opponents	15-6
Playing at night (5 p.m. or later local)	10-8	Worse FG% than opponents	2-6
Playing during the day (noon-4:59 p.m.)	7-4		
		Better FT% than opponents	13-6
Leading at halftime	12-2	Worse FT% than opponents	4-6
Tied at halftime	0-0		
Trailing at halftime	5-10	Fewer turnovers than opponents	4-1
Playing overtime	0-1	More turnovers than opponents	10-11
Dlaving in Navamban	5-4	g : 00	7.0
Playing in November Playing in December	3-4	Scoring 80 or more points	7-2
Playing in December Playing in January	5-3	Scoring 70-79 points	7-2 3-3
Playing in February	4-2	Scoring 60-69 points Scoring less than 60 points	0-5
Playing in March	0-0	Scoring less than 60 points	0-3
Traying in March	0 0	Opponents score 80 or more points	0-3
Playing on Sunday	2-3	Opponents score 70-79 points	6-3
Playing on Monday	0-0	Opponents score 60-69 points	5-5
Playing on Tuesday	1-0	Opponents score less than 60 points	6-1
Playing on Wednesday	3-2	off seem seem see berne	
Playing on Thursday	2-1	Game decided by 5 points or less	4-4
Playing on Friday	1-3	Game decided by 6-10 points	2-2
Playing on Saturday	8-3	Game decided by 11-15 points	5-3
		Game decided by more than 15 points	6-3
		•	

Superlatives

Double-Digit Scoring:

Valpo - 86.

(Dority - 25; Peters - 16; Coleman - 12; Williams - 8; Adekoya - 7; Capobianco - 6; Carter - 3; Fernandez - 3; Yeo - 3; Gueye - 2; Chadwick - 1)

Opponents - 85.

Double-Digit Rebounding:

Valpo - 9.

(Gueye - 4; Fernandez - 2;

Capobianco - 1; Coleman - 1; Peters - 1)

Opponents - 6.

Double Doubles:

Valpo - 5.

(Fernandez - 2; Capobianco - 1;

Coleman - 1; Peters - 1)

Opponents - 6.

Dunks:

Valpo - 60.

(Fernandez - 25; Coleman - 13; Gueye - 9;

Peters - 4; Capobianco - 3; Dority - 2;

Yeo - 2; Adekoya - 1; Williams - 1)

Opponents - 38.

- Yeo was named an Indiana All-Star as a senior after earning Junior All-Star recognition the previous season.

- Yeo led Triton [Ind.] H.S. to the 1A state championship game as a senior.

Keith Carter

- Carter set a new career best, handing out six assists last time out in the home win over YSU.
- Carter hit a pair of key first-half 3-pointers in an eight-point effort in the win at Milwaukee.
- Carter scored all eight of his points in the final six minutes in the win at YSU.
- Carter hit all three of his field goal attempts, including two 3's, and dished out five assists in the win over Milwaukee.
- Carter scored 10 points and grabbed five rebounds at Oakland.
- Carter scored a team-high 19 points on 7-of-8 shooting, including 13 (5-5) in the second half, in the win over UIC.
- Carter kicked off his Valpo career with eight points and five assists in the win over Southeastern.
- Carter debuted for the Crusaders in December and has three seasons of eligibility at Valpo.
- Carter transferred to Valpo from Saint Louis at the semester break last season.
- Carter was runner-up for Illinois Mr. Basketball 2012 at Proviso East H.S. to Jabari Parker.



Men's Basketball Game Notes

Contact: AARON LEAVITT Aaron.Leavitt@valpo.edu Office: 219.464.6953 Cell: 219.476.6680 www.valpoathletics.com

Valpo Sports Media Relations Athletics-Recreation Center 1009 Union Street Valparaiso IN 46383

2013-14 Valparaiso Men's Basketball Roster

#	Name	Pos.	Ht.	Wt.	Yr.	Hometown/High School [Prev. School]
0	Keith Carter	G	6-0	185	So.	Maywood, Ill./Proviso East [Saint Louis]
2	Jordan Coleman	G	6-5	190	Sr.	North Hollywood, Calif/Calabasas [Southwestern Illinois College/Hawai'i]
4	LaVonte Dority	G	6-1	200	Sr.	Chicago, Ill./Foreman [USF]
5	Bobby Capobianco	F	6-10	235	$5^{th}/Sr$.	Loveland, Ohio/Loveland [Indiana]
10	Moussa Gueye	C	7-0	270	$5^{th}/Sr$.	Thies, Senegal/[Alabama/Lake Lane (Ill.) College]
11	Clay Yeo	G/F	6-4	180	Fr.	Bourbon, Ind./Triton
14	Vashil Fernandez	F	6-10	245	Jr.	Kingston, Jamaica/Princeton Day [Md.] Academy
15	Lexus Williams	G	5-11	155	Fr.	Chicago, Ill./Marist
22	Nick Davidson	G	6-3	200	Fr.	Merrillville, Ind./Andrean
23	Jubril Adekoya	F	6-7	225	Fr.	Tinley Park, Ill./Andrew
25	Alec Peters	F	6-8	225	Fr.	Washington, Ill./Washington
32	David Chadwick	F	6-9	220	Sr./Jr.	Charlotte, N.C./Hargrave Military Academy [Rice]
	E. Victor Nickerson	G/F	6-7	195	Jr.^	Atlanta, Ga./Norcross [Charlotte]

^{^ -} must sit out entire 2013-14 season due to NCAA transfer regulations; will have two seasons of eligibility remaining

Coaching Staff

Head Coach: **Bryce Drew** (Valparaiso, 1998) – 3rd season Assistant Coaches: **Roger Powell Jr.** – 3rd season; **Luke Gore** – 12th season; **Matt Lottich** – 1st season Director of Basketball Operations: **Will Phipps** – 3rd season Graduate Assistant/Strength Coach: **Derek Bol** – 2nd season Graduate Manager: **Ben Boggs** – 1st season

Pronunciation Guide

Jubril Adekoya: juh-BRILL add-uh-KOY-uh LaVonte Dority: la-VON-tay Vashil Fernandez: va-SHEEL Moussa Gueye: MOO-suh GAY Clay Yeo: YO

Valpo All-Time Versus Wright State

Date	Site	W/L	Score		
Dec. 6, 2007	Dayton, Ohio	W	71-66		
Mar. 1, 2008	Valparaiso, Ind.	W(ot)	75-73		
Mar. 7, 2008	Indianapolis, Ind.	W	72-67		
Jan. 10, 2009	Valparaiso, Ind.	L	64-48		
Feb. 5, 2009	Dayton, Ohio	L	68-58		
Mar. 3, 2009	Dayton, Ohio	L	68-56		
Jan. 10, 2010	Dayton, Ohio	L	59-57		
Feb. 4, 2010	Valparaiso, Ind.	L	75-71		
Jan. 14, 2011	Dayton, Ohio	W	71-60		
Feb. 12, 2011	Valparaiso, Ind.	W	58-56		
Jan. 8, 2012	Dayton, Ohio	L	73-55		
Feb. 4, 2012	Valparaiso, Ind.	W	63-54		
Jan. 19, 2013	Valparaiso, Ind.	W	69-63		
Feb. 12, 2013	Dayton, Ohio	W	68-61		
Mar. 12, 2013	Valparaiso, Ind.	W	62-54		
Jan. 10, 2014	Valparaiso, Ind.	L	62-45		
(only games since joining Horizon League listed)					

All-time series: WSU leads 12-11 At Valpo: Valpo leads 6-5 At WSU: WSU leads 7-4 At neutral site: Valpo leads 1-0

Among the Horizon League Leaders

Leaders					
Individua	l Leaders (within	top 5)			
Lavonte Dority	Free Throw Pct.	3rd	.853		
Lavonte Dority	Scoring	5th	16.6		
Lavonte Dority	3-Point Pct.	5th	.435		
Lavonte Dority	3-Pointers/Game	5th	2.1		
Vashil Fernandez	Blocked Shots	3rd	1.7		
Moussa Gueye	Blocked Shots	2nd	2.1		
Team L	eaders (within to	p 3)			
Rebounding Defense		1st	31.6		
Rebounding Margin 1st +5.8					
Field Goal Pct. Defense 2nd			.392		
3-Point Pct.	2nd	.375			
Rebounding Offense		2nd	37.3		
Blocked Shots		2nd	5.3		
Scoring Margin 3rd +e			+6.4		
Field Goal Pct.		3rd	.471		



Men's Basketball Game Notes

Contact: AARON LEAVITT Aaron.Leavitt@valpo.edu Office: 219.464.6953 Cell: 219.476.6680 www.valpoathletics.com

Valpo Sports Media Relations Athletics-Recreation Center 1009 Union Street Valparaiso IN 46383



Bryce Drew Head Coach 3rd Season 65-32 overall and at Valpo Valparaiso, 1998

Bryce Drew was named head coach of the Valparaiso men's basketball program in May of 2011.

Drew guided the Crusaders to their second straight Horizon League regular season title during the 2012-2013 season and also led Valpo to its first Horizon League Championship crown, returning the Crusaders to the NCAA Tournament for the first time since 2004 - the program's 12th postseason berth in the last 18 seasons. Along the way, Valpo won a school-record 26 games, including a

record 16 victories at the ARC and a Division I-best 10 true road victories. Drew guided four players this season who earned postseason honors from the Horizon League, including a pair of All-Region honorees in Ryan Broekhoff and Kevin Van Wijk.

Drew led Valpo to 22 victories in his rookie season at the helm of the program, including a 14-4 mark in Horizon League play to capture the league regular season title by two games. He also guided the Crusaders to the Postseason NIT. Drew was honored as the Horizon League Coach of the Year for his efforts on the bench, while he coached two First Team All-League selections in Van Wijk and Broekhoff, the latter of whom was named the league Player of the Year and an Honorable Mention All-American.

Drew, the most decorated player in Crusader men's basketball history, spent the six seasons prior to his hiring as head coach as a member of the Valparaiso coaching staff, including the previous five years as associate head coach. Drew, who helped guide Valpo through their transition into a top-ten league in the Horizon League, became just the fourth new head coach of the Crusader men's basketball program in the last 31 years.

Drew joined the Valparaiso coaching staff prior to the 2005-2006 season, and over his six seasons on the bench as an assistant/associate helped lead the Crusaders to 102 victories. With Drew on the staff, Valpo moved into the Horizon League in 2007-2008 and returned to the postseason with a trip to the College Basketball Invitational, where it won its first-round game at Washington. In his final season as associate head coach, he helped guide the Crusaders to 23 wins and a postseason berth in the CollegeInsider.com Tournament while receiving votes in the ESPN/USA Today Top 25 Coaches Poll for four consecutive weeks.

Drew has coached 13 players who have gone on to play professional basketball overseas. He has helped coach Valparaiso as it has led the Horizon League in scoring twice, while the program also set the Horizon League single-season record for 3-pointers made (330) during the 2007-2008 season. Drew was recognized among the league's and nation's top assistant coaches by Hoop Scoop and Jeff Goodman of FoxSports.com and also has been named among the Top Recruiters of Chicago by the Chicago Sun-Times.

As a student-athlete, Drew cemented himself as the best player in Valparaiso men's basketball history. Drew, who arrived at Valpo after earning Indiana Mr. Basketball honors and being named Indiana Gatorade Player of the Year in 1994, began his career by garnering Mid-Continent Conference Newcomer of the Year and Mid-Con Tournament MVP honors as a freshman. Drew, a four time All-Conference honoree, shined during the conference tournaments, earning All-Tournament Team honors each of his four seasons and picking up three Mid-Continent Conference Tournament MVP awards. He was also twice decorated as Mid-Con Most Valuable Player, one of only four players to be so honored twice in their career. Drew's career culminated as a senior by being named a Third Team All-American by the Basketball Times.

Drew led the Crusaders to four Mid-Continent Conference regular season championships, four tournament titles and three trips to the NCAA Tournament. Drew, the career leader in points (2,142), three-point field goals (364) and assists (626) at Valpo, etched his name into the American consciousness in 1998 when he hit "The Shot" in the first round of the NCAA Tournament to beat Ole Miss. The play, in which Drew caught a tip pass from teammate Bill Jenkins off a full-court feed from Jamie Sykes, won Drew an ESPY award and gave Valpo its first NCAA Tournament win in school history, propelling the Crusaders to the Sweet Sixteen.

Drew also excelled internationally during his time on the court with the Crusaders, playing for the gold-medal winning Team USA at the World University Games in 1997. Following his collegiate career, Drew again made school history when the Houston Rockets drafted him with the 16th pick in the 1998 NBA Draft, the first time a Crusader had been chosen in the first round. Drew's NBA career lasted six seasons with the Rockets, Chicago Bulls, and Charlotte and New Orleans Hornets, with his best season coming in 2000-2001 when he started 41 games for the Bulls, averaging 6.3 points and 3.9 assists per game. A prolific shooter, Drew set a Hornet record when he connected on nine consecutive three-point attempts. He competed in the postseason twice as a pro, with Houston in 1999 and with Charlotte in 2002.

Over the course of his NBA career, Drew scored over 1,000 points and made 37% of his three-point attempts. In 1999, he was honored by the NBA with the Henry P. Iba Citizen Athlete Award for sportsmanship. Drew played alongside 12 NBA All-Stars during his time in the NBA, including three players who were named among the Top 50 NBA Players of All Time. He also played under a quintet of head coaches who have combined for five NBA Championship rings. Following his six seasons in the NBA, Drew played professionally overseas for a season, playing for Reggio Calabria (Italian Serie A) and Pamesa Valencia (Spanish Liga ACB) before returning to the States to join the Crusader coaching staff.

Drew is twice a member of the Valparaiso University Hall of Fame, as he was inducted as an individual in 2003 and as part of the 1997-1998 Sweet Sixteen team in 2009. He also has been honored as one of the 150 most influential people in Valparaiso University's 150 years.

Drew graduated from Valparaiso in 1998 with a bachelor's degree in sports management and a minor in business. He and his wife Tara reside in Valparaiso.





Contact: AARON LEAVITT Aaron.Leavitt@valpo.edu Office: 219.464.6953 Cell: 219.476.6680 www.valpoathletics.com Valpo Sports Media Relations Athletics-Recreation Center 1009 Union Street Valparaiso IN 46383

#0 Keith Carter

Guard * 6'0" * 185 lbs. * Sophomore Maywood, III. * Proviso East [Saint Louis]

2013-14: Sat out first semester of season due to NCAA transfer regulations ... debuted in the starting lineup Dec. 21 against Southeastern, tallying eight points, five assists, three rebounds and two steals ... played a team-high 28 minutes the next day at UCF, going for six points, four assists and three rebounds ... scored five



points and grabbed two rebounds Dec. 29 at East Tennessee State ... went 7-of-8 from the floor in exploding for 19 points in win over UIC Jan. 2 ... went a perfect 5-of-5 in the second half for 13 points to help Crusaders overcome eight-point halftime deficit ... scored 10 points and grabbed five rebounds off the bench Jan. 4 at Oakland ... nailed all three of his field goal attempts, including a pair of 3-pointers, to score 10 points while also handing out a game-high five assists in Jan. 18 win over Milwaukee ... scored all eight of his points in the final 5:30 of Valpo's win at Youngstown State Jan. 24 ... hit a pair of baskets which gave the Crusaders the lead in final 3:30 of win over the Penguins ... scored seven points and tallied career-high three steals in Jan. 29 win over Green Bay ... hit a pair of first-half 3-pointers in eight-point effort Feb. 15 in win at Milwaukee to help Crusaders push out an early lead ... set new career high with six assists in Feb. 22 win over Youngstown State.

2012-13 (Saint Louis): Appeared in three games for the Billikens as a freshman while dealing with an injury ... scored six points in 21 minutes against Eastern Illinois and three points in 14 minutes versus USC Upstate ... also saw action against Santa Clara ... transferred to Valpo prior to the start of the spring semester.

Prep: A four-year letterwinner for the Pirates ... runner-up for Illinois Mr. Basketball 2012 ... a first-team All-State honoree from both the Associated Press and Chicago Tribune as a senior ... helped lead Proviso East to a runner-up finish in the 4A state championship and a 32-1 record during his final season ... averaged more than 20 points and five assists per game as a senior ... earned All-Conference honors his junior and sophomore seasons ... named MVP of the Proviso West Tournament his senior year after averaging more than 17 ppg during the four-game tourney ... played AAU basketball for Next Level Performance.

Personal: Keith is the son of Keith Carter Sr. and Rosalyn Martin ... major is sports management ... born April 26, 1994.

2013-14 SEASON HIGHS				
Points	19, UIC (1/2/14)			
Rebounds	5, at Oakland (1/4/14)			
Assists	6, Youngstown St. (2/22/14)			
Steals	3, Green Bay (1/29/14)			
Blocks	1, twice (M.R. 1/25/14)			
FG Made	7, UIC (1/2/14)			
3PT Made	2, five times (M.R. 2/15/14)			
FT Made	4, Green Bay (1/29/14)			



Men's Basketball Game Notes

Contact: AARON LEAVITT Aaron.Leavitt@valpo.edu **Office:** 219.464.6953 **Cell:** 219.476.6680 www.valpoathletics.com

Valpo Sports Media Relations Athletics-Recreation Center 1009 Union Street Valparaiso IN 46383

#2 Jordan Coleman

Guard * 6'5" * 190 lbs. * Senior North Hollywood, Calif. * Calabasas [Southwestern Illinois College/Hawai'i]

2013-14: Set new career high in season opener, pouring in team-high 16 points in win over Murray State Nov. 8 ... output against Racers was highlighted by 8-of-8 effort from foul line ... also matched career best with eight rebounds ... scored 14 points in Nov. 10 win over North Park, while also adding four rebounds, three



assists, two steals and two blocked shots ... led Crusaders with 15 points and eight rebounds at Illinois Nov. 13 ... went 9-of-10 from the free throw line en route to 11 points and seven rebounds at Ohio Nov. 17 ... scored 12 points at Evansville Nov. 20 ... matched career best with 16 points on 6-of-7 shooting from the field in win over James Madison Nov. 23 ... also set new career high with four assists against the Dukes ... scored 15 points, including 7-of-8 from the foul line, to help in win against UCF Nov. 26 ... played just eight minutes due to injury Nov. 29 against Mercer, missing Nov. 30 game versus Cincinnati Christian ... returned to lineup Dec. 4 at Ball State with nine points and seven rebounds ... scored 10 of his 12 points in Dec. 14 come-from-behind win over Loyola Marymount in the second half ... totaled 13 points, team-high six rebounds and three assists without committing a turnover Jan. 2 in HL-opening win over UIC ... scored 12 points, all in the first half, and handed out three assists at Oakland Jan. 4 ... led Crusaders with 10 points Jan. 10 against Wright State ... missed Jan. 15 game at Detroit due to injury ... returned against Milwaukee Jan. 18 with eight points on 3-of-4 shooting in the win ... converted key 3-point play with 4:11 to play against the Panthers to help secure the win ... scored all seven of his points in Feb. 1 win at UIC in the second half ... picked up first career double-double in Feb. 15 win at Milwaukee, scoring 14 points and grabbing a career-high 11 rebounds ... was a perfect 5-of-5 from the floor in the win over the Panthers ... scored eight points Feb. 20 at Green Bay.

2012-13: Made his debut as a junior for the Crusaders ... appeared in 29 games off the bench for Valpo, averaging 14.9 minutes and 4.4 points per game ... debuted against Georgia Southern Nov. 19, scoring 15 points in 24 minutes ... connected on all four of his 3-point attempts against the Eagles ... also grabbed five rebounds in the season-opening win ... made first five triples of his Crsuader career ... played a season-high 27 minutes at Nebraska, scoring six points and recording six rebounds ... scored eight points in back-to-back games Nov. 18 at Kent State and Nov. 23 vs. Chicago State ... tallie season-best four steals Dec. 22 in win over Purdue Calumet ... scored 10 points in win at Murray State Dec. 29 ... approached a double-double in Horizon League victory over Cleveland State Jan. 4, ending the night with nine points and a season-best eight rebounds ... scored eight points at Youngstown State Jan. 30 ... recorded nine points and four rebounds, including three offensive, in victory against UIC Feb. 5.

Southwestern Illinois College: Played in 27 games as a sophomore at Southwestern Illinois Junior College last year ... an All-Conference honoree ... helped team to 21 victories ... finished second on the team with 10.2 points per game ... also averaged three rebounds and three assists per game.

Hawai'i: Appeared in two games off the bench for the Warriors in the 2010-2011 season.

Prep: Played at Calabasas High School (Calif.) ... averaged 19.8 points and 5.5 rebounds per game during senior season ... first-team All-California Interscholastic Federation honoree ... named Player of the Year by the Ventura County Coaches Association ... also named league MVP, as well as team MVP.

CAREER HIGHS (at valpo)				
Points	16, twice (M.R. 11/23/13)			
Rebounds	11, at Milwaukee (2/15/14)			
Assists	4, James Madison (11/23/13)			
Steals	4, Purdue Calumet (12/22/12)			
Blocks	2, four times (M.R. 1/29/14)			
FG Made	6, James Madison (11/23/13)			
3PT Made	4, Georgia Southern (11/9/12)			
FT Made	9, at Ohio (11/17/13)			

Personal: Jordan is the son of Jennifer Duren Coleman and Hugh and Tanya Coleman ... major is physical education ... born September 19, 1992.

2013-14 SEASON HIGHS				
Points	16, twice (M.R. 11/23/13)			
Rebounds	11, at Milwaukee (2/15/14)			
Assists	4, James Madison (11/23/13)			
Steals	2, three times (M.R. 12/29/13)			
Blocks	2, twice (M.R. 1/29/14)			
FG Made	6, James Madison (11/23/13)			
3PT Made	2, twice (M.R. 11/20/13)			
FT Made	9, at Ohio (11/17/13)			



Men's Basketball Game Notes

Contact: AARON LEAVITT Aaron.Leavitt@valpo.edu Office: 219.464.6953 Cell: 219.476.6680 www.valpoathletics.com Valpo Sports Media Relations Athletics-Recreation Center 1009 Union Street Valparaiso IN 46383

#4 LaVonte Dority

Guard * 6'1" * 200 lbs. * Senior Chicago, III. * Foreman [USF]

2013-14: Opened season with nine-point effort in win over Murray State Nov. 8 ... scored driving layup with less than nine seconds to play to secure the victory over the Racers ... nearly perfect from the floor in Nov. 10 win over North Park, going 7-of-8 from the field, including 5-of-6 from beyond the arc for a career-high 21 points ... scored 12 points at Illinois Nov. 13 ... hit six shots from the floor and 6-of-7 from the foul line for team-high 20 points Nov. 17 at Ohio ... scored 17 points on 6-of-10 shooting at Evansville Nov. 20, to go with three rebounds and three assists ... recorded 15 points and also tallied three rebounds and five assists, while setting a new career high with three steals in Nov. 23 win over James Madison ... went perfect



7-of-7 from foul line in 12-point effort in Nov. 26 win over UCF ... set then career high with 31 points in triple-overtime game against Mercer Nov. 29 in 52 minutes of action ... tallied seven made field goals and smashed career best with 14 free throws against the Bears ... also set career bests with five rebounds and six assists versus Mercer ... led Crusaders with 16 points, including three 3-pointers, in Dec. 4 win at Ball State ... matched game high with 21 points on careerbest nine baskets against Saint Louis Dec. 7 ... scored 15 of his points in the second half, including game-tying layup with 3.8 seconds to play before SLU buzzerbeater ... scored all 10 of his points in the second half of come-from-behind win over Loyola Marymount Dec. 14 ... went 7-of-9 from the floor, including 4of-5 from 3-point range, for team-high 18 points in just 17 minutes in victory against Southeastern Dec. 21 ... led Crusaders with 14 points at UCF Dec. 22 ... scored team-best 14 points Dec. 29 at East Tennessee State ... matched career high with six assists while also scoring 14 points for the third straight game in win over UIC Jan. 2 ... led Crusaders with 20 points, including four 3-pointers, and also handed out five assists Jan. 4 at Oakland ... scored 20 points, including a 13of-16 effort from the foul line, in win at Detroit Jan. 15 ... tied career highs for field goals (9) and 3-pointers (5) made, as well as rebounds (5) in 27-point effort in victory over Milwaukee Jan. 18 ... scored 19 of his points in the first half, staking Valpo to a 10-point halftime lead ... named HL co-Player of the Week for his efforts against Detroit and Milwaukee ... made it back-to-back 27-point outputs, leading all players in win at Youngstown State Jan. 23 ... finished 8-of-12 from the floor, including 3-of-4 from downtown, and 8-of-8 from the foul line against the Penguins ... tied for team-high honors with 10 points Jan. 25 at Cleveland State ... led way with 26 points on 9-of-12 shooting in win over Green Bay Jan. 29 ... connected on all six of his free throw attempts as well ... scored 14 points in the first seven-plus minutes to help stake Valpo to early double-figure lead ... set a new career best with 33 points in win at UIC Feb. 1 ... scored 22 points in the first half of the win over the Flames, capped by an NBA-range 3-pointer right before the halftime horn ... shot 10-of-15 from the floor, 5-of-6 from 3-point range and 8-of-10 from the foul line ... set new career best as well for field goals made and matched career highs for 3-pointers made, rebounds (5) and steals (3) ... earned Horizon League Player of the Week honors for his games against Green Bay and UIC ... tallied 13 points, four rebounds and four assists Feb. 7 against Detroit ... scored 11 points and dished out five assists without committing a turnover in Feb. 9 win over Oakland ... led the way with 19 points in Feb. 15 win at Milwaukee ... scored 13 of his points in the second half of the win ... poured in 15 points and matched career best with six assists in Feb. 22 win over Youngstown State.

2012-13: Became eligible to play for the Crusaders in Dec. 15 game at Missouri State ... appeared in each of the final 25 games of the season, making four starts ... named Horizon League Sixth Man of the Year ... earned team's Homer W. Drew Sr. Memorial Award, awarded to the team's most improved player ... averaged 8.6 points per game, third-best on the team ... scored in double figures on nine occasions and led Valpo in scoring three times, all in his first four games as a Crusader ... shot 82.7% from the free throw line on the season ... opened Crusader career with 20 point effort in win at Missouri State Dec. 15 ... connected on three 3-pointers against the Bears and also went 9-of-10 from the foul line ... named Horizon League co-Newcomer of the Week following his impressive debut ... followed with 14 points at Oakland two nights later ... scored 19 points, including a 10-of-12 mark from the free throw line, in victory over Purdue Calumet Dec. 22 ... hit all eight of his free throw attempts in 10-point effort versus Loyola Jan. 2 ... made a mark in his return to Chicago, scoring 18 points on 6-of-11 shooting, including three triples, in win at UIC Jan. 9 ... scored 13 points each in league games at Youngstown State (Jan. 30) and at home against UIC (Feb. 5) ... handed out season-high five assists in win over Milwaukee Feb. 1 ... tallied 12 points in front of national TV audience in BracketBusters victory against Eastern Kentucky Feb. 23 ... named the Male Newcomer of the Year for Valpo Athletics by Valparaiso's Student-Athlete Advisory Committee.

South Florida: Played in nine games, including seven starting assignments, in 2011-2012 before deciding to transfer ... averaged three points per game ... shot 45.5 percent from three-point range ... six-point, three-rebound effort against Florida Southern (Nov. 16) ... scored career-high eight points in 16 minutes against Georgia Southern (Nov. 23) ... appeared in 26 games off the bench for the Bulls as a freshman ... tallied season-high seven points against Liberty (Nov. 23) ... hauled in three rebounds against Texas Tech (Nov. 27) ... handed out four assists against Notre Dame (Feb. 12).

Prep: A product of Edwin G. Foreman High School in Chicago ... averaged 20 points, six assists and 4.8 rebounds ... earned First Team All-City honors, as well

O/ 11 12	=itinoiio (at taipo)
Points	33, at UIC (2/1/14)
Rebounds	5, three times (M.R. 2/1/14)
Assists	6, three times (M.R. 2/22/14)
Steals	3, twice (M.R. 2/1/14)
Blocks	1, four times (M.R. 1/25/14)
FG Made	10, at UIC (2/1/14)
3PT Made	5, three times (M.R. 2/1/14)
FT Made	14, Mercer (11/29/13)

CAREER HIGHS (at Valpo)

as All-Conference and All-State accolades ... helped the Hornets finish 19-7 in the Chicago Public League ...rated by ESPN as one of the top 50 point guards in the country ... played AAU with Illinois Heat and Chicago Elite.

Personal: Lavonte is the son of Lorenzo James and Toya Dority ... major is communication ... born October 28, 1991.

2013-14 SEASON HIGHS				
Points	33, at UIC (2/1/14)			
Rebounds	5, three times (M.R. 2/1/14)			
Assists	6, three times (M.R. 2/22/14)			
Steals	3, twice (M.R. 2/1/14)			
Blocks	1, twice (M.R. 1/25/14)			
FG Made	10, at UIC (2/1/14)			
3PT Made	5, three times (M.R. 2/1/14)			
FT Made	14, Mercer (11/29/13)			





Contact: AARON LEAVITT Aaron.Leavitt@valpo.edu Office: 219.464.6953 Cell: 219.476.6680 www.valpoathletics.com

Valpo Sports Media Relations Athletics-Recreation Center 1009 Union Street Valparaiso IN 46383

#5 Bobby Capobianco

Forward * 6'10" * 235 lbs. * 5th/Senior Loveland, Ohio * Loveland [Indiana]

2013-14: Opened season with nine-point, four-rebound effort in win over Murray State Nov. 8 ... matched career best with a pair of 3-point makes against the Racers ... went 5-of-6 from the floor for 12 points to go with four rebounds Nov. 10 in victory over North Park ... hit a pair of 3-pointers to score six points at Illinois Nov. 13 ... perfect 4-for-4 from the floor for nine points at Evansville Nov. 20 ... set a number of season highs off the bench in the win over UCF Nov. 26 ... scored 14 points on 5-of-6 shooting against the Knights while also tallying



nine rebounds, three blocks and three steals ... the three blocked shots was also a new career best ... picked up first career double-double while playing 38 minutes off the bench in triple-overtime game versus Mercer Nov. 29 ... scored career-high 23 points, 18 of which came after halftime, and pulled down 10 rebounds against the Bears ... set new career highs with eight baskets and seven free throws ... made all three of his field goal attempts in 8-point, 4-assist effort in just 12 minutes against Cincinnati Christian Nov. 30 ... registered 14 points and eight rebounds in Dec. 7 game against Saint Louis ... hit pair of 3-pointers in six-point, five-rebound game versus Southeastern Dec. 21 ... went for seven points and five rebounds next day against UCF ... tallied seven points, including five free throws, and five rebounds in Jan. 2 win over UIC ... knocked down a career-best eight free throws on 10 attempts in 10-point effort at Detroit Jan. 15 ... tallied six points and five rebounds in win over Green Bay Jan. 29 ... narrowly missed a double-double in Feb. 9 win against Oakland, scoring 10 points and grabbing nine rebounds, including six offensive boards ... scored five of his points during 7-2 spurt inside game's final four minutes ... connected on pair of late 3-pointers, including eventual game-winner inside the final minute, in win over Youngstown State Feb. 22.

Summer of 2013: Traveled with Athletes in Action squad on trip to Jamaica.

2012-13: Played in 30 games in his first season as a Crusader, making one start ... averaged 5.9 points and 4.5 rebounds per game ... connected on 55.1% of his field goal attempts ... scored in double figures on six occasions ... posted double-double in his Valpo debut, scoring 10 points and grabbing a season-high 11 rebounds in win over Chicago State Nov. 23 ... became first Crusader to debut with a double-double since 2005 ... scored 10 points apiece in wins over Missouri State (Dec. 15) and IUPUI (Dec. 20) ... nearly tallied a double-double at Oakland Dec. 17, scoring nine points - including a pair of 3-pointers - and pulling down nine rebounds ... tallied eight points and nine rebounds in Horizon League win over Milwaukee Feb. 1 ... approached a triple-double in league win against UIC Feb. 5, finishing the night with 10 points, nine rebounds and nine assists ... nine assists marked by far a season-high ... became first player in NCAA to post that stat line off the bench in nearly five years ... followed up with 13 points in just 13 minutes at Cleveland State Feb. 9 ... named Horizon League co-Newcomer of the Week Feb. 11 following his previous two games ... totaled 16 points on 7-of-8 shooting to go with seven rebounds in regular season finale at Green Bay Mar. 2 ... earned league's Newcomer of the Week honor to cap regular season.

2011-12: Sat out season in accordance with NCAA transfer regulations ... retains two years of eligibility ... spent summer of 2012 traveling with U.S. Eagles men's basketball team on a tour of East Asia, averaging 17 points and nine rebounds per game.

Indiana: Appeared in 57 games over two seasons with the Hoosiers ... made five starts for IU as a freshman ... totaled 96 points and 112 rebounds over his two years ... set a career high as a freshman with eight points against Northwestern ... pulled down 10 rebounds in win over George Mason ... an All-Big Ten Academic Team selection

Prep: A four-year letterwinner with the Tigers ... earned a top-100 ranking in the Class of 2009 from ESPN.com ... finished prep career as Loveland's all-time leading scorer, rebounder and shot blocker ... named league Player of the Year as a senior ... averaged a double-double in each of his final three seasons ... played in the Ohio North/South All-Star game ... also chosen to participate in the NBA Players

CAREER HIGHS (at Valpo) Points 23, Mercer (11/29/13) Rebounds 11, Chicago State (11/23/12) Assists 9, UIC (2/5/13) Steals 3, twice (M.R. 11/26/13) Blocks 3, UCF (11/26/13) FG Made 8, Mercer (11/29/13) 3PT Made 2, five times (M.R. 2/22/14)

8, at Detroit (1/15/14)

FT Made

Association camp ... played AAU for prestigious Indiana Elite program, which was the national runner-up in 2008.

Personal: Bobby is the son of Bob and Barbara Capobianco ... graduated with a bachelor's degree in sports media journalism from Valparaiso ... working towards his master's degree in sports media ... born October 22, 1990.

2013-14 SEASON HIGHS				
Points	23, Mercer (11/29/13)			
Rebounds	10, Mercer (11/29/13)			
Assists	4, Cincinnati Christian (11/30/13)			
Steals	3, UCF (11/26/13)			
Blocks	3, UCF (11/26/13)			
FG Made	8, Mercer (11/29/13)			
3PT Made	2, four times (M.R. 2/22/14)			
FT Made	8, at Detroit (1/15/14)			



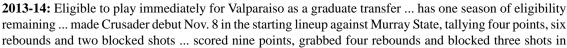
Men's Basketball Game Notes

Contact: AARON LEAVITT Aaron.Leavitt@valpo.edu Office: 219.464.6953 Cell: 219.476.6680 www.valpoathletics.com

Valpo Sports Media Relations Athletics-Recreation Center 1009 Union Street Valparaiso IN 46383

#10 Moussa Gueye

Center * 7'0" * 270 lbs. * 5th/Senior Thies, Senegal * SEED Academy [Alabama/Lake Land (III.) College]





just 15 minutes of action Nov. 10 in win over North Park ... followed with another three-block effort at Illinois Nov. 13, also coming up with a pair of steals ... went for seven points and five rebounds, along with two blocked shots, Nov. 17 at Ohio ... set new Crusader high with four blocked shots and also added six points and four rebounds at Evansville Nov. 20 ... pulled down 11 rebounds in win over James Madison Nov. 23, the first double-figure rebounding effort of his career ... scored eight points in win over UCF Nov. 26 ... posted six points and six rebounds before fouling out Nov. 29 against Mercer ... scored a then career-high 10 points in victory against Cincinnati Christian on Nov. 30 ... blocked three shots in win at Ball State Dec. 4 ... tallied six points, tied season high with four blocked shots and set new career best with 13 rebounds versus Saint Louis Dec. 7 ... registered six points, eight rebounds and two blocks in win Dec. 14 over Loyola Marymount ... six of his eight boards against the Lions came on the offensive end ... led all players with 11 rebounds while also scoring three points and blocking two shots Jan. 4 at Oakland ... totaled seven points and seven rebounds Jan. 10 versus Wright State ... pulled down six rebounds in 15 minutes off the bench Jan. 15 at Detroit ... scored four points and led all players with 12 rebounds, one off his career high, in victory over Milwaukee Jan. 18 ... set new career high with 11-point effort Jan. 23 in win at Youngstown State, also pulling down six rebounds ... hit all five of his free throw attempts against the Penguins, also a career best ... posted four points and five rebounds in Feb. 1 win at UIC ... matched season best with four blocked shots and also paced Crusaders with six rebounds Feb. 7 versus Detroit ... tied Crusader singlegame record and set new career high with seven blocked shots Feb. 9 in win over Oakland ... also matched his season best with four made field goals against the Grizzlies, scoring nine points ... blocked four shots and grabbed five rebounds in just 12 minutes of play in Feb. 15 win at Milwaukee ... went for five points, five rebounds and five blocked shots Feb. 20 at Green Bay ... five rejections against the Phoenix included a block early in the second half which broke Valpo's team single-season record for blocks.

Alabama: Started 27 of 36 games in his junior season of eligibliity for the Crimson Tide in 2012-13 ... helped Alabama to 23 wins and a spot in the NIT quarterfinals ... averaged 3.9 rebounds and 1.4 blocks per game ... posted 1.9 blocks per game within SEC play, ranking third in the league ... blocked a season-best five shots against Kentucky ... pulled down career-high nine rebounds apiece against Lamar and Oakland ... appeared in 12 games, starting three times, in 2011-12 as a redshirt sophomore after recovering from an offseason injury ... blocked a career-best six shots in his first career start against Tennessee.

Lake Land [Ill.] College: Missed entire 2010-11 season due to injury ... rated as a four-star recruit by Rivals.com and a consensus pick as one of the top junior college centers in the nation ... named conference Freshman of the Year in his first season in 2009-10, averaging 10.3 points, 8.7 rebounds and 3.5 blocks per game.

Personal: Moussa is the son of the late Alioune Gueye and Lissoune Ly Sall ... working towards his master's degree in sports administration.

2013	-14 SEASON HIGHS
Points	11, at Youngstown St. (1/23/14)
Rebounds	13, Saint Louis (12/7/13)
Assists	2, twice (M.R. 12/7/13)
Steals	2, four times (M.R. 12/21/13)
Blocks	7, Oakland (2/9/14)
FG Made	4, twice (M.R. 2/9/14)
3PT Made	

5, at Youngstown St. (1/23/14)

FT Made






Contact: AARON LEAVITT Aaron.Leavitt@valpo.edu Office: 219.464.6953 Cell: 219.476.6680 www.valpoathletics.com Valpo Sports Media Relations Athletics-Recreation Center 1009 Union Street Valparaiso IN 46383

#11 Clay Yeo

Guard/Forward * 6'4" * 180 lbs. * Freshman Bourbon, Ind. * Triton

2013-14: Debuted for the Crusaders Nov. 8 against Murray State, helping Valpo to win with five points, three rebounds and team-high three assists ... poured in 15 points on 6-of-8 shooting in Nov. 10 win over North Park ... also led Crusaders against the Vikings with five assists while committing just one turnover ... scored three points and grabbed four rebounds Nov. 13 at Illinois ... helped key second-half run to give Crusaders a late lead Nov. 17 at Ohio ... ended night with seven points ... went 4-of-5 from the field, including three 3-



pointers, for 11 points in team-high 30 minutes Nov. 30 in win over Cincinnati Christian ... also dished out five assists without committing a turnover in the win over the Eagles ... tallied nine points and six rebounds in Dec. 4 win at Ball State ... earned first career start in Dec. 14 win over Loyola Marymount ... returned to action Jan. 10 against Wright State after missing previous three games ... after not scoring since Dec. 21, scored five straight points early on in the second half to give Valpo the lead for good in Jan. 15 win at Detroit ... scored eight points in 16 minutes off the bench at Cleveland State Jan. 25 ... after playing just three minutes in the previous three games, played 25 key minutes off the bench in Feb. 9 win over Oakland ... limited NCAA career 3-point leader Travis Bader to just 1-of-8 3-point shooting while in the game ... hit a career-high four 3-pointers, including game-winning triple with 7.4 seconds to play to break the tie ... named Horizon League Freshman of the Week for his effort against the Grizzlies.

Prep: A four-year letterwinner for the Trojans ... helped Triton to a berth in the Indiana 1A state championship game as a senior, tallying 26 points and six rebounds in the title game ... named an Indiana All-Star as a senior after earning a spot on the state's Junior All-Star team the previous year ... Third Team All-State honoree by the Associated Press as a senior ... also helped Triton to state title game as a sophomore ... a four-time All-Conference honoree ... ended his career as Triton's all-time leading scorer ... also earned letters in golf, tennis, track and field and volleyball ... earned a sectional championship in the high jump ... played AAU basketball for MBA Select.

Personal: Clay is the son of Russ and Jenifer Yeo ... major is sports management ... born October 9, 1994.

2013-14 SEASON HIGHS

Points 15, North Park (11/10/13) Rebounds 6, at Ball St. (12/4/13) Assists 5, twice (M.R. 11/30/13) Steals 2, vs. Southeastern (12/21/13) **Blocks** 2, Oakland (2/9/14) FG Made 6, North Park (11/10/13) **3PT Made** 4, Oakland (2/9/14) FT Made 3, Murray St. (11/8/13)



Men's Basketball Game Notes


Contact: AARON LEAVITT Aaron.Leavitt@valpo.edu

Office: 219.464.6953 Cell: 219.476.6680 www.valpoathletics.com Valpo Sports Media Relations Athletics-Recreation Center 1009 Union Street Valparaiso IN 46383

#14 Vashil Fernandez

Forward * 6'10" * 245 lbs. * Junior Kingston, Jamaica * Princeton Day [Md.] Academy

2013-14: Set new career high with 14 points and also grabbed seven rebounds off the bench in season-opening win over Murray State Nov. 8 ... went 5-of-7 from the floor, including a pair of dunks ... pulled down eight rebounds and matched career high with four blocked shots Nov. 10 in win over North Park ... secured five rebounds Nov. 13 at Illinois ... made four free throws and also grabbed five rebounds in 13 minutes at Ohio Nov. 17 ... picked up first career double-double in Nov. 30 win over Cincinnati Christian ... scored 11 points, including a career-best five free throws, and recorded a career-



high 12 rebounds in the winning effort ... came up with a pair of huge baskets in second half of come-from-behind win over Loyola Marymount Dec. 14 ... had a dunk to give Valpo a three-point lead with eight minutes to play, and a second-chance hook shot to make it a five-point lead with six minutes to go ... tallied seven points, including three dunks, seven rebounds and three blocked shots in Dec. 21 win over Southeastern ... finished with second career double-double Dec. 29 at East Tennessee State, posting 10 points and a career-best 14 rebounds ... played entire second half against the Bucs, scoring 10 points and grabbing nine rebounds in the final 20 minutes alone ... made first career start Jan. 2 in win over UIC, posting four points, three rebounds and two blocked shots ... pulled down five rebounds and blocked three shots at Oakland Jan. 4 ... tallied six points, seven rebounds and a career-best five blocked shots Jan. 10 against Wright State ... posted eight points and five rebounds in Jan. 15 win at Detroit ... registered seven points, six rebounds and a pair of blocks Jan. 18 in victory over Milwaukee ... went for five points, six rebounds and four blocks Jan. 29 in win over Green Bay ... matched program record for blocks in a single game, rejecting seven shots Feb. 1 at UIC ... blocked four shots in the first half and followed with three second-half rejections ... also paced Crusaders against the Flames with seven rebounds ... scored seven points and grabbed team-high eight rebounds in win over Youngstown State Feb. 22.

Summer of 2013: Traveled with an Athletes in Action team to New Zealand in August ... played for Jamaica in its first-ever appearance at the FIBA Americas Championship in September ... appeared in four games for Jamaica ... picked up a blocked shot in win over Argentina, the world's third-ranked team ... grabbed two rebounds against eventual champions Mexico.

2012-13: Made 27 appearances off the bench in his first year playing for the Crusaders ... scored 30 points and grabbed 38 rebounds on the season ... averaged one blocked shot per 11 minutes of playing time ... opened Crusader career with five points, including a pair of dunks, and three rebounds in win over Georgia Southern Nov. 9 ... blocked season-high four shots in front of a national TV audience against Northern Illinois Nov. 13 ... blocked two shots in win at Kent State Nov. 18 ... grabbed five rebounds at Saint Louis Dec. 2 ... set season high with six rebounds in victory over Purdue Calumet Dec. 22, a mark he would match in just 10 minutes in BracketBusters win over Eastern Kentucky Feb. 23 ... combined to go 5-of-7 from the floor, including three dunks, in wins over Milwaukee Jan. 12 and Feb. 1 ... blocked two shots apiece in back-to-back league games against Milwaukee and UIC in early February ... named to the NABC Honors Court ... member of Horizon League Academic Honor Roll.

Summer of 2012: Made his senior international debut for Jamaica at the 2012 FIBA Men's Central American and Caribbean Basketball Championship (Centrobasket) ... debuted in win over U.S. Virgin Islands, grabbing a rebound in two minutes of action ... played three minutes and pulled down a board in bronze medal win against Panama, Jamaica's top-ever finish at the tournament.

2011-12: Sat out his first season at Valparaiso.

Prep: Concluded high school career at Princeton Day Academy in Maryland ... came on strong later in the season, posting a double-double over the second half of the year while also registering nearly five blocks per game ... helped Princeton Day to National Christian Schools Athletics Association (NCSAA) regional title ... previously played at Calabar H.S. in Jamaica ... averaged nearly a triple-double in

CAREER HIGHS Points 14, Murray St. (11/8/13) 14, at East Tennessee St. (12/29/13) Rebounds 1, ten times (M.R. 2/1/14) Assists 2, Youngstown St. (2/22/14) **Steals Blocks** 7, at UIC (2/1/14) FG Made 5, twice (M.R. 12/29/13) **3PT Made** FT Made 5, Cincinnati Christian (11/30/13) points, rebounds and blocked shots ... led conference during 2009-2010 season in both rebounds and blocked shots ... one of the founding players of the Jamaica Basketball Academy ... academically, ranked first in class in both 2008-2009 and 2009-2010.

Personal: Vashil is the son of Sophia Green ... major is international business ... born January 16, 1992.

20	13-14 SEASON HIGHS
Points	14, Murray St. (11/8/13)
Rebounds	14, at East Tennessee St. (12/29/13)
Assists	1, six times (M.R. 2/1/14)
Steals	2, Youngstown St. (2/22/14)
Blocks	7, at UIC (2/1/14)
FG Made	5, twice (M.R. 12/29/13)
3PT Made	
FT Made	5. Cincinnati Christian (11/30/13)






Contact: AARON LEAVITT Aaron.Leavitt@valpo.edu Office: 219.464.6953 Cell: 219.476.6680 www.valpoathletics.com

Valpo Sports Media Relations Athletics-Recreation Center 1009 Union Street Valparaiso IN 46383

#15 Lexus Williams

Guard * 5'11" * 155 lbs. * Freshman Chicago, III. * Marist

2013-14: Debuted for the Crusaders, playing 21 minutes off the bench in win over Murray State Nov. 8 ... finished season opener with eight points ... scored six points, led Crusaders with four steals and dished out four assists without a turnover in Nov. 10 win over North Park ... scored five points and grabbed four rebounds Nov. 13 at Illinois ... also did not commit a turnover in 26 minutes of action ... scored eight points in 29 minutes off the bench Nov. 20 at Evansville, also adding four assists ... earned first career start against



James Madison on Nov. 23, responding with 12 points (5-7 FG, 2-3 3PT) and four steals ... scored nine points in first 6:07 en route to a 10-point, four-assist effort in victory over UCF Nov. 26 ... set new career high in scoring in the first half alone Nov. 29 against Mercer, eventually playing 51 minutes in the triple-overtime game and scoring 15 points ... made it four straight games in double figures in win over Cincinnati Christian Nov. 30, scoring 11 points, grabbing career-best eight rebounds and also tallying four assists and three steals ... posted nine points and four rebounds in win at Ball State Dec. 4 ... handed out five assists at East Tennessee State Dec. 29 ... scored 11 points and dished out three assists without a turnover in HL-opening win over UIC Jan. 2 ... scored eight of his points in first two minutes of second half against the Flames to help Crusaders overcome eight-point halftime deficit ... scored 11 points, all in the first half, Jan. 4 at Oakland ... tallied three steals Jan. 10 versus Wright State ... led the Crusaders with a season-best 22 points at Detroit Jan. 15 ... went 5-of-7 from the field, including a pair of 3-pointers, and 10-of-12 from the foul line ... scored 11 of his points in the final three minutes to help secure the victory ... scored 12 points, 10 of which came in the second half, and grabbed four rebounds Jan. 18 in win over Milwaukee ... named HL Freshman of the Week for a second time for his efforts against Detroit and Milwaukee ... dished out career-best eight assists while committing just one turnover in Jan. 29 win over Green Bay ... tallied nine points and four rebounds in Feb. 1 win at UIC ... scored nine points, including a perfect 6-of-6 effort from the foul line, Feb. 15 in win at Milwaukee.

Prep: A four-year letterwinner for the Redhawks ... earned All-Conference honors as a senior ... led Marist to regional final during his final season after helping program capture the regional championship as a junior ... set program record for assists as a senior ... named SouthtownStar Boys Basketball Player of the Week in November of 2012 after averaging better than 26 points per game in leading Marist to the District 218 tournament title ... played AAU basketball for the D-Rose All-Stars for two years after previously playing with Ferrari.

Personal: Lexus is the son of Reggie and Annetta Williams ... major is accounting ... born May 23, 1995.

2013-14 SEASON HIGHS

22, at Detroit (1/15/14) **Points** Rebounds 8, Cincinnati Christian (11/30/13) Assists 8, Green Bay (1/29/14) **Steals** 4, twice (M.R. 11/23/13) **Blocks** 1, three times (M.R. 2/1/14) FG Made 6, Mercer (11/29/13) **3PT Made** 3, twice (M.R. 1/4/14) FT Made 10, at Detroit (1/15/14)





Contact: AARON LEAVITT Aaron.Leavitt@valpo.edu Office: 219.464.6953 Cell: 219.476.6680 www.valpoathletics.com

Valpo Sports Media Relations Athletics-Recreation Center 1009 Union Street Valparaiso IN 46383

#23 Jubril Adekoya

Forward * 6'7" * 225 lbs. * Freshman Tinley Park, III. * Andrew

2013-14: Debuted Nov. 8 against Murray State, playing two minutes off the bench ... nailed all four of his field goal attempts in 11-point effort in win over North Park Nov. 10 ... scored a basket late in game Nov. 13 at Illinois ... played 14 of the final 15 minutes at Evansville Nov. 20, registering four points, three rebounds and six assists without committing a turnover ... Crusaders outscored the Aces by 16 points when Adekoya was in the game ... earned first career start Nov. 23 against James Madison, scoring eight points and pulling down



four rebounds ... tallied eight points and three rebounds in victory over UCF on Nov. 26 ... scored six points Nov. 29 versus Mercer ... tallied seven points and a career-best eight rebounds Nov. 30 in win over Cincinnati Christian ... scored 12 points on 5-of-6 shooting at Ball State Dec. 4 ... also grabbed eight rebounds in the win over the Cardinals ... registered seven points and three rebounds against Saint Louis Dec. 7 ... scored seven points and tallied two steals in Dec. 14 win over Loyola Marymount ... went 4-of-5 from the field, including a 3-pointer, for 11 points Dec. 22 at UCF ... registered four points and six rebounds at East Tennessee State Dec. 29 ... tallied eight points and four rebounds in Horizon League opening win Jan. 2 over UIC ... recorded four steals, all in the first half, Jan. 4 at Oakland ... pulled down five rebounds against Wright State Jan. 10 ... re-inserted into starting lineup Jan. 15 at Detroit and responded with 11 points (4-of-5 FG) and a season-best nine rebounds ... grabbed five rebounds Jan. 18 in win over Milwaukee ... set new career best with 13 points in Jan. 23 win at Youngstown State, going 4-of-7 from the floor and 5-of-7 from the foul line ... led Crusaders with seven rebounds at Cleveland State Jan. 25 ... hit all five of his shots from inside the arc, tallying 12 points and five rebounds in Jan. 29 win over Green Bay ... scored eight points in Feb. 15 win at Milwaukee ... tied for team-high honors with 11 points on 4-of-6 shooting Feb. 20 at Green Bay.

Prep: A four-year letterwinner for the Thunderbolts ... a Third Team All-State honoree as a senior ... two-time All-Area and three-time All-Conference honoree ... finished career as school's all-time leading scorer and rebounder ... also set program records for single-game and single-season rebound totals, as well as mark for most free throws in a game and most field goals in a career ... three-time First Team All-Tournament honoree at Kankakee Holiday Tournament, earning MVP honors in 2012 ... also earned two letters in track and field, setting freshman and sophomore distance records in the discus and shot put ... played AAU basketball for Meanstreets Basketball, along with teammate Nick Davidson ... Meanstreets won a number of tournaments, including adidas Invitational and Nike Best of the Midwest Tournament.

Personal: Jubril is the son of Ade and Sade Adekoya ... major is sports management with a business minor ... born December 30, 1994.

2013	-14 SEASON HIGHS
Points	13, at Youngstown St. (1/23/14)
Rebounds	9, at Detroit (1/15/14)
Assists	6, at Evansville (11/20/13)
Steals	4, at Oakland (1/4/14)
Blocks	1, twice (M.R. 1/25/14)
FG Made	5, twice (M.R. 1/29/14)
3PT Made	1, four times (M.R. 2/20/14)
FT Made	5. twice (M.R. 1/23/14)



Men's Basketball Game Notes

Contact: AARON LEAVITT Aaron.Leavitt@valpo.edu Office: 219.464.6953 Cell: 219.476.6680 www.valpoathletics.com Valpo Sports Media Relations Athletics-Recreation Center 1009 Union Street Valparaiso IN 46383

#25 Alec Peters

Forward * 6'8" * 225 lbs. * Freshman Washington, III. * Washington

2013-14: Debuted Nov. 8 against Murray State with 12 points and eight rebounds ... 12 points was most by a Crusader freshman in their debut since 2008 ... was also first Crusader to start season opener as a freshman since 2008 ... scored nine points and also recorded four rebounds and three assists in win over North Park Nov. 10 ... named Horizon League Freshman of the Week for the season's opening weekend ... scored seven points and grabbed three rebounds while not committing a turnover in 30 minutes of play at Illinois Nov. 13



... posted first career double-double with 16 points and game-high 13 rebounds at Ohio Nov. 17 ... also came up with three steals against the Bobcats ... smashed career high with 30 points Nov. 20 at Evansville, going 10-of-15 from the floor, including 7-of-11 from 3-point range ... first Crusader to connect on at least seven triples since Ryan Broekhoff at Milwaukee on Jan. 12, 2013 ... 30 points was most by a Crusader freshman since Raitis Grafs scored 30 against Belmont on Jan. 10, 2000, and most by any Horizon League freshman since Ray McCallum scored 31 at Eastern Michigan on Dec. 11, 2010 ... posted 15 points in Crusaders' win over James Madison Nov. 23 ... named HL Freshman of the Week for second time following Evansville/JMU games ... led way for Valpo with 16 points, including four 3-pointers, in Nov. 26 victory over UCF ... scored 13 of his 22 points Nov. 29 against Mercer in the three overtime periods ... ended the night 8-of-17 from the floor, coming up one rebound shy of a double-double with nine boards and also adding a career-high five assists ... hit all five of his field goal attempts, including a pair of 3-pointers, for 13 points in just 16 minutes Nov. 30 against Cincinnati Christian ... posted eight points and six rebounds Dec. 7 versus Saint Louis ... scored 30 points for the second time this season in Dec. 14 win over Loyola Marymount ... went 9of-16 from the field, including 4-of-7 from 3-point range, and 8-of-9 from the foul line to finish with 30 points ... also tied for game-high honors with eight rebounds ... became just the fifth Crusader in the last 18 years to have multiple 30-point games in a career, and the first to do so as a freshman ... honored as College Sports Madness HL Player of the Week, as well as HL Freshman of the Week from the league office for the third time ... scored 16 points in just 16 minutes in win over Southeastern Dec. 21, going 6-of-9 from the floor, including 4-of-5 from 3-point range ... narrowly missed double-double Dec. 29 at East Tennessee State, finishing with 13 points and nine rebounds ... scored nine points and grabbed four rebounds in his Horizon League debut Jan. 2 in win over UIC ... hit all six of his shots from inside the 3-point line for 12 points Jan. 4 at Oakland ... tallied nine points and six rebounds Jan. 10 against Wright State ... grabbed six rebounds in win over Milwaukee Jan. 18 ... scored nine points and grabbed seven rebounds in Jan. 23 win at Youngstown State ... tied for team-high honors with 10 points Jan. 25 at Cleveland State ... totaled eight points and seven rebounds in win over Green Bay Jan. 29 ... went 7-of-12 from the field to lead the Crusaders with 16 points against Detroit Feb. 7 ... paced Crusaders with 13 points Feb. 9 in win over Oakland ... chipped in eight points and four rebounds in win at Milwaukee Feb. 15 ... went 5-of-7 from the floor and tied for team-high honors with 11 points and five rebounds Feb. 20 at Green Bay ... led the way in win over Youngstown State Feb. 22, scoring 22 points on 8-of-15 shooting, including five 3-pointers ... scored 14 of his points against the Penguins in the second half ... also grabbed six rebounds.

Prep: A four-year letterwinner for the Panthers ... finished fifth in Illinois Mr. Basketball voting as a senior ... led Washington to 28 wins and a spot in the regional finals in his final season ... a First Team All-State selection in each of his final two seasons ... also twice earned First Team All-Conference honors ... team led squad to title at State Farm Tournament of Champions as a senior, earning tournament MVP honors ... played AAU basketball for Peoria Irish ... also earned two letters in football.

Personal: Alec is the son of Jeff and Carrie Peters ... major is sports management ... born April 13, 1995.

2013	3-14 SEASON HIGHS
Points	30, twice (M.R. 12/14/13)
Rebounds	13, at Ohio (11/17/13)
Assists	5, Mercer (11/29/13)
Steals	3, twice (M.R. 2/22/14)
Blocks	1, five times (M.R. 2/15/14)
FG Made	10, at Evansville (11/20/13)
3PT Made	7, at Evansville (11/20/13)
FT Made	8, Loyola Marymount (12/14/13)



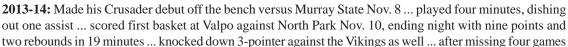


Contact: AARON LEAVITT Aaron.Leavitt@valpo.edu **Office:** 219.464.6953 **Cell:** 219.476.6680 www.valpoathletics.com

Valpo Sports Media Relations Athletics-Recreation Center 1009 Union Street Valparaiso IN 46383

#32 David Chadwick

Forward * 6'9" * 220 lbs. * Senior/Junior Charlotte, N.C. * Hargrave Military Academy [Rice]





due to injury, returned to floor Nov. 30 against Cincinnati Christian ... led Crusaders in scoring against the Eagles, scoring 14 points on 6-of-9 shooting ... scored seven points off the bench and added five rebounds in 13 minutes in win over Southeastern Dec. 21 ... knocked down a 3-pointer the next day against UCF ... started second half at East Tennessee State Dec. 29, playing eight minutes and registering two points, three rebounds, an assist and a steal.

Summer of 2013: Traveled with Athletes in Action squad on tour of Lithuania.

2012-13: Sat out season due to NCAA transfer regulations ... retained two seasons of eligibility.

Rice: Appeared in 52 games over his two years with the Owls.

Prep: Spent post-graduate season playing at Hargrave Military Academy (Chatham, Va.) prior to arriving at Rice ... started for a Wildcats squad which reached the #1 ranking nationally, finished their season 24-1 and was semifinalists at the National Prep Championships ... played his high school basketball at Charlotte Latin School ... earned a spot on the North Carolina Independent School Athletic Association All-State Team as a senior ... also earned First Team All-County honors ... averaged 19 points, 12 rebounds and four blocks per game in his final season with the Hawks ... shot 53 percent from the floor.

Personal: David is the son of David and Marilynn Chadwick ... married his wife, Jessie, in June of 2013 ... major is business management ... born October 29, 1989.

2013-14 SEASON HIGHS

Points 14, Cincinnati Christian (11/30/13) Rebounds 5, vs. Southeastern (12/21/13) Assists 2, Cincinnati Christian (11/30/13) Steals 1, twice (M.R. 12/29/13) **Blocks** 1, twice (M.R. 12/21/13) FG Made 6, Cincinnati Christian (11/30/13) **3PT Made** 1, four times (M.R. 12/22/13) FT Made 1, Cincinnati Christian (11/30/13)



Men's Basketball Game Notes

Contact: AARON LEAVITT Aaron.Leavitt@valpo.edu **Office:** 219.464.6953 **Cell:** 219.476.6680 www.valpoathletics.com

Valpo Sports Media Relations Athletics-Recreation Center 1009 Union Street Valparaiso IN 46383

#22 Nick Davidson

Guard * 6'3" * 200 lbs. * Freshman Merrillville, Ind. * Andrean

2013-14: Made his Valpo debut in Nov. 10 win over North Park ... played 15 minutes off the bench in the win over the Vikings, scoring five points and also recording three rebounds and two assists ... first career basket cracked the century mark for the Crusaders in the win ... played final six minutes in win over James Madison Nov. 23 ... saw 16 minutes of action Nov. 30 against Cincinnati Christian in win, recording seven points and five assists ... hit first career 3-pointer and was a perfect 4-of-4 from the foul line ... converted 3-point play late



in win over Ball State Dec. 4 ... registered two rebounds, two assists and two steals in victory over Southeastern Dec. 21 ... knocked down a 3-pointer the next day against UCF ... hit a pair of shots from the field for four points Jan. 25 at Cleveland State.


Prep: A four-year letterwinner for the 59ers ... named Player of the Year by both the NWI Times and the Post-Tribune as a senior ... helped squad capture regional title in 2013 ... First Team All-Area in each of his final two seasons ... named an Indiana Junior All-Star following his junior season ... a four-time First Team All-Conference honoree ... helped Andrean earn sectional championships in each of his four seasons ... played AAU basketball for Meanstreets Basketball, along with teammate Jubril Adekoya ... Meanstreets won a number of tournaments, including adidas Invitational and Nike Best of the Midwest Tournament.

Personal: Nick is the son of Greg Davidson and Kathy Korwek ... major is nursing ... born June 22, 1994.

E. Victor Nickerson

Guard/Forward * 6'7" * 195 lbs. * Junior Atlanta, Ga. * Norcross [Charlotte]

Must sit out the 2013-14 season due to NCAA transfer regulations ... will have two seasons of eligiblity remaining.



Charlotte: Appeared in 30 games for the 49ers as a sophomore in 2012-13 ... made 15 starts ... averaged 5.8 points and 2.6 rebounds per game ... scored a career-high 18 points and grabbed a career-best nine rebounds at St. Bonaventure, one of five double-figure scoring efforts on the season ... played in 30 games as a freshman in 2011-12, averaging nearly 17 minutes per game.

Prep: A four-year letterwinner for the Blue Devils ... led Norcross to Georgia 5A state title as a senior ... an Honorable Mention All-State selection, as well as First Team All-Metro and First Team All-County honors ... led team with 15 points in state title game victory ... also helped squad to state championship as a freshman in 2008, as well as quarterfinal appearances as a sophomore and as a junior ... appeared in ESPN's Top 100 ranking of players in his class; was ranked as 17th-best small forward in the nation.

Personal: E. Victor is the son of Stephanie Nickerson ... major is digital media ... born October 27, 1992.



Men's Basketball Game Notes

Contact: AARON LEAVITT Aaron.Leavitt@valpo.edu

Office: 219.464.6953 **Cell:** 219.476.6680 www.valpoathletics.com

Valpo Sports Media Relations Athletics-Recreation Center 1009 Union Street Valparaiso IN 46383

Exhibition Game #1 Saturday, Oct. 26, 2013 Valparaiso 69, Hillsdale 60

Hillsdale 60													
		Total	3-Ptr			ounds							
## Player		FG-FGA	FG-FGA	FT-FTA	Off I	Def To	t PF	TP	Α	TO	Blk	StI	Min
24 Kyle Cooper	f	8-19	3-7	3-4	5	8 1	3 3	22	0	2	1	2	27
40 Tim Dezelski	f	5-20	2-7	4-5	2	7 !	9 4	16	3	0	0	1	30
04 Derek Schell	q	1-2	0-0	0-0	2	0 :	2 3	2	2	1	0	0	15
12 Anthony Manno	9	1-6	0-5	0-0	0	3 :	3 2	2	5	1	0	0	33
32 Brandon Pritzl	9	1-8	0-3	1-2	1	3 .	4 2	3	2	3	0	- 1	31
10 Tony Nelson	,	1-6	1-2	0-0	2	0	2 2	3	0	0	0	1	14
15 Rhett Smith		2-2	0-0	0-0	0		1 1	4	ō	1	1	1	5
21 Lucas Grose		0-0	0-0	0-0	1		1 2	0	1	0	0	0	7
23 Stedman Lowry		0-0	0-0	0-0	0	0 1	0 0	0	0	0	0	ō	1
25 Michael Furlong		0-0	0-0	0-0	0	0 1	0 0	0	0	0	0	0	1
31 Ian Sheldon		0-0	0-0	0-0	0	0	o o	ō	0	0	0	ō	1
33 Brandon Crane		0-0	0-0	0-0	0	0 1		0	0	0	0	0	1
34 Garrett Jones		2-2	0-0	4-5	0	1 1	1 1	8	0	1	0	0	22
42 Fric Chilcote		0-0	0-0	0-0	0		0 0	0	0	0	0	0	1
45 Nick Archer		0-0	0-0	0-0	0	0		0	0	0	0	0	1
50 Jason Pretzer		0-4	0-1	0-0	1		2 2	0	1	1	0	0	10
Team		0.4	0.1		5		7 ~	-	-			-	10
Totals		21-69	6-25	12-16	19	26 4		60	14	10	2	6	200
FG % 1st Half: 13-33 39.4% 3FG % 1st Half: 3-14 21.4%			-36 22.2 -11 27.3		ne: 2		80.4%						Deadbal
Valparaiso 69		Total	3-Ptr			ounds							
## Player		FG-FGA	FG-FGA	FT-FTA	Off I			TP	Α		Blk	Stl	Min
os CAPOBIANCO, Bobby	f	0-3	0-2	0-0	0		D 2	0	0	2	0	0	8
25 PETERS, Alec	f	5-10	3-4	4-6	1	5 (17	2	0	2	0	24
10 GUEYE, Moussa	c	1-4	0-0	2-4	2		4 2	4	0	2	1	0	18
02 COLEMAN, Jordan	g	2-5	0-2	8-10	1		5 0	12	2	1	1	2	27
04 DORITY, LaVonte	g	5-10	1-4	4-5			3 1	15					
11 YEO, Clay		2-6			0	3 :			1	1	ō	1	29
14 FERNANDEZ, Vashil			0-2	2-2	0	1	1 2	6	3	1	0	2	22
		3-6	0-0	1-2	0	1 2	1 2	6	3	1	0	2	22
15 WILLIAMS, Lexus		3-6 2-6	0-0 1-4	1-2 0-0	0 3 0	1 2 4	1 2 3 4 0	6 7 5	0 2	1 1 2	6	0	22 22 19
15 WILLIAMS, Lexus 22 DAVIDSON, Nick		3-6 2-6 0-0	0-0 1-4 0-0	1-2 0-0 0-0	0 3 0 0	1 2 4 4	1 2 5 3 4 0	6 7 5 0	3 0 2 0	1 1 2 0	0 6 0	0 0	22 22 19 4
15 WILLIAMS, Lexus 22 DAVIDSON, Nick 23 ADEKOYA, Jubril		3-6 2-6 0-0 1-2	0-0 1-4 0-0 0-0	1-2 0-0 0-0 0-0	0 3 0 0	1 2 4 0 8	1 2 5 3 4 0 0 0 8 3	6 7 5 0 2	3 0 2 0	1 1 2 0	0 6 0 0	0 0	22 22 19 4 17
15 WILLIAMS, Lexus 22 DAVIDSON, Nick 23 ADEKOYA, Jubril 32 CHADWICK, David		3-6 2-6 0-0	0-0 1-4 0-0	1-2 0-0 0-0	0 3 0 0 0	1 2 4 0 8 2	1 2 5 3 4 0 0 0 8 3 3 2	6 7 5 0	3 0 2 0	1 1 2 0	0 6 0	0 0	22 22 19 4
15 WILLIAMS, Lexus 22 DAVIDSON, Nick 23 ADEKOYA, Jubril 32 CHADWICK, David Team		3-6 2-6 0-0 1-2 0-0	0-0 1-4 0-0 0-0 0-0	1-2 0-0 0-0 0-0 1-2	0 3 0 0 0 1 2	1 2 4 0 8 2 1	1 2 5 3 4 0 0 0 8 3 3 2	6 7 5 0 2	3 0 2 0 0 2	1 1 2 0 0	0 6 0 0 1	0 0 0	22 22 19 4 17 10
15 WILLIAMS, Lexus 22 DAVIDSON, Nick 23 ADEKOYA, Jubril 32 CHADWICK, David Team Totals FG % 1st Half: 7-24 29.2%	2no	3-6 2-6 0-0 1-2 0-0 21-52	0-0 1-4 0-0 0-0 0-0 5-18	1-2 0-0 0-0 0-0 1-2 22-31 0% Gan	0 3 0 0 0 1 2 10	1 2 4 0 8 2 1 32 4	1 2 5 3 4 0 0 0 8 3 3 2 3 2 19 40.4% 27.8%	6 7 5 0 2	3 0 2 0	1 1 2 0	0 6 0 0	0 0 0	22 22 19 4 17 10
15 WILLIAMS, Lexus 22 DAVIDSON, Nick 22 DAVIDSON, Nick 23 ADEKOYA, Jubril 27 CHADWICK, David Team 70tals	2nd 2nd y Dar Valpa	3-6 2-6 0-0 1-2 0-0 21-52 d half: 14 d half: 3 d half: 9- w, Mike O raiso-Non	0-0 1-4 0-0 0-0 0-0 5-18 1-28 50.6 1-9 33.3 12 75.6 'Neill e.	1-2 0-0 0-0 0-0 1-2 22-31 0% Gan	0 3 0 0 0 1 2 10	1 2 4 0 8 2 1 32 4 1-52 4	1 2 5 3 4 0 0 0 8 3 2 2 3 2 19 40.4% 27.8% 71.0%	6 7 5 0 2 1	3 0 2 0 0 0 2	1 1 2 0 0 0	0 6 0 0 1 0 0 11	2 0 0 0 0 0 0 0 R	22 22 19 4 17 10 200 Deadbal
WILLIAMS, Lexus 22 DAVIDSON, Nick 22 DAVIDSON, Nick 23 ADEKOYA, Jubril 24 CHADWICK, David Team Totals 76 % ist Haif: 2-9 22.% 76 % ist Haif: 2-9 22.% 76 % ist Haif: 13-19 68.4% Michigae 76 % 76 % ist Haif: 13-19 68.4% Michigae 76 %	2nd 2nd 2nd 2nd 2nd 2nd 2nd 2nd 2nd 2nd	3-6 2-6 0-0 1-2 0-0 21-52 I half: 14 I half: 3 I half: 9- w, Mike O raiso-Non	0-0 1-4 0-0 0-0 0-0 5-18 1-28 50.6 1-9 33.3 1-12 75.6 'Neill e.	1-2 0-0 0-0 0-0 1-2 22-31 0% Gan	0 3 0 0 0 1 2 10 ne: 2	1 2 4 0 1 8 2 1 32 4 1-52 4 5-18 2-31	1 2 5 3 4 0 0 0 8 3 2 3 2 19 10.4% 27.8% 71.0%	6 7 5 0 2 1 69	3 0 2 0 0 0 2	1 1 2 0 0 0 0	0 6 0 0 0 1 0 0 11 11	2 0 0 0 0 0 0 0 0 0 0 0 0 0 0 0 0 0 0 0	22 22 19 4 17 10 200 200 Deadbal sebound 4
15 WILLIAMS, Lexus 22 DAVIDSON, Nick 23 ADEKOYA, Jubril 24 CHADWICK, David Team Totals FG % 1st Half: 7-24 29.2% 376 % 1st Half: 2-9 22.2% FT % 1st Half: 13-19 68.4% Officials: William Jacobson, Bobl Technical fouls: Hillidale-None. Witendance: 2342 krhibition Game Score by periods	2nd 2nd y Dar Valpa 1st 34	3-6 2-6 0-0 1-2 0-0 21-52 d half: 14 d half: 3 d half: 9- w, Mike O raiso-Non	0-0 1-4 0-0 0-0 0-0 0-0 5-18 1-28 50.0 1-9 33.3 1-12 75.0 ('Neill e.	1-2 0-0 0-0 0-0 1-2 22-31 0% Gan	0 3 0 0 0 1 2 10 ne: 2	1 2 4 6 6 6 6 6 6 6 6 6 6 6 6 6 6 6 6 6 6	1 2 5 3 4 0 0 0 8 3 3 2 19 40.4% 27.8% 71.0%	69 00 07 1 69	3 0 2 0 0 0 2 12	1 1 2 0 0 0 0	0 6 0 0 0 1 1 0 0 1 1 1 1 1 1 1 1 1 1 1	2 0 0 0 0 0 0 0 0 0 0 0 0 0 R	22 22 19 4 17 10 200 200 200 4
WILLIAMS, Lexus 22 DAVIDSON, Nick 22 DAVIDSON, Nick 23 ADEKOYA, Jubril 24 CHADWICK, David Team Totals 76 % ist Haif: 2-9 22.% 76 % ist Haif: 2-9 22.% 76 % ist Haif: 13-19 68.4% Michigae 76 % 76 % ist Haif: 13-19 68.4% Michigae 76 %	2nd 2nd 2nd 2nd 2nd 2nd 2nd 2nd 2nd 2nd	3-6 2-6 0-0 1-2 0-0 21-52 d half: 14 d half: 3 d half: 9- w, Mike O raiso-Non	0-0 1-4 0-0 0-0 0-0 5-18 1-28 50.6 1-9 33.3 1-12 75.6 'Neill e.	1-2 0-0 0-0 0-0 1-2 22-31 0% Gan	0 3 0 0 0 1 2 10 ne: 2	1 2 4 0 1 8 2 1 32 4 1-52 4 5-18 2-31	1 2 5 3 4 0 0 0 8 3 2 3 2 19 10.4% 27.8% 71.0%	6 7 5 0 2 1 69	3 0 2 0 0 0 2 12	1 1 2 0 0 0 0	0 6 0 0 0 1 1 0 0 1 1 1 1 1 1 1 1 1 1 1	2 0 0 0 0 0 0 0 0 0 0 0 0 0 0 0 0 0 0 0	22 22 19 4 17 10 200 200 Deadbal sebound 4

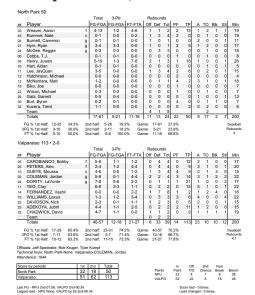
Exhibition Game #2 Saturday, Nov. 2, 2013 Valparaiso 90, Robert Morris 82

##	Player		Total	3-Ptr			ooun								
			EC-ECA	EG-EGA	FT-FTA	Off	Dof	Tot	PF	TP	١.	TO	Blk	CH	Mir
	Bell, Cortney	f	5-10	0-0	2-2	1	4	5	5	12	0	1	2	0	2
24	McKinney, Kashaune	f	13-21	7-14	5-5	1	2	3	2	38		3	0	2	3
32	Montgomery, Sean	f	4-18	2-9	1-2	2	3	5	4	11	1	1	2	1	3
	Travis, Greg	q	3-7	1-4	1-2	1	1	2	1	8	9	0	0	1	3
10	Nash, Demarko	a	1-6	0-0	5-6	1	0	1	3	7	4	2	0	2	3
04	Hester, Jordan	9	0-3	0-0	0-0	2	2	4	1	0	2	1	0	1	1
44	Williams, Maurice		3-11	0-3	0-0	4	6	10	2	6	0	0	0	1	2
	Team		J 11	0.5		3	5	8	-	Ŭ	Ŭ			Ť	-
	Totals		29-76	10-30	14-17	15	23	38	18	82	16	8	4	8	20
3FG FT	i % 1st Half: 13-41 31.7% i % 1st Half: 4-13 30.8% i % 1st Half: 3-4 75.0% Iparaiso 90	2nd	i half: 16 i half: 6 i half: 11	-17 35.3	3% Gan	ne: 2 ne: 1 ne: 1	0-30	33							ebor 2,
	• • • • • • • • • • • • • • • • • • • •		Total	3-Ptr		Rel	noun	ds							
	Player		FG-FGA	FG-FGA	FT-FTA	Off	Def	Tot	PF	TP	A	TΩ	Blk	SH	М
05	CAPOBIANCO, Bobby	f	1-3	0-0	1-2	0	1	1	1	3	1	1	0	1	1
25	PETERS, Alec	f	3-5	1-3	0-3	0	4	4	1	7	0	1	2	1	2
10	GUEYE, Moussa	c	5-7	0-0	2-2	5	1	6	1	12	1	4	2	0	1
02	COLEMAN, Jordan	q	3-7	2-4	2-2	1	10	11	2	10	4	3	0	0	2
04	DORITY, LaVonte	a	6-13	4-7	2-4	1	2	3	0	18	4	0	0	0	2
11	YEO, Clav	_	7-10	2-4	0-0	0	1	1	2	16	2	0	0	0	2
14	FERNANDEZ, Vashil		2-5	0-0	0-2	2	5	7	2	4	1	2	3	1	1
15	WILLIAMS, Lexus		6-7	2-2	0-0	0	3	3	3	14	2	2	0	0	1
22	DAVIDSON, Nick		0-0	0-0	0-0	0	0	0	0	0	1	0	0	0	
23	ADEKOYA, Jubril		0-4	0-2	1-2	0	2	2	1	1	2	0	0	0	1
32	CHADWICK, David		2-5	1-1	0-0	2	3	5	0	5	1	0	2	0	1
	Team					2	0	2							
	Totals		35-66	12-23	8-17	13	32	45	13	90	19	13	9	3	20
3FG FT Offic	% 1st Half: 17-34 50.0% % 1st Half: 6-11 54.5% % 1st Half: 1-4 25.0% ials: Mike Brya, Scott West,	2nd 2nd Steve		-12 50.0 -13 53.8	9% Gan	ne: 3 ne: 1 ne: 1	2-23	52	.0% .2% !.1%						ebor 4,
Atte Exhi	nical fouls: Robert Morris-N ndance: 2777 bition game	one. \		-None.					In	0	ff	2nd	F	est	
	ert Morris	33		32			Poin		Paint	T/			e Br		Beni
	paraiso	41	49 9	90			RMU		26 40	1		15		9	40

Game #1 Friday, Nov. 8, 2013 Valparaiso 77, Murray State 74

			Total	3-Ptr			boun								
au B	Player		FG-FGA	FG-FGA	FT-FTA	Off	Def	Tot	PF	TP	Α	TO	Blk	Stl	Mir
02 F		f	2-2	0-0	0-0	1	0	- 1	5	4	0	1	- 1	- 1	12
		f	3-8	0-0	5-6	2	5	7	4	11	2	1	0	3	29
		g	6-24	4-10	5-8	1	4	5	4	21	4	2	2	- 1	36
		g	3-7	1-4	5-7	0	2	2	5	12	3	0	0	- 1	32
		g	1-9	0-4	7-8	2	6	8	3	9	0	1	0	2	37
	FORD, C.J.		0-0	0-0	0-0	0	- 1	- 1	0	0	0	1	0	0	10
	RAMBO, Tyler		4-5	0-0	4-5	2	1	3	1	12	1	2	2	2	23
	GILMORE, Terron		1-2	0-0	0-0	-1	0	1	4	2	0	0	1	0	14
	HENDERSON, Zay		1-2	0-0	1-5	0	0	0	3	3	0	2	0	0	7
	Team					4	3	7		-					
1	Totals		21-59	5-18	27-39	13	22	35	29	74	10	10	6	10	200
F	3 % 1st Half: 3-9 33.3% T % 1st Half: 10-16 62.5% araiso 77		d half: 2 d half: 17	99 22.1 9-23 73.5 3-Ptr		ne:		61	7.8% 9.2%						7,1
au F	Player				FT-FTA			as Tot	PF	TP	Α	то	Blk	Stl	Mir
05 (CAPOBIANCO, Bobby	f	2-4	2-3	3-4	0	4	4	3	9	1	2	0	- 1	16
	PETERS, Alec	f	5-11	0-2	2-3	1	7	8	4	12	1	1	0	1	30
10 (GUEYE, Moussa	С	1-2	0-0	2-2	2	4	6	4	4	0	4	2	0	13
		g	4-7	0-2	8-8	1	7	8	3	16	1	0	- 1	1	31
02 (04 [COLEMAN, Jordan DORITY, LaVonte	g g	3-13	1-4	2-6	1	- 1	2	4	9	- 1	5	0	1	32
02 (04 [COLEMAN, Jordan						1 2	2	4					1	32
02 (04 E 11 Y	COLEMAN, Jordan DORITY, LaVonte YEO, Clay FERNANDEZ, Vashil		3-13 1-5 5-7	1-4 0-1 0-0	2-6 3-4 4-6	1 1 4	1 2 3	2 3 7	3	9 5 14	1 3 0	5 1	0	1 1 0	32 27 24
02 0 04 E 11 1 14 F 15 V	COLEMAN, Jordan DORITY, LaVonte YEO, Clay FERNANDEZ, Vashil WILLIAMS, Lexus		3-13 1-5 5-7 3-5	1-4 0-1 0-0 0-1	2-6 3-4 4-6 2-3	1 1 4 1	1 2 3 0	2 3 7 1	4 3 3 0	9 5 14 8	1 3 0 1	5 1 1	0 0 0	1 0 1	21 24 2
02 0 04 E 11 Y 14 F 15 V 23 A	COLEMAN, Jordan DORITY, LaVonte YEO, Clay FERNANDEZ, Vashil WILLIAMS, Lexus ADEKOYA, Jubril		3-13 1-5 5-7 3-5 0-1	1-4 0-1 0-0 0-1 0-0	2-6 3-4 4-6 2-3 0-0	1 1 4 1 0	1 2 3 0 0	2 7 1 0	4 3 3 0 0	9 5 14 8 0	1 3 0 1 0	5 1 1 1	0 0 0	1 0 1 0	21
02 (0 04 E 11) 14 E 15 \ 23 A 32 (COLEMAN, Jordan DORITY, LaVonte YEO, Clay FERNANDEZ, Vashil WILLIAMS, Lexus ADEKOYA, Jubril CHADWICK, David		3-13 1-5 5-7 3-5	1-4 0-1 0-0 0-1	2-6 3-4 4-6 2-3	1 1 4 1 0 0	1 2 3 0 0	2 3 7 1 0	4 3 3 0	9 5 14 8	1 3 0 1	5 1 1	0 0 0	1 0 1	32 27 24 21
02 (04 E 11) 14 E 15 \ 23 \ / 32 (0	COLEMAN, Jordan DORITY, LaVonte YEO, Clay FERNANDEZ, Vashil WILLIAMS, Lexus ADEKOYA, Jubril CHADWICK, David Feam		3-13 1-5 5-7 3-5 0-1 0-0	1-4 0-1 0-0 0-1 0-0 0-0	2-6 3-4 4-6 2-3 0-0 0-2	1 1 4 1 0 0 3	1 2 3 0 0 0 2	2 3 7 1 0 0 5	4 3 3 0 0	9 5 14 8 0	1 3 0 1 0	5 1 1 1 1 0	0 0 0 0 0	1 0 1 0 0	32 27 24 21 2
02 (04 E 11) 14 F 15 \ 23 A 32 (COLEMAN, Jordan DORITY, LaVonte YEO, Clay FERNANDEZ, Vashil WILLIAMS, Lexus ADEKOYA, Jubril CHADWICK, David		3-13 1-5 5-7 3-5 0-1	1-4 0-1 0-0 0-1 0-0	2-6 3-4 4-6 2-3 0-0	1 1 4 1 0 0	1 2 3 0 0	2 3 7 1 0	4 3 3 0 0	9 5 14 8 0	1 3 0 1 0	5 1 1 1	0 0 0	1 0 1 0	30 21 24 2:
02 (04 E 11) 14 F 15) 23 / 32 (7) 17 F 16 3 F 16	COLEMAN, Jordan OORITY, LaVonte YEO, Clay FERNANDEZ, Vashii WILLIAMS, Lexus ADEKOYA, Jubril CHADWICK, David Team Totals % 1st Half: 12-27 44.4% \$% 1st Half: 2-5 40.0%	9 2r 2r	3-13 1-5 5-7 3-5 0-1 0-0 24-55 od half: 12 d half: 12	1-4 0-1 0-0 0-1 0-0 0-0 3-13	2-6 3-4 4-6 2-3 0-0 0-2 26-38 9% Gan 5% Gan	1 1 4 1 0 0 3 14	1 2 3 0 0 0 2 30 24-55 3-13	2 3 7 1 0 0 5 44	4 3 3 0 0 0 0 24 3.6% 3.1%	9 5 14 8 0	1 3 0 1 0	5 1 1 1 1 0	0 0 0 0 0	1 1 0 1 0 0	Deadb
02 (04 E 11) 14 F 15) 23 / 32 (7) 17 F 16 3 F 16	COLEMAN, Jordan DORITY, LaVonte YEO, Clay FERNANDEZ, Vashil WILLIAMS, Lexus ADEKOYA, Jubril CHADWICK, David Feam Totals 3 % 1st Half: 12-27 44.4%	9 2r 2r	3-13 1-5 5-7 3-5 0-1 0-0 24-55	1-4 0-1 0-0 0-1 0-0 0-0 3-13	2-6 3-4 4-6 2-3 0-0 0-2 26-38 9% Gan 5% Gan	1 1 4 1 0 0 3 14	1 2 3 0 0 0 2 30 24-55 3-13	2 3 7 1 0 0 5 44	4 3 3 0 0 0 24	9 5 14 8 0	1 3 0 1 0	5 1 1 1 1 0	0 0 0 0 0	1 1 0 1 0 0	200 Deadb
02 (0 04 [1 11] 14 [6 15] 23 / 32 (1 37 [7] 6 7] Official Techni	COLEMAN, Jordan OORITY, LaVonte YEO, Clay FERNANDEZ, Vashii WILLIAMS, Lexus ADEKOYA, Jubril CHADWICK, David Team Totals % 1st Half: 12-27 44.4% \$% 1st Half: 2-5 40.0%	g 2r 2r 2r	3-13 1-5 5-7 3-5 0-1 0-0 24-55 od half: 12 d half: 14 d half: 14	1-4 0-1 0-0 0-1 0-0 0-0 0-0 3-13 3-28 42.9 8 12.8 1-20 70.0	2-6 3-4 4-6 2-3 0-0 0-2 26-38 9% Gan 5% Gan	1 1 4 1 0 0 3 14	1 2 3 0 0 0 2 30 24-55 3-13	2 3 7 1 0 0 5 44	4 3 3 0 0 0 0 24 3.6% 3.1%	9 5 14 8 0	1 3 0 1 0	5 1 1 1 1 0	0 0 0 0 0	1 1 0 1 0 0	32 27 24 21 2 2 200 Deadb
02 (04 E 11) 14 E 15 \ 15 \ 17 \ 32 (11) 15 \ 17 \ 17 \ 18 \ 18 \ 18 \ 18 \ 18 \ 18	COLEMAN, Jordan DORITY, LaVonte YEO, Clay FERNANDEZ, Vashil WILLIAMS, Lexus DOROVA, Jubril CHADWICK, David fearn TOtalis 3% 1st Halt. 25 40,0% 3% 1st Halt. 25 40,0% 1% 1st Halt. 12-18 68,7% 1st Altery State-None, Val	g 2r 2r 2r loh par	3-13 1-5 5-7 3-5 0-1 0-0 24-55 od half: 12 d half: 14 d half: 14 n St. Clair aiso-None	1-4 0-1 0-0 0-1 0-0 0-0 3-13 3-28 42.5 3-20 70.0	2-6 3-4 4-6 2-3 0-0 0-2 26-38 9% Gan 5% Gan	1 1 4 1 0 0 3 14	1 2 3 0 0 0 2 30 24-55 3-13 26-38	2 3 7 1 0 0 5 44 4: 2: 6:	4 3 3 0 0 0 0 24 3.6% 3.1% 8.4%	9 5 14 8 0 0	1 3 0 1 0 1 1	5 1 1 1 1 1 0	0 0 0 0 0 0 0	1 1 0 1 0 0	32 27 24 21 200 Deadb Reboun 6
02 (04 E 11) 14 E 15 \ 15 \ 17 \ 32 (11) 15 \ 17 \ 18 \ 18 \ 18 \ 18 \ 18 \ 18 \ 18	COLEMAN, Jordan DORITY, LaVonte YEO, Ciay FERNANDEZ, Vashil WILLIAMS, Lexus WILLIAMS, Lexus DALEKOYA, Jubril OHADWIGK, David Team Totals 3,5 stathwir. 2,5 40,75 3,5 stathwir. 2,5 40,75 sis. sisher. 2,5 40,75 sis. Jeffey Smith, Tim Fizgerald, J. ty periods 1 by periods 1 yestel 31	2r 2r 2r loh par	3-13 1-5 5-7 3-5 0-1 0-0 24-55 od half: 12 d half: 14 d half: 14 n St. Clair raiso-None	1-4 0-1 0-0 0-1 0-0 0-0 3-13 3-28 42.9 -8 12.8 -20 70.0	2-6 3-4 4-6 2-3 0-0 0-2 26-38 9% Gan 5% Gan	1 1 4 1 0 0 3 14	1 2 3 0 0 0 2 30 24-55 3-13	2 3 7 1 0 0 5 44 4 2 6	4 3 3 0 0 0 0 24 3.6% 3.1% 8.4%	9 5 14 8 0 0	1 3 0 1 0 1 1	5 1 1 1 1 1 0 16	0 0 0 0 0 0 0	1 1 0 1 0 0 6	32 27 24 21 2 2 200 Deadb

Game #2 Sunday, Nov. 10, 2013 Valparaiso 113, North Park 50



Game #3 Wednesday, Nov. 13, 2013 Illinois 64, Valparaiso 52

Valparaiso 52 • 2-1

Last FG - VALPO 2nd-00:11, ILL 2nd-00:49. Largest lead - VALPO None, ILL by 14 2nd-00:37.

		lotai	3-Ptr		Ket	poun	as							
## Player		FG-FGA	FG-FGA	FT-FTA	Off	Def	Tot	PF	TP	Α	TO	Blk	Stl	Min
05 CAPOBIANCO, Bobby	f	2-5	2-2	0-0	2	1	3	4	6	1	5	0	0	22
25 PETERS, Alec	f	3-9	0-1	1-3	1	2	3	3	7	1	0	0	1	30
10 GUEYE, Moussa	С	0-1	0-0	0-0	1	1	2	3	0	0	3	3	2	19
02 COLEMAN, Jordan	g	4-11	2-6	5-9	2	6	8	2	15	2	3	1	0	33
04 DORITY, LaVonte	g	4-12	2-5	2-4	0	2	2	1	12	2	1	0	0	26
11 YEO, Clay		1-4	0-2	1-2	1	3	4	1	3	0	0	0	0	18
14 FERNANDEZ, Vashil		1-2	0-0	0-0	0	5	5	3	2	0	0	1	1	20
15 WILLIAMS, Lexus		1-7	1-2	2-2	1	3	4	3	5	1	0	0	0	26
22 DAVIDSON, Nick		0-0	0-0	0-0	0	0	0	0	0	0	0	0	0	1
23 ADEKOYA, Jubril		1-1	0-0	0-0	0	0	0	0	2	0	0	0	0	1
32 CHADWICK, David		0-0	0-0	0-0	0	0	0	0	0	0	0	0	0	4
Team					1	4	5							
Totals		17-52	7-18	11-20	9	27	36	20	52	7	12	5	4	200
FG % 1st Half: 7-21 33.3% 3FG % 1st Half: 3-7 42.9%		half: 10	-31 32.3 -11 36.4		ne: 1		32 38							Deadball ebounds
FT % 1st Half: 8-13 61.5%			-7 42.9		ne: 1									4,1
Illinois 64 • 3-0														
		Total	3-Ptr			boun								
## Player			FG-FGA						TP				Stl	
33 Ekey, Jon	f	2-7	2-4	0-0	8	7	15	4	6	0	0	1	0	27
2 Egwu, Nnanna	С	4-11	0-0	2-2	0	3	3	5	10	0	0	3	0	24
2 Bertrand, Joseph	g	4-10	2-3	4-6	2	4	6	3	14	1	3	0	0	35
13 Abrams, Tracy	g	4-16	0-4	4-6	0	5	5	0	12	4	3	2	2	33
24 Rice, Rayvonte	g	7-14	1-4	3-3	3	5	8	2	18	3	0	0	0	32
01 Tate, Jaylon		0-3	0-1	0-0	0	1	1	2	0	1	1	0	1	14
10 LaTulip, Mike		0-0	0-0	0-2	0	0	0	0	0	0	0	0	0	2
21 Hill, Malcolm		0-2	0-1	4-4	0	1	1	1	4	0	0	1	0	14
22 Morgan, Maverick		0-0	0-0	0-0	1	1	2	0	0	0	1	1	0	13
25 Nunn, Kendrick		0-1	0-1	0-0	0	1	1	0	0	0	0	0	0	2
31 Colbert, Austin		0-2	0-0	0-0	0	0	0	0	0	0	0	0	0	4
Team					4	3	7							
Totals		21-66	5-18	17-23	18	31	49	17	64	9	8	8	3	200
FG % 1st Half: 10-33 30.3%	2nd	half: 11	-33 33.3	8% Gar	ne: 2	21-66	31	8%						Deadball
3FG % 1st Half: 4-10 40.0%	2nd	half: 1	-8 12.5	5% Gar	ne:	5-18	27	.8%						ebounds
FT % 1st Half: 9-12 75.0%	2nd	half: 8	11 72.7	7% Gar	ne: 1	17-23	73	.9%						5
Officials: Mike Sanzere, Pat Drisci	all B	all Eck												
Difficials: Mike Sanzere, Pat Drisci Fechnical fouls: Valparaiso-TEAM.														
Attendance: 13504														
	_													
Score by periods	lst	2nd Te	otal			Delet	_	In	Of		2nd		st	n

Game #4 Sunday, Nov. 17, 2013 Ohio 76, Valparaiso 72

			Total	3-Ptr			boun	ds							
ŧ	Player		FG-FGA	FG-FGA	FT-FTA	Off	Def	Tot	PF	TP	Α	то	Blk	Stl	Min
5	CAPOBIANCO, Bobby	f	2-6	1-2	0-0	1	3	4	2	5	1	1	0	0	17
5	PETERS, Alec	f	6-14	2-5	2-4	4	9	13	3	16	1	6	0	3	33
)	GUEYE, Moussa	С	2-3	0-0	3-3	3	2	5	4	7	1	2	2	1	22
2	COLEMAN, Jordan	g	1-5	0-3	9-10	1	6	7	4	11	1	3	1	1	34
	DORITY, LaVonte	g	6-13	2-6	6-7	1	1	2	4	20	3	2	0	0	31
	YEO, Clay		3-5	1-2	0-0	-1	1	2	3	7	0	- 1	0	0	23
	FERNANDEZ, Vashil		0-2	0-0	4-4	2	3	5	2	4	0	- 1	0	0	13
5	WILLIAMS, Lexus		0-5	0-3	2-4	0	1	- 1	2	2	-1	2	1	0	21
3	ADEKOYA, Jubril		0-1	0-0	0-0	0	0	0	0	0	0	0	0	0	4
2	CHADWICK, David		0-0	0-0	0-0	0	0	0	0	0	0	0	0	0	2
	Team					3	1	4				_1			
	Totals		20-54	6-21	26-32	16	27	43	24	72	8	19	4	5	200
	io 76 • 1-1		Total	3-Ptr			boun								
	Player		FG-FGA	FG-FGA		Off	Def	Tot		TP	A	то		Sti	
	Player NDOUR, Maurice	f	FG-FGA 9-13	FG-FGA 1-1	4-7	Off 1	Def 5	Tot 6	4	23	1	2	5	4	29
5	Player NDOUR, Maurice SMITH, Jon	f	FG-FGA 9-13 3-5	FG-FGA 1-1 0-0	4-7 1-3	Off 1 4	Def 5 3	Tot 6 7	4	23 7	1 0	2	5 4	4 2	29
5	Player NDOUR, Maurice SMITH, Jon KELLOGG, Nick	f g	9-13 3-5 5-11	FG-FGA 1-1 0-0 4-9	4-7 1-3 2-2	Off 1 4 1	Def 5 3 3	Tot 6 7 4	4 3 3	23 7 16	0 3	0	5 4 0	4 2 0	29 29 27
\$ 1 3	Player NDOUR, Maurice SMITH, Jon KELLOGG, Nick JOHNSON, Ricardo	f g g	9-13 3-5 5-11 2-5	FG-FGA 1-1 0-0 4-9 0-0	4-7 1-3 2-2 7-13	Off 1 4 1 2	5 3 3 4	Tot 6 7 4 6	4 3 3	23 7 16 11	1 0 3 2	2 0 1 2	5 4 0	4 2 0 1	29 29 27 28
# 5 1 5	Player NDOUR, Maurice SMITH, Jon KELLOGG, Nick JOHNSON, Ricardo TAYLOR, Stevie	f g	9-13 3-5 5-11 2-5 2-8	FG-FGA 1-1 0-0 4-9 0-0 0-4	4-7 1-3 2-2 7-13 0-0	Off 1 4 1 2 0	Def 5 3 3 4 1	Tot 6 7 4 6	4 3 3 1 2	23 7 16 11 4	1 0 3 2 4	2 0 1 2 2	5 4 0 1	4 2 0 1 2	29 29 27 28 29
# 5 1 5 2	Player NDOUR, Maurice SMITH, Jon KELLOGG, Nick JOHNSON, Ricardo TAYLOR, Stevie SETTY, Treg	f g g	FG-FGA 9-13 3-5 5-11 2-5 2-8 0-3	FG-FGA 1-1 0-0 4-9 0-0 0-4 0-2	4-7 1-3 2-2 7-13 0-0 0-0	Off 1 4 1 2 0	Def 5 3 3 4 1 0	Tot 6 7 4 6 1	4 3 3 1 2 3	23 7 16 11 4 0	1 0 3 2 4 1	2 0 1 2 2	5 4 0 1 0	4 2 0 1 2	29 29 27 28 29
5 1 5 0 0 0 0 0 0 0 0 0 0 0 0 0 0 0 0 0	Player NDOUR, Maurice SMITH, Jon KELLOGG, Nick JOHNSON, Ricardo TAYLOR, Stevie SETTY, Treg WILLIS, JAVAREZ	f g g	FG-FGA 9-13 3-5 5-11 2-5 2-8 0-3 0-2	FG-FGA 1-1 0-0 4-9 0-0 0-4 0-2 0-2	4-7 1-3 2-2 7-13 0-0 0-0 0-0	Off 1 4 1 2 0 0	Def 5 3 3 4 1 0	Tot 6 7 4 6 1 0	4 3 3 1 2 3 0	23 7 16 11 4 0	1 0 3 2 4 1	2 0 1 2 2 0 1	5 4 0 1 0 0	4 2 0 1 2 0	29 27 28 28 29 11
# 5 1 5 0 2 0	Player NDOUR, Maurice SMITH, Jon KELLOGG, Nick JOHNSON, Ricardo TAYLOR, Stevie SETTY, Treg WILLIS, JAVAREZ HALL, T.J.	f g g	FG-FGA 9-13 3-5 5-11 2-5 2-8 0-3 0-2 3-6	FG-FGA 1-1 0-0 4-9 0-0 0-4 0-2 0-2 1-2	4-7 1-3 2-2 7-13 0-0 0-0 0-0 4-5	Off 1 4 1 2 0 0 0	Def 5 3 4 1 0 1	Tot 6 7 4 6 1 0 1 2	4 3 3 1 2 3 0 4	23 7 16 11 4 0 0	1 0 3 2 4 1 1 0	2 0 1 2 2 0 1 0	5 4 0 1 0 0 0	4 2 0 1 2 0 0 1	29 29 27 28 29 11 11
# 5 1 5 5 5 5 5 5 5 5 5 5 5 5 5 5 5 5 5	Player NDOUR, Maurice SMITH, Jon KELLOGG, Nick JOHNSON, Ricardo TAYLOR, Stevie SETTY, Treg WILLIS, JAVAREZ HALL, T.J. WILKINS, Travis	f g g	FG-FGA 9-13 3-5 5-11 2-5 2-8 0-3 0-2	FG-FGA 1-1 0-0 4-9 0-0 0-4 0-2 0-2	4-7 1-3 2-2 7-13 0-0 0-0 0-0	Off 1 4 1 2 0 0	Def 5 3 3 4 1 0	Tot 6 7 4 6 1 0	4 3 3 1 2 3 0	23 7 16 11 4 0	1 0 3 2 4 1	2 0 1 2 2 0 1	5 4 0 1 0 0	4 2 0 1 2 0	29 29 27 28 29 11 11 19
# 5 1 5 5 5 5 5 5 5 5 5 5 5 5 5 5 5 5 5	Player NDOUR, Maurice SMITH, Jon KELLOGG, Nick JOHNSON, Ricardo TAYLOR, Stevie SETTY, Treg WILLIS, JAVAREZ HALL, T.J.	f g g	FG-FGA 9-13 3-5 5-11 2-5 2-8 0-3 0-2 3-6 0-3	FG-FGA 1-1 0-0 4-9 0-0 0-4 0-2 0-2 1-2 0-2	4-7 1-3 2-2 7-13 0-0 0-0 0-0 4-5 2-2	Off 1 4 1 2 0 0 0 1	Def 5 3 4 1 0 1 1	Tot 6 7 4 6 1 0 1 2	4 3 3 1 2 3 0 4 0	23 7 16 11 4 0 0 11 2	1 0 3 2 4 1 1 0 0	2 0 1 2 2 0 1 0	5 4 0 1 0 0 0 0	4 2 0 1 2 0 0 1 2	Min 29 27 28 29 11 11 19
# 5 1 5 5 5 5 5 5 5 5 5 5 5 5 5 5 5 5 5	Player NDOUR, Maurice SMITH, Jon KELLOGG, Nick JOHNSON, Ricardo TAYLOR, Stevie SETTY, Treg WILLIS, JAVAREZ HALL, T.J. WILKINS, Travis CAMPBELL, Antonio	f g g	FG-FGA 9-13 3-5 5-11 2-5 2-8 0-3 0-2 3-6 0-3	FG-FGA 1-1 0-0 4-9 0-0 0-4 0-2 0-2 1-2 0-2	4-7 1-3 2-2 7-13 0-0 0-0 0-0 4-5 2-2	Off 1 4 1 2 0 0 0 1 0	Def 5 3 4 1 0 1 1 1	Tot 6 7 4 6 1 0 1 2 1	4 3 3 1 2 3 0 4 0 2	23 7 16 11 4 0 0 11 2	1 0 3 2 4 1 1 0 0	2 0 1 2 2 0 1 0	5 4 0 1 0 0 0 0	4 2 0 1 2 0 0 1 2	25 25 25 25 11 11 15
# 55 11 55 00 22 00 33 34 4 33 31 31 31 31 31 31 31 31 31 31 31 31	Player NDOUR, Maurice SMITH, Jon KELLOGG, Nick JOHNSON, Ricardo TAYLOR, Stevie SETTY, Treg WILLIS, JAVAREZ HALL, T.J. WILKINS, Travis CAMPBELL, Antonio Team	f g g g g	FG-FGA 9-13 3-5 5-11 2-5 2-8 0-3 0-2 3-6 0-3 1-1 25-57 d half: 11 d half: 12	FG-FGA 1-1 0-0 4-9 0-0 0-4 0-2 0-2 1-2 0-2 0-0 6-22	4-7 1-3 2-2 7-13 0-0 0-0 0-0 4-5 2-2 0-1 20-33	Off 1 4 1 2 0 0 1 1 0 1 1 1 1 1 1 1 1 1 1 1 1 1	Def 5 3 3 4 1 0 1 1 1 0 3 22 25-57 6-22	Tot 6 7 4 6 6 1 0 1 2 1 1 4 3 3 4 2 2	4 3 3 1 2 3 0 4 0 2	23 7 16 11 4 0 0 11 2	1 0 3 2 4 1 1 0 0	2 0 1 2 2 0 1 0 1	5 4 0 1 0 0 0 0	4 2 0 1 2 0 0 1 2 0	29 25 27 28 29 11 11 15 13 4
fice characteristics	Player NDOUR Maurice SMITH. Jon KELLOGG, Nok JOHNSON, Ricardo TAYLOR, Stevie SETTY, Treg WILLIS, JAVAREZ HALL T.J. WILKINS, Travis CAMPBELL Antonio Team Totalis FG % 1share. 14-31 45.2% FG % 1share. 14-31 72.5% FG % 1share. 14-32.6% FG % 1sha	f g g g g	FG-FGA 9-13 3-5 5-11 2-5 2-8 0-3 0-2 3-6 0-3 1-1 25-57 dd half: 12 dd half: 12 dd half: 12	FG-FGA 1-1 0-0 4-9 0-0 0-4 0-2 0-2 1-2 0-2 1-2 0-0 6-22 1-26 2-8 2-8 2-8 2-8 2-8 2-8 2-8 2-8 3-4	4-7 1-3 2-2 7-13 0-0 0-0 0-0 4-5 2-2 0-1 20-33	Off 1 4 1 2 0 0 1 1 0 1 1 1 1 1 1 1 1 1 1 1 1 1	Def 5 3 3 4 1 0 1 1 1 0 3 22 25-57 6-22	Tot 6 7 4 6 6 1 0 1 2 1 1 4 3 3 4 2 2	4 3 3 1 2 3 0 4 0 2 2 22 3.9% 7.3% 0.6%	23 7 16 11 4 0 0 11 2 2	1 0 3 2 4 1 1 0 0 0	2 0 1 2 2 0 1 0 1 0	5 4 0 1 0 0 0 0 0 0 0	4 2 0 1 2 0 0 1 2 0	29 29 27 28 29 11 11 19 13 4 200 Deadbi
fice of the co	Player NDOUR Maurice SMITH, Jon KELLOGG, Nok JOHNSON, Ricario TAYLOR, Slevies SETTY, Tray WILLUS, JAVAREZ WILLUS, JAVAREZ WILLUS, JAVAREZ WILLUS, JAVAREZ Total To	f g g g g	FG-FGA 9-13 3-5 5-11 2-5 2-8 0-3 0-2 3-6 0-3 1-1 25-57 d half: 11 d half: 2 d half: 12 D D D D D D D D D D D D D D D D D D D	FG-FGA 1-1 0-0 4-9 0-0 0-4 0-2 0-2 1-2 0-0 6-22 1-26 42:	4-7 1-3 2-2 7-13 0-0 0-0 0-0 4-5 2-2 0-1 20-33	Off 1 4 1 2 0 0 1 1 0 1 1 1 1 1 1 1 1 1 1 1 1 1	Def 5 3 3 4 1 0 1 1 1 0 3 22 25-57 6-22	Tot 6 7 4 6 1 0 1 2 1 1 4 33 4 2 6	4 3 3 1 2 3 0 4 0 2 2 22 3.9% 7.3%	23 7 16 11 4 0 0 11 2	1 0 3 2 4 1 1 0 0 0	2 0 1 2 2 0 1 0 1	5 4 0 1 0 0 0 0 0 0	4 2 0 1 2 0 0 1 2 0	29 29 27 28 29 11 11 19 13 4 200 Deadbi



Contact: AARON LEAVITT Aaron.Leavitt@valpo.edu

Office: 219.464.6953 Cell: 219.476.6680 www.valpoathletics.com

Valpo Sports Media Relations Athletics-Recreation Center 1009 Union Street Valparaiso IN 46383

Game #5 Wednesday, Nov. 20, 2013 Evansville 100, Valpo 92

Official Basketball Box Score - Game Totals -- Fin al Statistics Valparaiso vs Evansville 11/20/13 8:05 p.m. at Ford Center, Evansville, Ind.

Valparaiso 92 • 2-3

1	W	Player		FG-FGA	FG-FGA	FT-FTA	Off	Def	Tot	PF	TP	Α	TO	Blk	Stl	Min
	05	CAPOBIANCO, Bobby	f	4-4	1-1	0-0	0	1	1	2	9	1	1	1	0	17
	25	PETERS, Alec	f	10-15	7-11	3-3	0	3	3	4	30	1	0	0	1	30
	10	GUEYE, Moussa	С	2-4	0-0	2-2	2	2	4	5	6	0	2	4	0	21
	02	COLEMAN, Jordan	g	5-10	2-5	0-2	1	2	3	5	12	1	2	- 1	0	30
	D4	DORITY, LaVonte	g	6-10	1-4	4-4	0	3	3	3	17	3	3	0	1	25
	11	YEO, Clay		2-5	1-3	1-2	0	0	0	1	6	1	2	0	0	20
	14	FERNANDEZ, Vashil		0-0	0-0	0-0	0	1	1	2	0	0	3	1	0	14
	15	WILLIAMS, Lexus		4-7	0-1	0-0	0	2	2	2	8	4	2	0	1	29
	23	ADEKOYA, Jubril		2-2	0-0	0-2	1	2	3	4	4	6	0	0	1	14
		Team					4	0	4							
		Totals		35-57	12-25	10-15	8	16	24	28	92	17	15	7	4	200

Total 3-Ptr

FG % 1st Half: 12-21 57.1% 2nd half: 23-36 63.9% Game: 35-57 61.4% 3FG % 1st Half: 3-9 33.3% 2nd half: 9-16 56.3% Game: 12-25 48.0% FT % 1st Half: 3-6 50.0% 2nd half: 7-9 77.8% Game: 10-15 66.7%

22	Player		FG-FGA	FG-FGA	FT-FTA	Off	Def	Tot	PF	TP	Α	TO	Blk	Stl	Min
12	Wing, Adam	f	6-7	0-0	6-6	0	0	0	2	18	5	2	0	0	36
55	Mockevicius, Egidiju	С	1-4	0-0	0-0	0	0	0	3	2	0	0	- 1	1	16
04	Gibson, Duane	g	4-6	0-0	4-8	0	6	6	2	12	10	4	- 1	2	35
31	Balentine, D.J.	g	8-14	6-8	10-10	1	3	4	3	32	3	2	0	0	38
50	Simmons, Blake	g	4-5	3-4	4-6	0	1	1	3	15	1	0	2	0	28
00	Sawvell, Ryan		7-10	0-0	0-0	4	2	6	0	14	1	0	0	1	16
03	Brown, Jaylon		1-3	0-0	0-0	0	2	2	1	2	4	0	0	2	20
10	Moore, Jaylon		2-5	0-0	1-4	1	- 1	2	0	5	0	0	0	0	11
	Team					2	2	4				- 1			
	Totals		33-54	9-12	25-34	8	17	25	14	100	24	9	4	6	200
3	FG % 1st Half: 5-7	1.4% 2r	nd half: 4	-22 54. -5 80. -25 68.	0% Gar	me:	33-54 9-12 25-34	7	1.1% 5.0% 3.5%						Deadball Rebounds 6

Officials: Hal Lusk, Terry Davis, Randy Heimerman Technical fouls: Valparaiso-None, Evansville-None,

Score by periods	1st	2nd	Total
Valparaiso	30	62	92
Evansville	55	45	100

Points	In Paint	Off T/O	2nd Chance	Fast Break	Bench
VALPO	42	19	11	8	18
UE	36	25	9	6	21

Game #8 Friday, Nov. 29, 2013 **Mercer 117, Valpo 108 (3ot)**

Official Basketball Box Score - Game Totals -- Fin al Statistics

Total 3-Ptr

Mercer vs Valparaiso 11/29/13 7:05 p.m. at Valparaiso, Ind. (ARC)

Mercer 117 • 5-3

##	⊭ Player		FG-FGA	FG-FGA	FT-FTA	Off	Def	Tot	PF	TP	A	TO	Blk	Stl	Min
08	THOMAS, Bud	f	9-14	5-8	0-1	1	1	2	4	23	4	0	1	3	43
20	GOLLON, Jakob	f	11-17	3-4	12-13	1	6	7	4	37	7	4	0	1	51
52	COURSEY, Daniel	f	6-11	0-0	1-1	2	2	4	5	13	0	- 1	- 1	0	34
15	WHITE, Anthony Jr.	g	0-4	0-0	8-10	2	4	6	3	8	1	- 1	0	1	21
21	HALL, Langston	g	2-16	2-9	2-2	- 1	4	5	1	8	9	2	0	2	54
01	 LEONARD, Phillip 		1-2	0-0	2-2	0	- 1	- 1	1	4	1	- 1	0	0	10
03	3 CANEVARI, Kevin		0-0	0-0	0-0	0	1	- 1	0	0	1	- 1	0	0	3
10	NWAMU, Ike		3-6	0-0	8-10	2	- 1	3	5	14	5	- 1	2	2	29
14	HALLICE, TJ		0-0	0-0	0-0	0	0	0	1	0	0	0	0	0	5
2	MOTEN, Darious		1-2	0-0	0-0	0	0	0	0	2	0	0	0	0	4
34	BRYAN, Jibri		0-0	0-0	0-0	0	- 1	- 1	1	0	0	- 1	0	0	4
45	s BROWN, Monty		3-6	0-0	2-2	3	4	7	3	8	0	2	0	0	17
	Team					3	3	6							
	Totals		36-78	10-21	35-41	15	28	43	28	117	28	14	4	9	275
	FG % 1st Half: 9-25 36.0%			i-30 53.		11-2		47.89		Game:			46.2%		Deadba
	3FG % 1st Half: 2-6 33.3%			-10 50.		3-5		60.09		Game:			47.6%		teboun:
	FT % 1st Half: 13-15 86.7%	2r	id half: 8	3-9 88.	9% OT:	14-1	17	82.49	6	Game:	35-	41	85.4%		2

Valparaiso 108 • 4-4

##	Player		FG-FGA	FG-FGA	FT-FTA	Off	Def	Tot	PF	TP	Α	то	Blk	Stl	Min
23	ADEKOYA, Jubril	f	3-6	0-1	0-0	1	2	3	3	6	2	2	0	0	34
25	PETERS, Alec	f	8-17	3-9	3-4	2	7	9	4	22	5	2	0	-1	49
10	GUEYE, Moussa	С	1-3	0-0	4-4	3	3	6	5	6	0	3	0	- 1	20
04	DORITY, LaVonte	g	7-14	3-6	14-15	0	5	5	0	31	6	5	0	-1	52
15	WILLIAMS, Lexus	g	6-11	3-8	0-0	- 1	3	4	2	15	3	- 1	0	2	51
02	COLEMAN, Jordan		0-1	0-0	0-0	0	- 1	- 1	2	0	0	2	0	0	8
05	CAPOBIANCO, Bobby		8-15	0-3	7-8	- 1	9	10	5	23	2	2	0	- 1	38
11	YEO, Clay		1-6	0-2	1-1	2	0	2	3	3	1	2	0	0	13
14	FERNANDEZ, Vashil		1-1	0-0	0-0	0	0	0	5	2	0	- 1	0	0	10
	Team					1	- 1	2							
	Totals		35-74	9-29	29-32	11	31	42	29	108	19	20	0	6	275
	FO N 4-11-16 47 00 FO ON	٥.			M OT	40.			,	^	25.		47.00	,	

FG % 1st Half: 17-29 58.6% 2nd half: 8-23 34.8% OT: 10-22 45.5% Game: 35-74 47.3% Decadoall FG % 15G %

Score by periods	1st	2nd	OT	OT2	OT3	Total	1	In	Off	2nd	Fast	
Mercer	33	45	13	10	16	117	Points MER	Paint 42	T/O 21	Chance 16	Break 10	Bench 28
Valparaiso	45	33	13	10	7	108	VALPO	50	7	12	2	28

Last FG - MER 0T3-01:00, VALPO 0T3-02:01. Largest lead - MER by 9 0T3-00:16, VALPO by 15 1st-02:55. Score tied - 17 times.

Game #6 **Saturday, Nov. 23, 2013** Valpo 81, James Madison 49

Official Basketball Box Score -- Game Totals -- Fin al Statistics

James Madison vs Valparaiso 11/23/13 2:05 p.m. at Valparaiso, Ind. (ARC)

	· IOIAI	. 5-1 11				uo .							
Player	FG-FGA	FG-FGA	FT-FTA	Off	Def	Tot	PF	TP	A	TO	Blk	Stl	Min
Vodanovich, Tom f	0-5	0-4	4-4	0	1	- 1	2	4	0	4	0	0	30
Bessick, Taylor f	7-10	0-0	0-0	3	0	3	3	14	0	1	0	2	28
Lukic, Ivan f	0-1	0-0	2-2	1	0	- 1	2	2	1	1	0	0	31
Cooke, Charles g	4-11	0-2	6-7	2	2	4	3	14	2	5	0	4	40
Kent, Jackson g	3-11	2-8	3-3	0	2	2	1	11	0	3	0	2	34
Satkus, Paulius	0-0	0-0	0-0	0	0	0	0	0	0	1	0	0	3
Pierce, Christian	0-0	0-0	0-0	0	0	0	0	0	0	0	0	0	3
Rivard, Tom	1-2	0-0	0-0	0	- 1	-1	1	2	0	0	0	-1	15
Dalembert, Yohanny	1-2	0-0	0-0	0	- 1	- 1	1	2	1	2	0	- 1	16
Team				1	3	4				1			
Totals	16-42	2-14	15-16	7	10	17	13	49	4	18	0	10	200
	Vodanovich, Tom f Bessick, Taylor f Lukic, Ivan f Cooke, Charles g Kent, Jackson g Satkus, Paulius Pierce, Christian Rivard, Tom Dalembert, Yohanny Team	Player FG.FGA Vodanovich, Tom f 0.5 FG.FGA Vodanovich, Tom f 0.5 FG.FGA FG.	Player FCSFGA FCSFGA FC	Player Go-FGA GO-FGA T-FTA Volanovich, Tom 1	Player FG-FGA FG-FGA FT-FTA OR	Player	Player G-FGA G-FGA FFFA OF Del To Vadanovich, Tom 0.5 0.4 4.4 0.1 1 1 1 1 1 1 1 1 1	Player Go-FGA Go-FGA T-FTA Off Def Tot PF	Player	Player	Player G-FGA G-FGA FFFA OF Def Tol FF P A TO Of Tol Of Tol FF P A TO Of Tol Of To	Player	Player

FG % 1st Half: 8-24 33.3% 2nd half: 8-18 44.4% Game: 16-42 38.1% 3FG % 1st Half: 1-7 14.3% 2nd half: 1-7 14.3% Game: 2-14 14.3% FT % 1st Half: 5-5 100.0% 2nd half: 10-11 90.9% Game: 15-16 93.8%

Valparaiso 81 • 3-3

άű	Player		FG-FGA	FG-FGA	FT-FTA	Off	Def	Tot	PF	TP	A	TO	Blk	StI	Min
23	ADEKOYA, Jubril	f	3-6	0-1	2-2	2	2	4	2	8	0	1	0	0	23
25	PETERS, Alec	f	4-10	2-5	5-5	1	1	2	1	15	1	0	0	-1	28
10	GUEYE, Moussa	С	2-3	0-0	0-0	4	7	11	3	4	1	3	0	2	26
04	DORITY, LaVonte	g	5-7	2-4	3-4	1	2	3	1	15	5	2	0	3	26
15	WILLIAMS, Lexus	g	5-7	2-3	0-0	1	0	- 1	1	12	2	4	0	4	27
02	COLEMAN, Jordan		6-7	1-2	3-3	0	3	3	2	16	4	2	0	2	23
06	CAPOBIANCO, Bobby		2-3	1-2	1-2	-1	2	3	4	6	1	1	0	0	13
11	YEO, Clay		1-5	1-3	0-0	0	0	0	3	3	2	2	0	0	14
14	FERNANDEZ, Vashil		1-2	0-0	0-0	1	- 1	2	0	2	0	0	0	0	14
22	DAVIDSON, Nick		0-0	0-0	0-0	0	0	0	0	0	0	0	0	0	6
	Team					-1	2	3							
	Totals		29-50	9-20	14-16	12	20	32	17	81	16	15	0	12	200
3	FG % 1st Half: 13-25 52.0% FG % 1st Half: 4-11 36.4% FT % 1st Half: 5-6 83.3%	2r	d half: 5	i-25 64. i-9 55.	6% Gar	ne:	29-50 9-20 14-16	4	8.0% 5.0% 7.5%						Deadball Rebound

re by periods	1st	2nd	Total		In	Off	2nd	Fast	
es Madison	22	27	49	Points JMU	Paint 22	T/O	Chance 14	Break	Bens
oaraiso	35	46	81	VALPO	34	25	18	13	27
FG - JMU 2nd-00:27, VALPO 2nd-0							2 times.		

Game #9 Saturday, Nov. 30, 2013 Valpo 94, Cincinnati Christian 58

Official Basketball Box Score – Game Totals – Fin al Statistics Cincinnati Christian vs Valparaiso 11/30/13 7:05 p.m. at Valparaiso, Ind.

Cincinnati Christian 58

aa	Player		FG-FGA	FG-FGA	FT-FTA	Off	Def	Tot	PF	TP	Α	TO	Blk	Stl	Min
00	MASSE, Will	f	1-7	0-2	0-0	0	1	- 1	3	2	0	0	0	0	18
21	McLEISH, Mitch	f	6-17	3-9	1-2	1	4	5	3	16	3	- 1	0	2	38
33	SHELTON, Drew	f	2-5	0-0	0-0	2	0	2	4	4	0	1	0	0	26
30	McCOMMONS, DJ	g	3-7	2-4	0-0	0	0	0	3	8	4	2	0	3	32
32	HILL, Mike	g	6-17	2-7	5-7	3	5	8	2	19	4	3	0	2	35
84	MOTES, Avery		2-4	1-2	0-0	0	2	2	5	5	2	0	0	-1	15
12	SEIBERT, Nick		2-7	0-3	0-0	1	1	2	1	4	0	1	0	0	22
15	STRASSER, Aiden		0-3	0-3	0-0	0	0	0	1	0	0	0	0	0	8
23	WILLIAMS, Robby		0-0	0-0	0-0	0	0	0	2	0	0	0	0	0	6
	Team					2	0	2							
	Totals		22-67	8-30	6-9	9	13	22	24	58	13	8	0	8	200
3	FG % 1st Half: 9-32 28.1% FG % 1st Half: 2-14 14.3%	21	nd half: 6	1-35 37. -16 37.	5% Gar	ne:	22-67 8-30	2	2.8% 6.7%						Deadball Rebounds

aa	Player		FG-FGA	FG-FGA	FT-FTA	Off	Def	Tot	PF	TP	Α	TO	Blk	Stl	Min
23	ADEKOYA, Jubril	f	2-6	0-1	3-4	1	7	8	1	7	1	1	0	0	21
25	PETERS, Alec	f	5-5	2-2	1-2	0	0	0	2	13	1	2	0	1	16
10	GUEYE, Moussa	С	3-4	0-0	4-4	2	2	4	2	10	0	2	2	0	15
64	DORITY, LaVonte	g	1-5	0-3	0-0	0	4	4	1	2	3	- 1	0	0	22
15	WILLIAMS, Lexus	g	3-4	0-1	5-5	1	7	8	2	11	4	3	0	3	27
05	CAPOBIANCO, Bobby		3-3	1-1	1-2	0	- 1	- 1	1	8	4	- 1	0	0	12
11	YEO, Clay		4-5	3-4	0-0	0	2	2	3	11	5	0	1	0	30
14	FERNANDEZ, Vashil		3-4	0-0	5-10	3	9	12	1	11	0	3	1	0	24
22	DAVIDSON, Nick		1-3	1-1	4-4	0	2	2	0	7	5	2	0	0	16
32	CHADWICK, David		6-9	1-3	1-2	1	- 1	2	0	14	2	0	0	0	17
	Team					0	3	3							
	Totals		31-48	8-16	24-33	8	38	46	13	94	25	15	4	4	200
	FG % 1st Half: 14-23 60.9%	21	nd half: 17	-25 68.	0% Gar	ne:	31-48	6	4.6%						Deadball
3	FG % 1st Half: 4-9 44.4%			l-7 57.			8-16		0.0%					R	ebounds
	FT % 1st Half: 15-20 75.0%	21	nd half: 9	-13 69.	2% Gar	ne:	24-33	7.	2.7%						5

araiso	47	47	94	VALPO	46	16	16	17	
G - CCU 2nd-03:26, VALPO 2nd-0		0 244 0	0.67			ore tied -			

Game #7 Tuesday, Nov. 26, 2013 Valpo 85, UCF 70

Official Basketball Box Score -- Game Totals -- Final Statistics

UCF vs Valparaiso 11/26/13 7:05 p.m. at Valparaiso, Ind. (ARC)

UCF 70 • 3-2

		lotal	3-Ptr		. Rei	oour	ıds							
**	Player	FG-FGA	FG-FGA	FT-FTA	Off	Def	Tot	PF	TP	Α	TO	Blk	Stl	Min
01	SPURLOCK, Tristan 1	3-12	2-5	2-2	2	5	7	1	10	2	1	0	2	34
32	WILSON, Kasey 1	6-11	2-3	1-2	5	1	6	5	15	1	2	1	1	27
03	SYKES, Isaiah	3-5	0-0	2-6	1	4	5	5	8	2	2	0	0	23
84	WALKER, Daiquan	1-2	0-0	0-0	0	1	1	0	2	1	3	0	1	11
11	NEWELL, Calvin	4-15	2-7	6-8	2	1	3	1	16	2	1	0	0	34
05	McCRORY, Eugene	0-1	0-0	0-0	0	0	0	2	0	0	0	0	0	7
12	WILLIAMS, Matt	2-5	2-5	0-0	0	1	1	3	6	0	1	0	1	17
15	KARELL, Dylan	0-0	0-0	0-0	0	0	0	0	0	0	0	0	0	3
22	GOODWIN, Brandon	1-1	0-0	2-4	2	0	2	0	4	5	1	0	0	20
24	HANEY, Steven	1-2	1-2	0-0	0	1	1	2	3	0	0	0	0	12
52	BLAIR, Staphon	3-5	0-0	0-0	0	0	0	3	6	0	1	1	0	12
	Team				4	2	6							
	Totals	24-59	9-22	13-22	16	16	32	22	70	13	12	2	5	200

FG % 1st Half: 13-30 43.3% 2nd half: 11-29 37.9% Game: 24-59 40.7% 3FG % 1st Half: 5-10 50.0% 2nd half: 4-12 33.3% Game: 9-22 40.9% FT % 1st Half: 2-6 33.3% 2nd half: 11-16 68.8% Game: 13-22 59.1%

			Total	3-Ptr		Rel	ooun	ds							
**	Player		FG-FGA	FG-FGA	FT-FTA	Off	Def	Tot	PF	TP	Α	TO	Blk	Stl	Min
23	ADEKOYA, Jubril	f	4-6	0-2	0-0	0	3	3	1	8	0	0	0	0	24
25	PETERS, Alec	f	5-9	4-7	2-3	0	3	3	0	16	3	2	0	0	33
10	GUEYE, Moussa	С	3-4	0-0	2-2	2	1	3	5	8	1	1	1	2	16
04	DORITY, LaVonte	g	2-7	1-5	7-7	1	2	3	2	12	3	1	0	0	29
15	WILLIAMS, Lexus	g	3-4	1-2	3-4	0	1	1	5	10	4	1	0	0	27
02	COLEMAN, Jordan		4-10	0-4	7-8	2	1	3	0	15	3	1	0	0	30
05	CAPOBIANCO, Bobby		5-6	0-0	4-5	1	8	9	2	14	2	3	3	3	26
11	YEO, Clay		0-0	0-0	0-0	0	0	0	1	0	0	0	0	0	3
14	FERNANDEZ, Vashil		0-2	0-0	2-4	1	3	4	5	2	1	0	2	0	12
	Team					3	2	5							
	Totals		26-48	6-20	27-33	10	24	34	21	85	17	9	6	5	200

FG % 1st Half: 15-27 55.6% 2nd half: 11-21 52.4% Game: 26-48 54.2% 3FG % 1st Half: 4-13 30.8% 2nd half: 2-7 28.6% Game: 6-20 30.0% FT % 1st Half: 7-11 63.6% 2nd half: 20-22 90.9% Game: 27-33 81.8% Officials: Tim Gattis, Tyler Kumpf, Michael Grundman
Technical fouls: UCF-WILSON, Kasey, Valoaraiso-WILLIAMS, Lexus.

Score by periods

Last FG - UCF 2nd-00:05, VALPO 2nd-00:10. Largest lead - UCF None, VALPO by 17 2nd-01:22.

Game #10 Wednesday, Dec. 4, 2013 Valpo 69, Ball State 50

Official Basketball Box Score — Game Totals — Fin al Statistics Valparaiso vs Ball State 12/4/13 7 p.m. at Muncie, Ind. (Worthen Arena)

ø	Player		FG-FGA	FG-FGA	FT-FTA	Off	Def	Tot	PF	TP	Α	то	Blk	Sti	Min
23	ADEKOYA, Jubril	f	5-6	0-1	2-2	1	7	8	0	12	1	2	0	0	24
25	PETERS, Alec	f	2-5	0-1	1-2	2	- 1	3	3	5	4	2	0	1	30
10	GUEYE, Moussa	С	2-4	0-0	0-1	2	- 1	3	5	4	2	0	3	-1	17
04	DORITY, LaVonte	g	4-9	3-7	5-6	2	2	4	1	16	1	2	0	0	28
15	WILLIAMS, Lexus	g	4-6	1-2	0-0	0	4	4	3	9	2	3	0	2	25
02	COLEMAN, Jordan		4-11	0-2	1-2	1	6	7	3	9	1	1	1	1	27
05	CAPOBIANCO, Bobby		0-3	0-1	0-1	1	2	3	2	0	1	2	1	0	19
11	YEO, Clay		4-9	1-2	0-0	2	4	6	0	9	1	1	0	1	18
14	FERNANDEZ, Vashil		1-2	0-0	0-2	1	3	4	4	2	0	3	0	0	10
2	DAVIDSON, Nick		1-1	0-0	1-1	0	0	0	0	3	0	0	0	0	- 1
32	CHADWICK, David		0-0	0-0	0-0	0	0	0	0	0	0	0	0	0	- 1
	Team					1	- 1	2							
	Totals		27-56	5-16	10-17	13	31	44	21	69	13	16	5	6	200
	FG % 1st Half: 14-34 41.2% 3FG % 1st Half: 2-10 20.0% FT % 1st Half: 1-3 33.3%	21	nd half: 3	1-22 59. 1-6 50. 1-14 64.	0% Ga	me:	27-56 5-16 10-17	3	8.2% 1.3% 8.8%						Deadbal Sebound

			Total	3-Ptr			boun								
##	Player		FG-FGA	FG-FGA	FT-FTA	Off	Def	Tot	PF	TP	Α	TO	Blk	Stl	Min
20	BOND, Chris	f	1-8	0-1	6-10	3	1	4	1	8	2	2	- 1	0	31
34	KOCH, Tyler	f	2-4	1-2	0-0	3	3	6	2	5	0	2	0	1	21
55	MAJOK, Majok	С	2-5	0-0	1-6	1	4	5	4	5	0	- 1	0	0	23
03	PAYNE, Quinten	g	0-4	0-3	0-0	0	- 1	- 1	1	0	0	0	0	1	14
32	BERRY, Jesse	g	4-11	2-6	0-0	0	- 1	- 1	0	10	- 1	4	0	0	21
01	TURNER, Zavier		2-9	0-3	5-5	0	0	0	4	9	4	2	0	2	32
12	CALHOUN, Bo		0-4	0-0	0-0	2	3	5	1	0	0	1	0	0	6
13	ALSTORK, Mark		2-5	1-1	6-8	1	2	3	2	11	0	- 1	0	1	25
14	BROGNA, Chase		0-0	0-0	0-0	0	0	0	0	0	0	0	0	0	- 1
15	HOUSE, Franko		0-0	0-0	0-0	0	2	2	3	0	0	- 1	0	0	16
44	THOK, Mading		1-2	0-0	0-1	1	5	6	0	2	1	0	- 1	0	10
	Team					4	0	4							
	Totals		14-52	4-16	18-30	15	22	37	18	50	8	14	2	5	200

cials: Chris Beaver, Kyle Ingram, Jeff Albright hnical fouls: Valparaiso-None. Ball State-None undance: 2953 paraiso #10 fouled out at 4:25

Score by periods	1st	2nd	Total
Valparaiso	31	38	69
Ball State	20	30	50

Last FG - VALPO 2nd-00:19, BSU 2nd-03:23. Largest lead - VALPO by 21 2nd-06:12, BSU by 1 1st-05:16.





Contact: AARON LEAVITT Aaron.Leavitt@valpo.edu

Office: 219.464.6953 Cell: 219.476.6680 www.valpoathletics.com

Valpo Sports Media Relations Athletics-Recreation Center 1009 Union Street Valparaiso IN 46383

Game #11 Saturday, Dec. 7, 2013 Saint Louis 67, Valpo 65

Official Basketball Box Score – Game Totals – Fin al Statistics Saint Louis vs Valparaiso 12/07/13 7:05 p.m. at Valparaiso, Ind. (ARC)

Saint	Louis	67	•	8-2
-------	-------	----	---	-----

##	Player		FG-FGA	FG-FGA	FT-FTA	Off	Def	Tot	PF	TP	Α	то	Blk	Sti	Min
21	EVANS, Dwayne	f	6-15	0-0	9-12	3	7	10	4	21	1	1	2	2	37
30	BARNETT, Jake	f	2-5	2-4	0-0	0	3	3	3	6	1	0	0	0	26
51	LOE, Rob	f	2-6	0-1	0-0	1	1	2	4	4	0	0	0	1	20
05	JETT, Jordair	g	5-11	0-2	0-4	1	3	4	3	10	9	-1	2	2	38
11	MCCALL JR, Mike	g	3-8	1-2	0-0	- 1	2	3	2	7	3	1	0	1	27
01	GLAZE, Grandy		5-8	0-0	4-6	2	3	5	0	14	1	1	- 1	1	19
02	MCBROOM, Austin		1-3	1-3	0-0	0	0	0	2	3	0	0	0	1	15
15	LANCONA, Tanner		0-0	0-0	0-0	0	0	0	0	0	0	0	0	0	4
32	CRAWFORD, Mike		0-0	0-0	0-0	0	0	0	0	0	0	0	0	0	1
35	AGBEKO, Reggie		0-1	0-0	0-0	1	0	1	0	0	0	0	0	0	1
54	MANNING, John		0-2	0-0	2-2	0	0	0	2	2	0	2	2	0	12
	Team					1	2	3							
	Totals		24-59	4-12	15-24	10	21	31	20	67	15	6	7	8	200
	Totala		24-00	4-12	13-24	10	21	01	20	01	13	0	- 1	۰	200

Valnaraiso 65 • 6-5

	Player	FG-FGA	FG-FGA	FT-FTA	Off	Def	Tot	PF	TP	Α	то	Blk	Sti	Min
2	3 ADEKOYA, Jubril f	2-5	0-1	3-5	1	2	3	1	7	0	0	0	0	14
2	5 PETERS, Alec f	2-7	2-6	2-2	0	6	6	3	8	2	4	- 1	0	35
10	GUEYE, Moussa c	3-6	0-0	0-1	6	7	13	4	6	2	1	4	0	26
0	DORITY, LaVonte g	9-18	1-2	2-2	2	2	4	2	21	1	4	0	2	32
15	WILLIAMS, Lexus g	0-4	0-2	1-2	0	5	5	0	- 1	2	3	0	1	23
00	COLEMAN, Jordan	1-8	0-1	6-8	3	0	3	2	8	2	-1	0	0	30
0	S CAPOBIANCO, Bobby	5-7	1-2	3-5	4	4	8	5	14	0	3	2	1	27
1	1 YEO, Clay	0-0	0-0	0-0	0	0	0	0	0	0	0	0	0	3
14	FERNANDEZ, Vashil	0-3	0-0	0-0	- 1	4	5	2	0	0	1	- 1	0	10
	Team				3	3	6							
	Totals	22-58	4-14	17-25	20	33	53	19	65	9	17	8	4	200
	3FG % 1st Half: 2-7 28.6% 2r	id half: 2	-32 40.6 -7 28.6 -10 70.6	5% Gar	me:	22-58 4-14 17-25	2	7.9% 8.6% 8.0%						Deadball Rebounds 3

Score by periods	1st	2nd	Total
Saint Louis	39	28	67
Valparaiso	30	35	65

Last FG - SLU 2nd-00:00, VALPO 2nd-00:05.

Points SLU VALPO	In Paint 34 34	Off T/O 15 8	2nd Chance 9 20	Fast Break 7 4	Bench 19 22
	Sco	re tied -	1 time.		

Game #14 Sunday, Dec. 22, 2013 UCF 90, Valpo 62

Official Basketball Box Score -- Game Totals -- Final Statistics Valparaiso vs UCF 12/22/13 2:30 p.m. at Orlando, Fla. (CFE Arena)

Valparaiso 62 • 8-6

			Total	3-Ptr			ooun	ds .							
**	Player		FG-FGA	FG-FGA	FT-FTA	Off	Def	Tot	PF	TP	Α	TO	Blk	Stl	Min
23	ADEKOYA, Jubril	f	4-5	1-1	2-2	0	3	3	4	11	0	0	0	0	18
25	PETERS, Alec	f	1-8	1-5	0-0	1	4	5	3	3	0	6	0	0	22
10	GUEYE, Moussa	c	0-0	0-0	0-0	0	0	0	3	0	0	2	1	0	18
00	CARTER, Keith	g	2-9	1-5	1-2	0	3	3	3	6	4	1	0	1	28
04	DORITY, LaVonte	q	5-9	2-5	2-2	0	2	2	1	14	2	3	0	1	24
02	COLEMAN, Jordan		3-7	1-2	2-2	2	0	2	2	9	1	1	1	0	21
05	CAPOBIANCO, Bobby		2-5	1-4	2-2	0	5	5	2	7	1	2	0	0	24
11	YEO, Clay		0-2	0-2	0-0	0	1	1	2	0	1	2	0	0	11
15	WILLIAMS, Lexus		0-1	0-1	1-2	0	1	1	1	1	1	0	0	0	16
21	FERNANDEZ, Vashil		1-1	0-0	3-5	1	0	1	3	5	0	0	0	0	12
22	DAVIDSON, Nick		1-2	1-2	0-0	0	0	0	0	3	0	0	0	0	3
32	CHADWICK, David		1-2	1-1	0-0	1	0	1	0	3	0	0	0	0	3
	Team					1	4	5							
	Totals		20-51	9-28	13-17	6	23	29	24	62	10	17	2	2	200
3FG	6 % 1st Half: 1-10 10.0%	2nc		-31 51.6 -18 44.4 -2 100	% Gan	ne: 2 ne: ! ne: 1	9-28	32	.2% .1% .5%						Deadba eboun: 3,1

		Total	3-Ptr		Re	bour	ıds							
22	Player	FG-FGA	FG-FGA	FT-FTA	Off	Def	Tot	PF	TP	A	TO	Blk	Stl	Min
01	SPURLOCK, Tristan	7-8	4-5	4-4	0	2	2	0	22	2	0	0	4	29
15	KARELL, Dylan	0-1	0-0	0-0	0	0	0	2	0	0	0	0	0	8
32	WILSON, Kasey	3-9	2-3	2-2	1	3	4	0	10	0	1	0	0	28
03	SYKES, Isaiah	4-9	0-1	2-6	3	4	7	4	10	2	1	0	1	21
11	NEWELL, Calvin	3-9	1-3	0-0	0	2	2	2	7	4	1	0	4	24
04	WALKER, Daiquan	1-5	0-2	1-2	0	1	1	0	3	2	1	1	0	17
05	McCRORY, Eugene	4-5	0-0	3-4	1	0	1	1	11	1	0	1	0	16
12	WILLIAMS, Matt	3-4	2-3	0-0	1	4	5	2	8	2	1	0	2	15
21	LANG, Isaac	0-0	0-0	0-0	0	0	0	0	0	0	0	0	0	3
22	GOODWIN, Brandon	4-6	1-1	3-5	1	6	7	0	12	3	0	0	0	20
24	HANEY, Steven	1-2	1-1	0-0	0	0	0	0	3	0	0	0	0	7
52	BLAIR, Staphon	1-2	0-0	2-2	1	2	3	3	4	0	3	1	1	12
	Team				1	1	2							
	Totals	31-60	11-19	17-25	9	25	34	14	90	16	8	3	12	200
3FG	% 1st Half: 8-12 66.7% 2r	d half:	7-31 54.8 3-7 42.9 3-16 62.5	9% Gar		31-60 11-19 17-25	57	.7% 1.9%						Deadbal lebound 4,1

cials: Duke Edsall, Kevin Mathis, Bill Jacobson hnical fouls: Valparaiso-None, UCF-WILSON, Kasev ndance: 4345 son Hewitt UCF Holiday Classic

Score by periods Last FG - VALPO 2nd-00:41, UCF 2nd-00:13. Largest lead - VALPO by 2 1st-20:00, UCF by 33 2nd-08:44.

| In Off 2nd Fast | Points | Paint T/O Chance Break Benci | VALPO | 22 | 4 | 2 | 2 | 28 | UCF | 34 | 21 | 15 | 8 | 41 | Score tied - 1 time. Lead changed - 5 times

Game #12 Saturday, Dec. 14, 2013 Valpo 80, Loyola Marymount 73

Official Basketball Box Score – Game Totals – Fin al Statistics Loyola Marymount vs Valparaiso 12/14/13 1:05 p.m. at Valparaiso, Ind. (ARC)

Loyola	Marymount	73	•	6
--------	-----------	----	---	---

			I Utai	3-1 11		110	oouii	us .							
aa	Player		FG-FGA	FG-FGA	FT-FTA	Off	Def	Tot	PF	TP	Α	TO	Blk	Sti	Min
02	BLACKWELL, CJ	f	2-4	0-1	0-0	2	0	2	0	4	0	0	1	0	24
10	DICKINSON, Ben	f	3-4	0-0	1-1	- 1	- 1	2	4	7	0	1	0	- 1	13
32	LEVIN, Gabe	f	4-12	0-0	3-4	2	2	4	4	11	2	5	2	-1	32
01	PAYNE, Evan	g	2-8	0-2	8-11	3	- 1	4	4	12	1	3	1	0	23
03	IRELAND, Anthony	g	6-18	1-6	5-6	2	2	4	2	18	8	2	0	2	38
11	STOVER, Nick		1-1	0-0	0-0	-1	3	4	4	2	1	0	0	1	13
15	OSBORNE, Alex		3-6	0-0	2-6	2	4	6	3	8	0	1	0	0	18
23	FLINT, Chase		1-2	1-1	0-0	- 1	3	4	2	3	2	0	1	0	21
42	MORNAR, Marin		4-4	0-0	0-0	1	- 1	2	3	8	0	1	1	0	18
	Team					4	2	6							
	Totals		26-59	2-10	19-28	19	19	38	26	73	14	13	6	5	200
3	FG % 1st Half: 14-31 45.29 FG % 1st Half: 1-4 25.09 FT % 1st Half: 10-12 83.39	6 2	nd half: 1	1-28 42. 1-6 16. -16 56.	7% Gar	me:	26-59 2-10 19-28	2	4.1% 0.0% 7.9%						Deadball lebounds 4

Valparaiso 80 • 7-5

			Total	3-Ptr		Re	boun	ds							
aa	Player		FG-FGA	FG-FGA	FT-FTA	Off	Def	Tot	PF	TP	A	TO	Blk	Sti	Min
25	PETERS, Alec	f	9-16	4-7	8-9	2	6	8	2	30	2	3	0	1	36
10	GUEYE, Moussa	С	2-4	0-0	2-2	6	2	8	4	6	0	2	2	0	16
02	COLEMAN, Jordan	g	3-9	0-2	6-7	3	- 1	4	3	12	2	1	0	- 1	28
04	DORITY, LaVonte	g	2-12	1-5	5-5	0	2	2	0	10	3	2	1	0	34
11	YEO, Clay	g	0-1	0-0	2-2	0	0	0	2	2	3	1	0	- 1	12
06	CAPOBIANCO, Bobby		2-6	1-2	2-4	4	- 1	5	5	7	1	2	0	-1	20
14	FERNANDEZ, Vashil		2-2	0-0	0-0	1	2	3	2	4	0	1	1	- 1	20
15	WILLIAMS, Lexus		0-3	0-1	2-2	1	- 1	2	1	2	1	1	1	0	13
22	DAVIDSON, Nick		0-1	0-0	0-0	0	0	0	0	0	0	0	0	0	2
23	ADEKOYA, Jubril		1-1	0-0	5-10	0	0	0	1	7	1	0	0	2	17
32	CHADWICK, David		0-0	0-0	0-0	0	0	0	0	0	0	0	0	0	2
	Team					3	4	7							
	Totals		21-55	6-17	32-41	20	19	39	20	80	13	13	5	7	200
3	FG % 1st Half: 8-32 25.0% FG % 1st Half: 2-9 22.2% FT % 1st Half: 11-13 84.6%	21	d half: 4	I-23 56. I-8 50. I-28 75.	0% Gar	me:	21-55 6-17 32-41	3	8.2% 5.3% 8.0%						Deadball Rebounds 4

Score by periods	1st	2nd	Total
Loyola Marymount	39	34	73
Valparaiso	29	51	80

Loyola Marymount	39	34	73
Valparaiso	29	51	80
Last FG - LMU 2nd-00:01, VALPO 2nd-	03-54		
LIBET G - LING ENG GOOD, WHEN GENERAL			

Game #15 Sunday, Dec. 29, 2013 ETSU 73, Valpo 62

Official Basketball Box Score -- Game Totals -- Final Statistics Valparaiso vs ETSU 12/29/13 4:00pm at MSHA Athletic Center (Johnson City, TN)

Valparaiso 62 • 8-7

			Total	3-Ptr		Rel	oun	ds							
00	Player		FG-FGA	FG-FGA	FT-FTA	Off	Def	Tot	PF	TP	Α	TO	Blk	Stl	Min
23	ADEKOYA, Jubril	f	2-3	0-0	0-0	1	5	6	1	4	0	3	0	0	18
25	PETERS, Alec	f	3-10	1-5	6-8	2	7	9	2	13	2	5	0	2	31
10	GUEYE, Moussa	С	0-0	0-0	0-0	2	0	2	2	0	0	3	1	0	6
00	CARTER, Keith	g	2-3	1-1	0-0	0	2	2	4	5	0	3	0	0	14
04	DORITY, LaVonte	g	5-12	1-6	3-3	0	3	3	3	14	2	2	0	0	38
02	COLEMAN, Jordan		1-3	0-2	3-5	1	2	3	2	5	0	2	1	2	15
05	CAPOBIANCO, Bobby		1-2	0-0	0-0	0	0	0	2	2	0	2	1	0	13
14	FERNANDEZ, Vashil		5-9	0-0	0-0	8	6	14	2	10	0	0	3	0	31
15	WILLIAMS, Lexus		3-11	1-5	0-0	0	2	2	4	7	5	2	0	0	26
32	CHADWICK, David		1-3	0-0	0-0	1	2	3	1	2	1	0	0	1	8
	Team					1	0	1				2			
	Totals		23-56	4-19	12-16	16	29	45	23	62	10	24	6	5	200
3FG	% 1st Half: 1-8 12.5%	2nd		11 27.3	1% Gan		4-19	21	.1%						Deadball ebounds
FI	% 1st Half: 4-6 66.7%	2no	half: 8-	10 80.0	1% Gan	ne: 1	2-16	75	.0%						1

ETSU 73 • 7-6

			. 1000	3-1-0		IVE	ooui	ius .							
22	Player		FG-FGA	FG-FGA	FT-FTA	Off	Def	Tot	PF	TP	Α	TO	Blk	Stl	Min
13	MERRIWEATHER, A.J.	f	3-8	0-1	3-4	2	1	3	1	9	0	3	0	5	31
20	HARRIS, Hunter	f	1-2	0-0	0-0	1	7	8	2	2	1	0	5	2	30
35	GADSDEN-GILLIARD, K	f	5-12	3-4	0-0	0	3	3	5	13	2	2	1	2	30
01	McCLAIN, Petey	g	1-1	0-0	2-5	1	4	5	3	4	5	1	0	1	18
04	REMBERT, Rashawn	g	3-8	3-7	7-8	1	0	1	2	16	1	1	0	0	37
05	RILEY, Jalen		5-15	2-4	7-8	0	0	0	3	19	1	2	0	4	21
15	WILSON, Lester		4-10	2-5	0-0	1	1	2	0	10	0	0	0	0	19
34	PODERIS, Lukas		0-1	0-0	0-0	0	3	3	3	0	1	0	1	0	14
	Team					2	1	3							
	Totals		22-57	10-21	19-25	8	20	28	19	73	11	9	7	14	200
3FG	6 % 1st Half: 6-12 50.0%	2nc	half: 4	-29 34.5 -9 44.4 -11 63.6	% Gan	ne: i	10-21	47	.6%						Deadball ebounds 4

Officials: Pat Adams, Alfred Smith, Brian Shay Technical fouls: Valparaiso-None. ETSU-None. Attendance: 2462

Score by periods	1st	2nd	Total
Valparaiso	21	41	62
ETSU	42	31	73

Game #13 Saturday, Dec. 21, 2013 Valpo 89, Southeastern 46

Official Basketball Box Score -- Game Totals -- Final Statistics Southeastern vs Valparaiso 12/21/13 6:30 p.m. at Orlando, Fla. (CFE Arena)

Southeastern 46

		Tota	I 3-Ptr		Rel	boun	ds							
**	Player	FG-F0	A FG-FGA	FT-FTA	Off	Def	Tot	PF	TP	Α	TO	Blk	StI	Min
21	Moore, Brandon 1	2-13	3 1-6	0-0	3	6	9	1	5	0	3	0	1	28
32	Mitchell, Timothy	5-13	3 0-0	5-7	3	4	7	2	15	0	1	3	0	28
03	Thomas, Dana	2-6		1-4	2	4	6	2	5	3	2	1	1	26
12	Wilcox, Deshawn	0-4		0-0	0	1	1	1	0	0	2	0	1	21
33	Hodges, Jake	2-7	1-2	0-0	0	1	1	0	5	0	1	0	2	21
01	Johnson, Dwayne	1-7	0-0	0-3	0	0	0	1	2	0	2	0	0	16
05	Talley, Jordan	0-4	0-2	4-6	0	1	1	2	4	1	0	0	0	21
10	Royal, Amir	3-4		1-3	0	2	2	0	7	0	4	1	1	16
20	Konieczny, Caleb	1-2	1-2	0-0	0	1	1	1	3	0	0	0	0	14
34	Little, Joe	0-0	0-0	0-0	1	1	2	0	0	1	0	1	0	9
	Team				4	1	5							
	Totals	16-6	0 3-15	11-23	13	22	35	10	46	5	15	6	6	200
3FG	% 1st Half: 2-8 25.0% 2r	id half: id half: id half:	9-27 33. 1-7 14. 7-15 46.	3% Gar	ne: ! ne: ne: !	3-15	20	i.7% 1.0% 1.8%						Deadba eboun 6

Valnaraiso 89 • 8-5

			Total	3-Ptr		Re	ooun	ıds							
::	Player		FG-FGA	FG-FGA	FT-FTA	Off	Def	Tot	PF	TP	Α	TO	Blk	Stl	Min
23	ADEKOYA, Jubril	f	3-4	0-1	0-0	0	2	2	3	6	2	2	0	0	21
25	PETERS, Alec	f	6-9	4-5	0-0	1	3	4	1	16	2	0	0	2	16
10	GUEYE, Moussa	С	1-1	0-0	2-2	0	4	4	3	4	1	3	3	2	13
00	CARTER, Keith	q	3-5	2-3	0-0	0	3	3	1	8	5	3	0	2	18
04	DORITY, LaVonte	9	7-9	4-5	0-0	1	1	2	1	18	3	2	0	0	17
02	COLEMAN, Jordan		1-7	0-1	3-4	1	1	2	1	5	2	1	1	0	18
05	CAPOBIANCO, Bobby		2-5	2-2	0-0	0	5	5	1	6	3	1	0	1	17
11	YEO, Clay		2-5	1-2	2-2	0	2	2	1	7	2	1	0	2	18
14	FERNANDEZ, Vashil		3-4	0-0	1-2	2	5	7	4	7	0	0	3	0	22
15	WILLIAMS, Lexus		2-4	1-2	0-0	0	1	1	4	5	1	2	0	1	15
22	DAVIDSON, Nick		0-2	0-1	0-0	0	2	2	1	0	2	1	0	2	12
32	CHADWICK, David		3-5	1-2	0-0	1	4	5	0	7	0	0	1	0	13
	Team					1	4	5							
	Totals	٦	33-60	15-24	8-10	7	37	44	21	89	23	16	8	12	200

FG % 1st Half: 18-27 66.7% 2nd half: 15-33 45.5% Game: 33-60 55.0% 3FG % 1st Half: 10-13 76.9% 2nd half: 5-11 45.5% Game: 15-24 62.5% FT % 1st Half: 2-2 100.0 2nd half: 6-8 75.0% Game: 8-10 80.0% Officials: Steve Pyatt, Kevin Mathis, Bill Jacobson Technical fouls: Southeastern-None. Valparaiso-None Attendance: 364 Jackson Hewitt UCF Holiday Classic Exhibition for Southeastern

core by periods	1st	2nd	Total		In	Off	2nd
outheastern	20	26	46	Points SFII	Paint 22	T/O	Chano
'alparaiso	48	41	89	VALPO	28	13	4
st FG - SEU 2nd-00:24, VALPO	2nd-01:	24.			Sci	re tied	- 0 time

Game #16 Thursday, Jan. 2, 2014 **Valpo 87, UIC 72**

cial Basketball Box Score -- Game Totals -- Fin al Statistics

UIC vs Valparaiso 01/02/14 7:05 p.m. at Valparaiso, Ind. (ARC)

UIC 72 • 5-10 (0-1)

			Total	3-Ptr		Re	boun	ds							
22	Player		FG-FGA	FG-FGA	FT-FTA	Off	Def	Tot	PF	TP	Α	TO	Blk	Stl	Min
11	BIRT, Pat	f	1-4	0-0	2-2	0	0	0	1	4	2	1	0	- 1	20
13	HUMES, Hayden	f	5-9	2-5	0-0	0	2	2	4	12	- 1	3	0	0	31
15	HARKS, Jordan	f	4-6	0-0	1-4	2	6	8	4	9	2	1	0	- 1	21
10	BROWN, Marc	g	7-13	0-1	5-5	3	3	6	- 1	19	3	3	0	0	35
45	BARLOW, Kelsey	g	5-14	2-7	1-5	0	3	3	3	13	4	2	0	3	34
02	SNIDER, Gabe		2-3	2-2	0-0	0	- 1	- 1	4	6	- 1	0	0	- 1	17
23	PARKER, Jay		0-0	0-0	0-0	0	- 1	- 1	2	0	2	1	0	0	6
33	FELLS, Ahman		1-2	0-0	1-2	3	0	3	0	3	0	0	0	0	8
34	McGUIRE, Markese		0-0	0-0	0-0	0	0	0	- 1	0	0	0	0	0	9
40	WIEGAND, Jake		3-4	0-0	0-1	0	2	2	3	6	0	0	0	- 1	16
44	SIMONTON, Will		0-0	0-0	0-0	0	- 1	- 1	3	0	0	0	0	0	3
	Team					1	2	3							
	Totals		28-55	6-15	10-19	9	21	30	26	72	15	11	0	7	200
	FG % 1st Half: 15-29 51.7%			3-26 50.			28-55		0.9%						Deadball
	3FG % 1st Half: 5-8 62.5% FT % 1st Half: 5-7 71.4%			1-7 14.3 -12 41.3			6-15		0.0%					F	Rebounds 3

Valparaiso 87 • 9-7 (1-0)

ø	Player		FG-FGA	FG-FGA	FT-FTA	Off	Def	Tot	PF	TP	Α	TO	Blk	Sti	Min
02	COLEMAN, Jordan	f	4-7	1-2	4-4	2	4	6	2	13	3	0	1	0	26
25	PETERS, Alec	f	3-6	2-5	1-2	0	4	4	0	9	0	3	0	-1	29
14	FERNANDEZ, Vashil	С	2-3	0-0	0-7	1	2	3	2	4	0	0	2	1	16
04	DORITY, LaVonte	g	3-10	2-4	6-7	0	3	3	2	14	6	2	0	0	36
15	WILLIAMS, Lexus	g	4-7	2-3	1-2	0	- 1	- 1	3	11	3	0	0	1	22
00	CARTER, Keith		7-8	2-3	3-7	1	- 1	2	2	19	0	0	0	2	24
05	CAPOBIANCO, Bobby		1-2	0-0	5-6	1	4	5	2	7	0	- 1	- 1	0	17
10	GUEYE, Moussa		1-1	0-0	0-0	1	2	3	1	2	0	3	0	0	7
2	DAVIDSON, Nick		0-0	0-0	0-0	0	0	0	0	0	0	0	0	0	- 1
23	ADEKOYA, Jubril		2-3	1-1	3-6	1	3	4	4	8	2	2	- 1	-1	22
	Team					1	0	- 1							
_	Totals		27-47	10-18	23-41	8	24	32	18	87	14	11	5	6	200
	FG % 1st Half: 12-25 48.0% 3FG % 1st Half: 4-10 40.0%			i-22 68.:			27-47 10-18		7.4% 5.6%						Deadbal
	FT % 1st Half: 4-9 44.4%	21	nd half: 19	-32 59.	1% Gar	me:	23-41	5	6.1%						9

Score by periods	1st	2nd	Total
UIC	40	32	72
Valparaiso	32	55	87

Last FG - UIC 2nd-00:20, VALPO 2nd-01:35. Largest lead - UIC by 8 1st-00:04, VALPO by 17 2nd-00:43.





Men's Basketball Game Notes

Contact: AARON LEAVITT Aaron.Leavitt@valpo.edu

Office: 219.464.6953 Cell: 219.476.6680 www.valpoathletics.com

Valpo Sports Media Relations Athletics-Recreation Center 1009 Union Street Valparaiso IN 46383

Game #17 Saturday, Jan. 4, 2014 Oakland 75, Valpo 70

Official Basketball Box Score -- Game Totals -- Fin al Statistics Valparaiso vs Oakland
01/04/14 6:00 p.m. at Rochester, Mich. (Ath. Center O'rena)

Valparaiso 70 • 9-8, 1-1 HL

		IUldi	3-FII		Reboullus									
Player		FG-FGA	FG-FGA	FT-FTA	Off	Def	Tot	PF	TP	Α	TO	Blk	Stl	Min
FERNANDEZ, Vashil	f	0-0	0-0	0-2	1	4	5	1	0	0	1	3	0	15
PETERS, Alec	f	6-9	0-3	0-0	1	1	2	3	12	0	2	1	0	29
COLEMAN, Jordan	g	3-6	1-3	5-5	1	1	2	4	12	3	- 1	0	0	27
DORITY, LaVonte	g	6-13	4-7	4-6	0	1	- 1	4	20	5	- 1	0	0	37
WILLIAMS, Lexus	g	4-6	3-4	0-0	0	1	- 1	3	11	-1	2	0	0	19
CARTER, Keith		4-11	2-5	0-0	0			0	10	-1	2	0	1	25
CAPOBIANCO, Bobby		0-1	0-1	0-0	0	2	2	2	0	1	0	0	0	12
GUEYE, Moussa		1-2	0-0	1-3	3	8	11	4	3	0	2	2	0	20
ADEKOYA, Jubril		0-0	0-0	2-2	0	0	0	2	2	-1	- 1	0	4	16
Team					0	3	3							
Totals		24-48	10-23	12-18	6	26	32	23	70	12	12	6	5	200
FG % 1st Half: 15-28 53.6% 2nd half: 9-20 45.0% Game: 24-48 50.0% 3FG % 1st Half: 6-14 42.9% 2nd half: 4-9 44.4% Game: 10-23 43.5% FT % 1st Half: 8-9 88.9% 2nd half: 4-9 44.4% Game: 12-18 66.7%										Deadball debounds 4				
	FERNANDEZ, Vashil PETERS, Alec COLEMAN, Jordan DORITY, Lal Vonte WILLIAMS, Leus CARTER, Keith CAPOBIANCO, Bobby GUFYE, Moussa ADEKOYA, Jubril Team Totals F6 % tal Half: 15-28 \$3.8%, \$1.544 \$4.29%	FERNANDEZ, Vashil f PETERS, Alee C OLEMAN, Jordan g DORITY, LaVonte g WILLIAMS, Lexus g CARTER, Keilth CAPOBIANCO, Bobby GUPYE, Moussa ADEKOYA, Jubril Team Totals F6 % 1st Half: 15-28 53.8% 2976 % 1st Half: 614 42.9% 29	Player	Player FG-FGA F	Player FG-FGA FG-FGA FG-FGA FF-FA FF-FA FG-FGA FG-	Player FGFGA FGFGA FT-FTA Off FFRNANDEZ, Vashil	Player	Player FG-FGA FG-FGA FF-FTA Of Dot Total	Player FoFACA FoFACA T-FTA Off Def Tot PFFERNANDEZ, Vashil f 0-0 0-0 0-2 1 4 5 1	Player FGFGA FGFGA FGFTA Off Def Tot PF TP	Player G-FCA FC-FCA FT-FTA Off Def Tot PF TP A FERNANDEZ, Vashii f 0-0 0-0 0-2 1 4 5 1 0 0 0 0 0-2 1 4 5 1 0 0 0 0 0 0 0 1 1	Player FG-FGA FG-FGA FT-FA Of Dof 10 FT FT A TOF FF A TOF A TOF FF A TOF A T	Player ForeA ForeA ForeA TestA Off Del Tol PF TP A TO Bix FERNANDEZ, Vashil f 0-0 0-0 0-2 1 4 5 1 0 0 1 3 PETERS, Alec f 6-9 0-3 0-0 1 1 2 3 12 0 2 1 COLEMAN, Jordan g 3-6 13 5-5 1 1 2 4 12 3 1 0 0 DRITY, LaVorite g 6-13 4-7 4-6 0 1 1 4 12 5 1 0 0 VILLIAMS, Lexus g 4-6 4-10 0 0 1 1 3 11 1 2 0 CAPTER, Kelth 4-11 2-5 0-0 0 5 5 0 10 1 2 0 0 0 0 0 0 2 2 2	Pigyer G-FCA FC-FCA FT-FTA Off Def Tet PF TP A TO 8 lbc Stl FERNANDEZ, Vashii F G-PCA FT-FTA Off Def Tet PF TP A TO 8 lbc Stl FERNANDEZ, Vashii F G-PCA FT-FTA Off Def Tet PF TP A TO 8 lbc Stl FERNANDEZ, Vashii F G-PCA FT-FTA Off Def Tet PF TP A TO 8 lbc Stl

Oakland 75 • 6-11, 1-1 HL

			lutai	3-FII	Repoullus										
##	Player		FG-FGA	FG-FGA	FT-FTA	Off	Def	Tot	PF	TP	Α	TO	Blk	Stl	Min
23	McCUNE, Tommie	f	3-5	0-1	2-2	2	3	5	2	8	0	0	1	0	15
42	PETROS, Corey	f	4-14	0-0	1-4	5	3	8	4	9	2	1	0	0	38
03	BADER, Travis	g	6-12	5-10	3-3	0	3	3	1	20	0	2	0	0	40
10	MONDY, Duke	g	8-12	4-4	4-8	1	3	4	4	24	3	0	0	2	37
20	FELDER, Kahlil	g	1-4	0-1	3-4	0	- 1	- 1	1	5	5	0	0	0	23
02	WILLIAMS, Dante		1-4	0-2	4-6	1	3	4	1	6	4	- 1	0	2	27
13	BAENZIGER, Mitch		1-3	1-3	0-0	0	3	3	2	3	2	- 1	0	0	17
15	NEELY II, Lloyd		0-0	0-0	0-0	0	1	- 1	2	0	0	1	0	0	3
	Team					0	0	0							
	Totals		24-54	10-21	17-27	9	20	29	17	75	16	6	1	4	200
	EG % 1st Half 13-26 50.0%			I-28 39:			24-54								
	FG % 1st Half: 13-26 50.0% 3FG % 1st Half: 4-8 50.0%			I-28 39. -13 46.			24-54 10-21		4.4% 7.6%						Deadball Rebounds
	FT % 1st Half: 4-8 50.0%			-13 46. I-23 60.			10-21 17-27		3.0%						5

Score by periods	1st	2nd	Total		In	Off	2nd	Fa
Valparaiso	44	26	70	Points VALPO	Paint 20	T/O	Chance	Bre
Oakland	33	42	75	OAK	14	8	10	0

Game #20 Saturday, Jan. 18, 2014 Valpo 75, Milwaukee 62

Official Basketball Box Score – Game Totals – Fin al Statistics Milwaukee vs Valnaraiso

Total 3-Ptr

Milwaukee vs Valparaiso 01/18/14 1:00 p.m. at Valparaiso, Ind. (ARC)

Milwaukee 62 • 13-7 (3-3)

201	Player	F	3-FGA	FG-FGA	FT-FTA	Off	Def	Tot	PF	TP	A	TO	Blk	Sti	Min
03	KELM, Kyle	Т	3-7	0-3	3-3	0	0	0	2	9	3	2	0	1	27
31	TIBY, Matt	1	7-12	2-5	6-10	2	6	8	4	22	2	0	0	0	32
34	ARIANS, Austin	1	3-12	2-7	0-0	1	3	4	3	8	1	0	0	1	38
01	AARON, Jordan	۱ ا	4-10	2-4	3-4	1	2	3	3	13	1	1	0	2	35
25	MCWHORTER, Steve	3	2-8	0-4	3-4	1	5	6	3	7	5	3	0	2	38
04	MOORE, Malcolm		0-5	0-2	1-2	0	1	- 1	1	- 1	0	1	0	0	12
05	WICHMANN, Cody		1-5	0-4	0-0	1	1	2	2	2	0	0	0	1	11
23	PANOSKE, J.J.		0-2	0-2	0-0	0	0	0	0	0	2	0	0	0	5
30	LYLE, JeVon		0-1	0-0	0-0	0	0	0	0	0	0	0	0	0	2
	Team					3	3	6							
	Totals	2	20-62	6-31	16-23	9	21	30	18	62	14	7	0	7	200
FG % 1st Half: 11-31 35.5% 2nd half: 9-31 29.0% Game: 20-62 32.3% Deadball															

Valparaiso 75 • 11-9 (3-2)

				rotai	3-PIF		RE	boun	us .							
	w	Player		FG-FGA	FG-FGA	FT-FTA	Off	Def	Tot	PF	TP	A	TO	Blk	Stl	Min
2	3	ADEKOYA, Jubril	f	0-2	0-1	0-0	0	5	5	4	0	2	3	0	0	20
2	5	PETERS, Alec	f	2-7	0-1	0-0	2	4	6	2	4	1	2	0	0	26
- 1	4	FERNANDEZ, Vashil	С	2-4	0-0	3-4	1	5	6	4	7	1	0	2	0	22
0	14	DORITY, LaVonte	g	9-16	5-10	4-4	1	4	5	2	27	0	0	0	2	35
- 1	5	WILLIAMS, Lexus	g	2-7	1-3	7-8	0	4	4	1	12	2	2	0	1	21
0	0	CARTER, Keith		3-3	2-2	2-2	0	3	3	5	10	5	1	1	0	18
0	12	COLEMAN, Jordan		3-4	0-1	2-3	0	- 1	1	1	8	0	1	0	0	20
0	15	CAPOBIANCO, Bobby		0-4	0-4	3-4	1	3	4	1	3	1	1	0	1	21
- 1	0	GUEYE, Moussa		2-6	0-0	0-0	5	7	12	3	4	0	4	2	0	17
		Team					0	_1	1				1			
		Totals		23-53	8-22	21-25	10	37	47	23	75	12	15	5	4	200
	3	FG % 1st Half: 16-28 57.1% FG % 1st Half: 5-13 38.5% FT % 1st Half: 3-4 75.0%	2r	id half: 3	-25 28. I-9 33. I-21 85.	3% Gar	me:	23-53 8-22 21-25	3	3.4% 6.4% 4.0%						Deadball Rebounds 3,1

Last FG - UWM 2nd-03:13, VALPO 2nd-02:37. Largest lead - UWM by 9 1st-13:02, VALPO by 15 2nd-01:39.

Game #18 Friday, Jan. 10, 2014 Wright State 62, Valpo 45

Official Basketball Box Score -- Game Totals -- Fin al Statistics Wright State vs Valparaiso 01/10/14 8:00 p.m. at Valparaiso, Ind. (ARC)

Wright Stat	e 62 • 1	0-8 (2-
-------------	----------	---------

			Total	3-Ptr Rebounds											
aa	Player		FG-FGA	FG-FGA	FT-FTA	Off	Def	Tot	PF	TP	Α	TO	Blk	Stl	Min
00	DAVIS, Steven	f	0-0	0-0	1-2	0	2	2	3	1	1	2	1	1	6
22	DARLING, Cole	f	4-14	1-2	0-0	3	2	5	5	9	0	0	1	2	22
23	PACHER, AJ	f	4-12	1-4	0-0	3	6	9	3	9	0	0	0	0	31
03	ARCENEAUX, Reggie	g	3-7	2-4	2-2	1	7	8	3	10	6	1	0	2	38
05	DIXON, Miles	g	4-12	0-2	4-4	0	2	2	2	12	1	0	1	0	35
04	YOUNG, Jerran		1-2	0-0	7-8	0	2	2	2	9	1	0	1	2	22
10	HOWELL, Mark		0-0	0-0	0-0	0	0	0	0	0	1	0	0	1	4
20	HOPKINS, Chrishawn		2-4	1-1	2-3	1	-1	2	1	7	1	1	0	0	34
44	SLEDGE, Tavares		1-2	1-1	2-2	0	2	2	2	5	0	0	0	0	8
	Team					2	-1	3							
	Totals		19-53	6-14	18-21	10	25	35	21	62	11	4	4	8	200
	FG % 1st Half: 13-27 48.1% 3FG % 1st Half: 3-5 60.0% FT % 1st Half: 8-9 88.9%	21	d half: 3	-26 23. I-9 33. I-12 83.	3% Gar	ne:	19-53 6-14 18-21	4	5.8% 2.9% 5.7%						Deadball Sebounds 2

Valnaraiso 45 • 9-9 (1-2)

aa	Player		FG-FGA	FG-FGA	FT-FTA	Off	Def	Tot	PF	TP	Α	TO	Blk	Stl	Min
25	PETERS, Alec	f	4-14	1-5	0-0	2	4	6	2	9	1	2	1	0	28
14	FERNANDEZ, Vashil	С	3-6	0-0	0-4	2	5	7	5	6	0	- 1	5	0	20
02	COLEMAN, Jordan	g	3-5	1-2	3-3	1	3	4	1	10	2	1	0	0	27
04	DORITY, LaVonte	g	1-4	0-0	4-4	1	0	1	0	6	2	2	0	0	32
15	WILLIAMS, Lexus	g	1-6	0-2	0-0	0	0	0	1	2	2	2	0	3	29
00	CARTER, Keith		1-4	1-2	2-3	0	- 1	- 1	2	5	2	- 1	0	1	23
05	CAPOBIANCO, Bobby		0-1	0-0	0-0	0	- 1	- 1	1	0	0	0	0	0	3
10	GUEYE, Moussa		2-4	0-0	3-4	0	7	7	5	7	0	3	1	0	16
11	YEO, Clay		0-2	0-0	0-0	0	0	0	2	0	0	- 1	0	0	2
23	ADEKOYA, Jubril		0-1	0-0	0-0	1	4	5	2	0	1	- 1	0	0	20
	Team					3	0	3							
	Totals		15-47	3-11	12-18	10	25	35	21	45	10	14	7	4	200
:	FG % 1st Half: 7-21 33.3% BFG % 1st Half: 1-2 50.0% FT % 1st Half: 7-7 100.0%	21	nd half: 2	-26 30.8 1-9 22.1 -11 45.5	2% Gar	me:	15-47 3-11 12-18	2	1.9% 7.3% 6.7%						Deadball Rebounds 3

Total 3-Ptr

Officials: Patrick Adams, Peter Juzenas, Jeffrey Smith Technical fouls: Wright State-None. Valparaiso-None. Attendance: 4117

Score by periods		2nd	Total
Wright State	37	25	62
Valparaiso	22	23	45

In Paint	T/O	2nd Chance	Fast Break	Bench
22	10	0	8	21
22	5	6	4	12
Sco	re tied -	2 times.		12
	22 22 Sco	Paint T/O 22 10 22 5 Score tied	Paint T/O Chance 22 10 0 22 5 6 Score tied - 2 times.	Paint T/O Chance Break 22 10 0 8 22 5 6 4

Last FG - WSU 2nd-03:13, VALPO 2nd-03:45. Largest lead - WSU by 17 1st-02:04, VALPO by 4 1st-17:54.

Game #21 Thursday, Jan. 23, 2014 Valpo 74, Youngstown State 71

Official Basketball Box Score – Game Totals – Fin al Statis Valparaiso vs Youngstown State 01/23/14 7:05 p.m. at Youngstown, Ohio (Beeghly Cen ter)

Valparaiso 74 • 12-9, 4-2 HL

Va	paraiso 74 • 12-9, 4-2 HL														
			Total	3-Ptr		Re	boun	ds							
źΰ	Player		FG-FGA	FG-FGA	FT-FTA	Off	Def	Tot	PF	TP	Α	TO	Blk	Sti	Min
23	ADEKOYA, Jubril	f	4-7	0-0	5-7	3	2	5	2	13	1	2	0	- 1	28
25	PETERS, Alec	f	4-10	1-7	0-0	2	5	7	3	9	0	- 1	0	0	25
14	FERNANDEZ, Vashil	С	0-0	0-0	0-0	0	5	5	5	0	0	0	2	- 1	20
04	DORITY, LaVonte	g	8-12	3-4	8-8	0	2	2	4	27	0	4	0	- 1	34
15	WILLIAMS, Lexus	g	1-6	0-1	0-0	-1	0	- 1	4	2	2	3	0	1	18
00	CARTER, Keith		3-6	0-1	2-3	1	0	- 1	3	8	1	1	0	- 1	18
02	COLEMAN, Jordan		0-3	0-0	2-2	1	2	3	0	2	0	1	0	0	20
05	CAPOBIANCO, Bobby		1-1	0-0	0-0	1	3	4	1	2	1	1	0	0	12
10	GUEYE, Moussa		3-6	0-0	5-5	3	3	6	2	11	1	1	0	- 1	20
11	YEO, Clay		0-1	0-0	0-0	0	- 1	- 1	1	0	1	0	0	0	5
	Team					0	0	0							
	Totals		24-52	4-13	22-25	12	23	35	25	74	7	14	2	6	200
3	FG % 1st Half: 9-26 34.6% FG % 1st Half: 1-4 25.0% FT % 1st Half: 8-9 88.9%	21	d half: 3	i-26 57. i-9 33. i-16 87.	3% Gar	me:	24-52 4-13 22-25	3	6.2% 0.8% 8.0%						Deadball Rebounds 1,1

Youngstown State 71 • 12-9, 3-3 HL

m	Player		FG-FGA	FG-FGA	FT-FTA	Off	Def	Tot	PF	TP	A	TO	Blk	Sti	Min
06	BELIN, Kamren	f	1-6	1-4	4-4	0	2	2	5	7	3	0	0	- 1	34
33	WEBER, Ryan	f	2-6	2-5	8-9	1	1	2	2	14	2	3	0	- 1	36
20	HAIN, Bobby	С	7-11	0-2	2-2	2	6	8	2	16	0	3	- 1	0	23
03	PERRY, Kendrick	g	6-13	1-3	2-8	- 1	3	4	4	15	3	1	0	2	39
11	COLE, DJ	g	3-8	1-2	5-5	0	1	- 1	4	12	3	2	0	- 1	37
02	STEWARD, Kyle		0-0	0-0	0-0	0	0	0	0	0	0	0	0	0	0+
04	AMIKER, Shawn		0-0	0-0	0-0	0	0	0	0	0	0	0	0	0	9
10	KEENE, Marcus		1-2	1-2	4-4	0	0	0	1	7	2	0	0	- 1	5
14	CHOJNACKI, Josh		0-0	0-0	0-0	0	1	- 1	2	0	0	0	0	0	17
34	PODOLSKY, Mike		0-0	0-0	0-0	0	0	0	0	0	0	0	0	0	0+
	Team					0	2	2							
	Totals		20-46	6-18	25-32	4	16	20	20	71	13	9	1	6	200
	FG % 1st Half: 11-23 47.8% FG % 1st Half: 4-8 50.0%			-23 39. -10 20.			20-46 6-18		3.5%						Deadball Rebounds
	ET 9/ 1ct Holf: 10.12 76.09/		d holf 15				25 22		0 10/						5.2

Game #19 Wednesday, Jan. 15, 2014 Valpo 78, Detroit 70

Official Basketball Box Score -- Game Totals -- Fin al Statistics Valparaiso vs Detroit 01/15/14 7:00 pm at Detroit, Mich. (Calihan Hall)

Valparaiso 78 • 10-9 (2-2 HL)

			Total	3-Ptr		Re	boun	ds							
au	Player		FG-FGA	FG-FGA	FT-FTA	Off	Def	Tot	PF	TP	Α	ТО	Blk	Sti	Min
14	FERNANDEZ, Vashil	f	3-4	0-0	2-3	1	4	5	5	8	1	1	1	0	25
23	ADEKOYA, Jubril	f	4-5	0-1	3-3	2	7	9	3	11	2	- 1	0	1	34
25	PETERS, Alec	f	0-4	0-2	0-0	0	1	1	1	0	3	2	0	0	25
04	DORITY, LaVonte	g	3-8	1-4	13-16	0	1	1	3	20	0	4	0	0	31
15	WILLIAMS, Lexus	g	5-7	2-3	10-12	1	3	4	1	22	4	4	0	-1	30
00	CARTER, Keith		0-1	0-1	0-0	0	3	3	2	0	0	4	0	0	8
05	CAPOBIANCO, Bobby		1-3	0-1	8-10	1	2	3	1	10	0	0	0	- 1	21
10	GUEYE, Moussa		1-2	0-0	0-0	2	4	6	2	2	0	2	1	0	15
11	YEO, Clay		2-5	1-2	0-0	1	1	2	1	5	0	- 1	0	-1	11
	Team					0	2	2							
	Totals		19-39	4-14	36-44	8	28	36	19	78	10	19	2	4	200
	FG % 1st Half: 8-20 40.0% FG % 1st Half: 1-7 14.3% FT % 1st Half: 13-13 100.0%	21	d half: 3	-19 57: 1-7 42: 1-31 74:	9% Ga	me:	19-39 4-14 36-44	2	8.7% 8.6% 1.8%						Deadba debound 4,1

Detroit 70 • 8-11 (1-3 HL)

			Total	3-Ptr		Re	boun	ds							
au	Player		FG-FGA	FG-FGA	FT-FTA	Off	Def	Tot	PF	TP	Α	TO	Blk	Sti	Min
02	HOWARD JR., Juwan	f	13-23	3-6	6-9	1	3	4	2	35	4	2	0	0	35
33	BRUINSMA, Evan	f	2-6	0-2	6-6	0	2	2	4	10	- 1	3	0	4	29
15	NJOKU, Ugochukwu	С	0-1	0-0	0-0	4	1	5	5	0	0	1	1	-1	16
11	WILLIAMS, Jarod	g	1-6	0-1	0-0	1	1	2	3	2	5	-1	0	1	22
23	BRUNDIDGE, Carlton	g	0-4	0-2	0-0	0	2	2	2	0	- 1	0	0	-1	21
01	WILSON, Anton		1-10	0-8	3-5	1	5	6	5	5	0	2	0	1	28
04	ONWENU, Patrick		1-1	0-0	0-0	1	0	1	2	2	0	1	2	0	14
05	GRANT, Matthew		5-11	4-9	0-0	2	0	2	3	14	0	0	0	2	24
21	LIPPERT, Jermaine		1-1	0-0	0-0	1	0	1	2	2	- 1	1	1	1	11
	Team					1	1	2							
	Totals		24-63	7-28	15-20	12	15	27	28	70	12	11	4	11	200
	FG % 1st Half: 11-31 35.5% 3FG % 1st Half: 5-16 31.3% FT % 1st Half: 4-5 80.0%	21	nd half: 2	1-32 40.0 -12 16.1 1-15 73.1	°% Gar	me:	24-63 7-28 15-20	2	8.1% 5.0% 5.0%						Deadball ebounds 3,1

Score by periods	1st	2nd	Tota
Valparaiso	30	48	78
Detroit	31	39	70

Game #22 Saturday, Jan. 25, 2014 Cleveland State 69, Valpo 50

Official Basketball Box Score -- Game Totals -- Fin al Statistic Valparaiso vs Cleveland State 1/25/14 2:00 p.m. at Cleveland, Ohio - Wolstein Cen ter

Valnaraiso 50 • 12-10 4-3 HI

			Total	3-Ptr		Re	boun	ds							
##	Player		FG-FGA	FG-FGA	FT-FTA	Off	Def	Tot	PF	TP	Α	то	Blk	Stl	Min
14	FERNANDEZ, Vashil	f	1-2	0-0	0-0	2	4	6	2	2	0	3	2	0	29
23	ADEKOYA, Jubril	f	0-7	0-2	3-6	2	5	7	1	3	2	3	- 1	2	26
25	PETERS, Alec	f	3-7	2-6	2-2	1	0	- 1	1	10	1	1	0	- 1	26
04	DORITY, LaVonte	g	4-8	2-3	0-0	0	1	- 1	1	10	1	- 1	- 1	0	22
15	WILLIAMS, Lexus	g	1-4	1-2	0-0	- 1	1	2	2	3	3	- 1	0	0	20
00	CARTER, Keith		0-1	0-1	3-3	0	0	0	2	3	2	1	- 1	- 1	17
02	COLEMAN, Jordan		2-4	1-2	1-2	0	3	3	0	6	0	0	0	1	15
05	CAPOBIANCO, Bobby		0-2	0-1	0-0	0	0	0	0	0	0	0	0	0	9
10	GUEYE, Moussa		0-1	0-0	1-2	0	0	0	2	1	0	4	1	0	7
11	YEO, Clay		3-4	2-2	0-0	- 1	- 1	2	2	8	- 1	0	0	0	16
22	DAVIDSON, Nick		2-3	0-0	0-0	- 1	0	- 1	0	4	0	0	0	0	4
32	CHADWICK, David		0-2	0-2	0-0	0	0	0	0	0	0	2	0	0	9
	Team					3	5	8							
	Totals		16-45	8-21	10-15	11	20	31	13	50	10	16	6	5	200
	FG % 1st Half: 5-24 20.8%			1-21 52			16-45		5.6%						Deadba
	FG % 1st Half: 3-10 30.0%			-11 45.			8-21		8.1%					F	Rebound
	FT % 1st Half: 7-11 63.6%	2r	nd half: 3	3-4 75.	0% Gar	ne:	10-15	6	6.7%						2,1

Cleveland State 69 • 13-9, 5-3 HL

##	Player		FG-FGA	FG-FGA	FT-FTA	Off	Def	Tot	PF	TP	Α	то	Blk	Stl	Min
15	GRADY, Anton	f	6-14	0-0	1-2	5	6	11	1	13	2	1	0	-1	31
21	MASON, Marlin	f	5-6	2-2	0-0	- 1	3	4	2	12	2	3	3	- 1	33
02	FORBES, Bryn	g	3-9	1-5	5-5	0	2	2	3	12	0	0	0	0	29
03	LEWIS, Trey	g	6-13	1-4	4-5	- 1	- 1	2	0	17	4	2	- 1	- 1	38
31	LEE, Charlie	g	1-3	0-0	2-2	0	2	2	3	4	4	1	0	- 1	31
04	LONG, Devon		0-1	0-0	0-0	- 1	- 1	2	3	0	0	0	0	0	5
05	DAUDA, Ismaila		0-0	0-0	0-0	0	0	0	0	0	0	0	0	0	4
20	VEIRA, Raphael		0-0	0-0	0-0	0	0	0	0	0	0	0	0	0	- 1
23	FIELDS, Khyler		0-0	0-0	0-0	0	0	0	0	0	0	0	0	0	- 1
33	FLANNIGAN, Demonte		0-0	0-0	0-0	0	0	0	0	0	0	0	0	0	3
35	HARRIS, Jon		4-9	3-6	0-0	0	4	4	1	11	2	0	2	- 1	24
	Team					2	2	4				- 1			
	Totals		25-55	7-17	12-14	10	21	31	13	69	14	8	6	5	200
	FG % 1st Half: 12-29 41.4% 3FG % 1st Half: 5-10 50.0% FT % 1st Half: 2-3 66.7%	21	nd half: 2	1-26 50.0 1-7 28.0 1-11 90.0	3% Gar	ne:	25-55 7-17 12-14	4	5.5% 1.2% 5.7%						Deadbal Sebound

Last FG - VALPO 2nd-01:14, CSU 2nd-01:34. Largest lead - VALPO by 5 1st-15:58, CSU by 22 2nd-03:02.



Men's Basketball Game Notes

Contact: AARON LEAVITT Aaron.Leavitt@valpo.edu

Office: 219.464.6953 Cell: 219.476.6680 www.valpoathletics.com

Valpo Sports Media Relations Athletics-Recreation Center 1009 Union Street Valparaiso IN 46383

Game #23 Wednesday, Jan. 29, 2014 Valpo 75, Green Bay 60

Official Basketball Box Score -- Game Totals -- Fin al Statistics Green Bay vs Valparaiso 01/29/14 7:05 p.m. at Valparaiso, Ind. (ARC)

Green Bay 60 • 17-4 (7-1)

			Total	3-Ptr		Rei	boun	ds .							
##	Player		FG-FGA	FG-FGA	FT-FTA	Off	Def	Tot	PF	TP	Α	TO	Blk	Stl	Min
04	FOUSE, Jordan	f	1-7	0-0	0-1	1	0	1	5	2	1	4	2	0	19
15	MAYS, Greg	f	4-6	0-0	0-0	3	4	7	2	8	0	- 1	2	3	29
12	LOVE, Carrington	g	2-7	0-3	2-5	0	3	3	0	6	1	0	0	2	28
24	SYKES, Keifer	g	5-13	0-2	9-12	1	0	- 1	1	19	6	5	0	1	31
35	GARRETT, Vince	g	2-7	1-1	0-0	2	3	5	3	5	3	0	- 1	0	20
02	BOTZ, Turner		1-3	1-1	0-0	0	0	0	0	3	0	0	0	0	10
05	FULTON, Lamin		2-6	1-4	0-0	2	0	2	1	5	0	1	0	0	17
10	HUMPHREY, Josh		0-1	0-0	0-0	0	0	0	1	0	0	0	0	1	7
32	FINDLAY, Tevin		3-5	0-0	0-1	1	2	3	3	6	- 1	1	0	2	16
45	LOWE, Kenneth		3-5	0-0	0-2	0	2	2	4	6	1	- 1	- 1	1	23
	Team					3	1	4							
	Totals		23-60	3-11	11-21	13	15	28	20	60	13	13	6	10	200

FG % 1st Half: 10-29 34.5% 2nd half: 13-31 41.9% Game: 23-60 38.3% 3FG % 1st Half: 1-6 16.7% 2nd half: 2-5 40.0% Game: 3-11 27.3% FT % 1st Half: 8-11 72.7% 2nd half: 3-10 30.0% Game: 11-21 25.3%

Valparaiso 75 • 13-10 (5-3)

22	Player		FG-FGA	FG-FGA	FT-FTA	Off	Def	Tot	PF	TP	Α	TO	Blk	Stl	Min
23	ADEKOYA, Jubril	f	5-6	0-1	2-2	0	5	5	1	12	1	0	0	0	26
25	PETERS, Alec	f	3-7	0-1	2-2	1	6	7	3	8	1	4	0	0	28
14	FERNANDEZ, Vashil	С	2-3	0-0	1-4	2	4	6	2	5	1	2	4	- 1	25
04	DORITY, LaVonte	g	9-12	2-3	6-6	0	0	0	2	26	1	3	0	0	31
15	WILLIAMS, Lexus	g	2-5	1-1	0-0	0	3	3	2	5	8	- 1	0	0	24
00	CARTER, Keith		1-3	1-2	4-4	0	0	0	3	7	1	2	0	3	14
02	COLEMAN, Jordan		1-4	0-0	0-2	1	3	4	1	2	0	2	2	0	17
05	CAPOBIANCO, Bobby		2-3	0-1	2-5	2	3	5	0	6	1	- 1	0	0	14
10	GUEYE, Moussa		2-2	0-0	0-1	0	3	3	4	4	0	- 1	- 1	0	15
11	YEO, Clay		0-0	0-0	0-0	0	- 1	- 1	0	0	0	2	0	0	2
22	DAVIDSON, Nick		0-0	0-0	0-0	0	0	0	0	0	0	0	0	0	2
32	CHADWICK, David		0-1	0-1	0-0	0	0	0	0	0	0	- 1	0	0	2
	Team					3	- 1	4	1						
	Totals		27-46	4-10	17-26	9	29	38	19	75	14	19	7	4	200
3	FG % 1st Half: 17-24 70.8% FG % 1st Half: 4-5 80.0%	2r	d half: 0	-22 45.5 -5 0.1	0% Gar		27-46 4-10	4	8.7% 0.0%						Deadball Rebounds 4.1

Score by periods	1st	2nd	Total	1
Green Bay	29	31	60	Po GE
Valparaiso	42	33	75	VA

Last FG - GB 2nd-00:22, VALPO 2nd-02:22. Largest lead - GB by 2 1st-18:57, VALPO by 26 2nd-14:05.

| In Off 2nd Fast | O Score tied - 1 time. Lead changed - 1 time

Game #26 Sunday, Feb. 9, 2014 Valpo 63, Oakland 60

Official Basketball Box Score - Game Totals - Fin al Statistics Oakland vs Valparaiso 02/09/14 1:35 p.m. at Valparaiso, Ind. (ARC)

Oakland 60 • 9-17 (4-7)

			Total	3-Ptr		Re	boun	ds							
	Player		FG-FGA	FG-FGA	FT-FTA	Off	Def	Tot	PF	TP	Α	TO	Blk	Stl	Min
2	McCUNE, Tommie	f	1-3	0-1	0-0	2	4	6	0	2	0	1	0	0	9
4	PETROS, Corey	С	5-10	0-0	4-8	5	2	7	2	14	3	1	0	0	39
0	BADER, Travis	g	4-13	4-12	2-4	0	0	0	4	14	2	1	0	0	36
1	MONDY, Duke	g	4-9	1-2	0-0	1	3	4	5	9	5	3	0	1	33
2	FELDER, Kahlil	g	5-10	0-1	2-5	1	4	5	4	12	5	2	0	1	38
00			3-7	3-6	0-0	1	3	4	4	9	0	1	0	1	29
1	BAENZIGER, Mitch		0-0	0-0	0-0	0	0	0	1	0	0	0	0	0	3
15	s NEELY II, Lloyd		0-3	0-0	0-0	1	2	3	1	0	0	0	0	0	13
	Team					0	- 1	1				1			
	Totals		22-55	8-22	8-17	11	19	30	21	60	15	10	0	3	200
	FG % 1st Half: 8-28 28.6% 3FG % 1st Half: 2-10 20.0% FT % 1st Half: 5-10 50.0%	21	d half: 6	-27 51.1 -12 50.1 -7 42.1	0% Gar	me:	22-55 8-22 8-17	3	0.0% 6.4% 7.1%						Deadball Sebounds 5,1

Valparaiso 63 • 15-11 (7-4)

			rotai	3-PIF		. Ke	boun	us .							
80	Player		FG-FGA	FG-FGA	FT-FTA	Off	Def	Tot	PF	TP	Α	TO	Blk	Stl	Min
23	ADEKOYA, Jubril	f	1-1	0-0	2-4	0	4	4	5	4	1	2	0	0	8
25	PETERS, Alec	f	4-9	1-4	4-5	0	3	3	1	13	1	2	0	2	26
14	FERNANDEZ, Vashil	С	0-0	0-0	2-2	2	- 1	3	3	2	0	3	0	0	26
04		g	4-14	1-7	2-2	1	1	2	0	11	5	0	0	0	34
15	WILLIAMS, Lexus	g	0-3	0-3	0-0	0	0	0	0	0	3	1	0	0	30
00			1-2	0-1	0-0	0	2	2	1	2	1	3	0	1	10
60	COLEMAN, Jordan		0-0	0-0	0-0	0	0	0	1	0	0	1	0	0	6
08	CAPOBIANCO, Bobby		3-5	1-2	3-3	6	3	9	4	10	2	2	0	1	21
10			4-4	0-0	1-3	0	5	5	4	9	0	3	7	1	14
11	YEO, Clay		4-8	4-8	0-0	0	4	4	2	12	1	0	2	0	25
_	Team					0	2	2							
	Totals		21-46	7-25	14-19	9	25	34	21	63	14	17	9	5	200
	FG % 1st Half: 14-23 60.9% 3FG % 1st Half: 2-9 22.2% FT % 1st Half: 3-5 60.0%	2r	d half: 5	23 30.4 -16 31.3 -14 78.6	3% Gar	me:	21-46 7-25 14-19	2	5.7% 8.0% 3.7%						Deadball Debounds 1,1

Game #24 Saturday, Feb. 1, 2014 Valpo 70, UIC 46

Official Basketball Box Score -- Game Totals -- Fin al Statistics Valparaiso vs UIC 2-1-14 3 p.m. CT at UIC Pavilion (Chicago, III.)

			Total	3-Ptr			boun	ds							
m	Player		FG-FGA	FG-FGA	FT-FTA	Off	Def	Tot	PF	TP	Α	TO	Blk	Stl	Min
14	FERNANDEZ, Vashil	f	1-2	0-0	1-4	- 1	6	7	3	3	- 1	0	7	- 1	26
23	ADEKOYA, Jubril	f	2-6	1-3	0-0	0	2	2	4	5	- 1	- 1	0	0	22
25	PETERS, Alec	f	2-8	2-7	0-0	0	5	5	4	6	3	- 1	0	0	26
15	WILLIAMS, Lexus	g	3-6	1-4	2-2	- 1	3	4	1	9	2	3	- 1	0	26
4	DORITY, LaVonte	g	10-15	5-6	8-10	0	5	5	0	33	2	1	0	3	32
0	CARTER, Keith		0-1	0-0	0-0	0	3	3	3	0	0	2	0	0	16
10	GUEYE, Moussa		2-2	0-0	0-0	2	3	5	5	4	- 1	- 1	- 1	0	14
11	YEO, Clay		0-0	0-0	0-0	0	0	0	0	0	0	0	0	0	1
2	COLEMAN, Jordan		1-4	0-1	5-6	0	- 1	1	1	7	0	- 1	- 1	0	20
22	DAVIDSON, Nick		0-0	0-0	0-0	0	0	0	0	0	0	0	0	0	2
5	CAPOBIANCO, Bobby		1-4	1-2	0-0	- 1	3	4	2	3	3	0	0	0	15
	Team					- 1	3	4							
	Totals		22-48	10-23	16-22	6	34	40	23	70	13	10	10	4	200
	FG % 1st Half: 11-27 40.7%	2n	d half: 11	-21 52.4	1% Gar	ne:	22-48	4	5.8%						Deadball
3	FG % 1st Half: 5-13 38.5%	20	d half: 5-	-10 50.0	1% Gar	mar .	10-23	- 4	3.5%						behound

UIC 46 • 5-18, 0-9

m	Player		FG-FGA	FG-FGA	FT-FTA	Off	Def	Tot	PF	TP	Α	TO	Blk	Stl	Min
11	BIRT, Pat	f	0-1	0-0	2-2	0	2	2	1	2	- 1	- 1	0	0	16
40	WIEGAND, Jake	f	2-8	0-1	4-4	4	4	8	4	8	0	- 1	0	0	31
15	HARKS, Jordan	С	2-8	0-0	2-4	3	2	5	2	6	- 1	2	0	- 1	26
10	BROWN, Marc	g	2-7	1-2	3-5	2	- 1	3	2	8	3	- 1	0	0	26
45	BARLOW, Kelsey	g	3-12	0-5	2-6	1	3	4	4	8	5	- 1	0	2	37
1	WHITE, Marcus		0-0	0-0	0-0	0	0	0	0	0	0	0	0	0	2
2	SNIDER, Gabe		2-6	1-3	0-0	1	- 1	2	2	5	0	0	0	0	20
23	PARKER, Jay		0-3	0-0	0-0	0	2	2	1	0	- 1	- 1	0	0	8
32	LAUER, HansChristian		0-0	0-0	0-0	0	0	0	0	0	0	0	0	0	1
33	FELLS, Ahman		3-4	0-0	0-0	1	- 1	2	2	6	0	2	0	-1	13
34	McGUIRE, Markese		1-6	1-2	0-1	- 1	0	- 1	1	3	0	0	0	- 1	13
44	SIMONTON, Will		0-1	0-0	0-0	0	- 1	1	2	0	0	1	1	0	7
	Team					2	6	8							
	Totals		15-56	3-13	13-22	15	23	38	21	46	11	10	1	5	200
	FG % 1st Half: 8-27 29.6%			-29 24.			15-56		6.8%						Deadball
3	FG % 1st Half: 1-4 25.0%			-9 22.2			3-13		3.1%					F	tebounds
	FT % 1st Half: 6-13 46.2%	21	d half: 7	-9 77.8	3% Gai	ne:	13-22	5	9.1%						1

Score by periods	1st	2nd	Total
Valparaiso	36	34	70
UIC	23	23	46

Last FG - VALPO 2nd-01:28, UIC 2nd-07:59. Largest lead - VALPO by 24 2nd-01:28, UIC by 1 1st-10:54.

Game #27 Saturday, Feb. 15, 2014 Valpo 77, Milwaukee 62

Official Basketball Box Score -- Game Totals -- Fin al Stat Valparaiso vs Milwaukee 02/15/14 7 p.m. at Milwaukee, Wis. (U.S. Cellular A rena)

Valparaiso 77 • 16-11, 8-4 HL

			Total	3-Ptr		Re	boun	ds .							
##	Player		FG-FGA	FG-FGA	FT-FTA	Off	Def	Tot	PF	TP	Α	TO	Blk	Sti	Min
14	FERNANDEZ, Vashil	f	2-2	0-0	0-0	0	4	4	5	4	0	- 1	- 1	0	16
23	ADEKOYA, Jubril	f	3-6	0-1	2-4	0	2	2	3	8	2	- 1	0	0	27
25	PETERS, Alec	f	3-4	0-1	2-2	1	3	4	4	8	0	2	- 1	2	28
04	DORITY, LaVonte	g	6-13	0-2	7-9	1	3	4	1	19	2	- 1	0	- 1	32
15	WILLIAMS, Lexus	g	1-6	1-4	6-6	0	- 1	1	2	9	2	- 1	0	2	25
00	CARTER, Keith		2-5	2-5	2-2	0	- 1	1	0	8	2	- 1	0	- 1	16
02	COLEMAN, Jordan		5-5	1-1	3-4	3	8	11	1	14	- 1	- 1	0	0	25
05	CAPOBIANCO, Bobby		1-3	0-1	0-0	0	2	2	5	2	- 1	2	0	0	11
10	GUEYE, Moussa		1-3	0-0	0-0	2	3	5	5	2	0	4	4	0	12
11	YEO, Clay		1-2	1-1	0-0	0	3	3	0	3	0	0	0	0	8
	Team					2	- 1	3				- 1			
	Totals		25-49	5-16	22-27	9	31	40	26	77	10	15	6	6	200
	FG % 1st Half: 12-27 44.4% FG % 1st Half: 5-12 41.7% FT % 1st Half: 5-7 71.4%	2	d half: 0	1-22 59.1 1-4 0.0 1-20 85.0	0% Gar	ne:	25-49 5-16 22-27	3	1.0% 1.3% 1.5%						Deadball Rebounds 3

au	Player		FG-FGA	FG-FGA	FT-FTA	Off	Def	Tot	PF	TP	Α	TO	Blk	Sti	Min
03	KELM, Kyle	f	8-13	0-3	8-10	1	2	3	3	24	-1	2	0	- 1	29
31	TIBY, Matt	f	2-4	0-1	10-14	3	5	8	3	14	2	3	- 1	2	31
34	ARIANS, Austin	f	3-14	1-12	1-1	1	3	4	3	8	- 1	- 1	0	0	38
10	NIANG, Thierno	g	3-7	0-3	0-0	0	- 1	- 1	5	6	0	- 1	0	0	22
25	MCWHORTER, Steve	g	1-12	0-4	1-2	4	2	6	2	3	2	3	- 1	- 1	40
04	MOORE, Malcolm		1-5	1-2	0-2	3	- 1	4	2	3	0	- 1	- 1	- 1	11
05	WICHMANN, Cody		0-1	0-1	0-0	1	0	1	0	0	0	0	0	0	7
20	ROELKE, Mitch		1-2	1-2	0-0	1	0	1	2	3	- 1	0	0	0	14
23	PANOSKE, J.J.		0-1	0-0	0-0	0	2	2	0	0	0	0	0	0	2
30	LYLE, JeVon		0-0	0-0	0-0	0	0	0	1	0	0	0	0	0	1
33	GUSTAVSON, Quinton		0-1	0-1	1-2	0	- 1	1	2	- 1	0	0	0	- 1	5
	Team					2	0	2							
	Totals		19-60	3-29	21-31	16	17	33	23	62	7	11	3	6	200
	FG % 1st Half: 7-29 24.1% FG % 1st Half: 2-15 13.3%			31 38.7 14 7.1			19-60 3-29		1.7%						Deadball

Officials: Brad Gaston, Archibald Whaley, Donnie Olson Technical fouls: Valparaiso-None. Milwaukee-None.

Game #25 Friday, Feb. 7, 2014 Detroit 59, Valpo 57

Official Basketball Box Score -- Game Totals -- Fin al Statistics Detroit vs Valparaiso 02/07/14 8:00 p.m. at Valparaiso, Ind. (ARC)

Detroit 59 • 11-14 (4-6)

			Total	3-Ptr		Re	boun	ds							
21	Player		FG-FGA	FG-FGA	FT-FTA	Off	Def	Tot	PF	TP	Α	TO	Blk	Stl	Min
02	HOWARD JR., Juwan	f	8-20	3-6	0-0	1	2	3	3	19	2	2	0	0	36
33	BRUINSMA, Evan	f	4-8	4-6	0-0	2	8	10	3	12	2	9	1	0	37
15	NJOKU, Ugochukwu	С	0-1	0-0	0-0	0	0	0	2	0	1	0	1	0	18
05	GRANT, Matthew	g	1-4	1-3	2-4	0	2	2	2	5	0	2	0	-1	23
-11	WILLIAMS, Jarod	g	2-6	0-1	1-2	1	4	5	1	5	2	1	0	0	23
01	WILSON, Anton		1-3	1-2	0-0	0	2	2	1	3	- 1	2	0	0	21
04	ONWENU, Patrick		0-4	0-1	7-10	4	3	7	3	7	- 1	2	4	0	19
21	LIPPERT, Jermaine		0-0	0-0	0-0	0	1	1	4	0	- 1	0	0	0	4
23	BRUNDIDGE, Carlton		3-4	1-1	1-3	1	1	2	5	8	2	1	0	5	19
	Team					4	1	5							
	Totals		19-50	10-20	11-19	13	24	37	24	59	12	19	6	6	200
	FG % 1st Half: 10-20 50.0% 3FG % 1st Half: 3-8 37.5%			30 30. -12 58.			19-50 10-20	5	8.0% 0.0%						Deadball Rebounds

Valparaiso 57 • 14-11 (6-4)

			Total	3-Ptr		Re	boun	ds							
au	Player		FG-FGA	FG-FGA	FT-FTA	Off	Def	Tot	PF	TP	Α	TO	Blk	Stl	Min
23	ADEKOYA, Jubril	f	2-6	0-2	1-2	0	4	4	3	5	1	2	0	1	21
25	PETERS, Alec	f	7-12	1-4	1-2	0	4	4	2	16	1	0	1	0	33
14	FERNANDEZ, Vashil	С	1-2	0-0	4-5	1	2	3	4	6	0	2	0	0	17
04	DORITY, LaVonte	g	4-12	2-5	3-5	1	3	4	2	13	4	3	0	0	38
15	WILLIAMS, Lexus	g	3-7	1-3	1-2	0	0	0	5	8	3	2	0	1	25
00	CARTER, Keith		0-2	0-1	0-2	0	0	0	0	0	1	3	0	2	15
02	COLEMAN, Jordan		0-3	0-1	0-0	0	2	2	0	0	0	1	0	0	10
05	CAPOBIANCO, Bobby		2-3	1-2	0-0	1	2	3	2	5	0	0	1	2	18
10	GUEYE, Moussa		0-0	0-0	4-5	1	5	6	3	4	- 1	2	4	1	23
	Team					4	0	4							
	Totals		19-47	5-18	14-23	8	22	30	21	57	11	15	6	7	200
	FG % 1st Half: 10-22 45.5%	21	ndhalf 9	-25 36.)	0% Gar	ne:	19-47		0.4%						Deadhall
	FG % 1st Half: 2-8 25.0%			-10 30			5-18		7.8%						ebounds
	FT % 1st Half: 6-12 50.0%	21	nd half: 8	-11 72.	7% Gar	ne:	14-23	6	0.9%						4

Score by periods	1st	2nd	Total
Detroit	29	30	59
Valparaiso	28	29	57

Game #28 Thursday, Feb. 20, 2014 Green Bay 67, Valpo 53

Official Basketball Box Score – Game Totals – Fin al Statist Valparaiso vs Green Bay 2/20/14 7:00 PM at Green Bay, Wis. (Resch Center)

Valparaiso 53 • 16-12, 8-5 HL

			Total	3-Ptr		Re	boun	ds							
##	Player		FG-FGA	FG-FGA	FT-FTA	Off	Def	Tot	PF	TP	Α	то	Blk	Sti	Min
14	FERNANDEZ, Vashil	f	0-1	0-0	0-0	0	4	4	4	0	0	1	2	1	18
23	ADEKOYA, Jubril	f	4-6	1-2	2-2	1	2	3	4	11	0	-1	0	2	25
25	PETERS, Alec	f	5-7	1-1	0-1	1	4	5	0	11	2	- 1	0	0	33
04	DORITY, LaVonte	g	3-13	3-5	0-0	0	- 1	- 1	1	9	2	2	0	0	25
15		g	2-8	1-3	0-0	0	2	2	2	5	0	2	0	2	25
00	CARTER, Keith		1-6	0-2	0-0	0	1	- 1	1	2	3	2	0	0	14
02			3-8	0-1	2-2	3	0	3	3	8	0	- 1	0	0	18
05			1-4	0-2	0-1	2	3	5	0	2	0	- 1	0	0	18
10	GUEYE, Moussa		2-4	0-0	1-1	2	3	5	3	5	1	2	5	0	20
11	YEO, Clay		0-1	0-1	0-0	0	1	- 1	0	0	0	- 1	0	0	4
	Team					3	0	3							
	Totals		21-58	6-17	5-7	12	21	33	18	53	8	14	7	5	200
	FG % 1st Half: 11-30 36.7% 3FG % 1st Half: 3-9 33.3% FT % 1st Half: 2-3 66.7%	21	d half: 3	1-28 35.1 1-8 37.1 1-4 75.1	5% Gar	ne:	21-58 6-17 5-7	3	6.2% 5.3% 1.4%						Deadball Sebounds 0

Green Bay 67 • 22-5 12-2 HI

			Total	3-Ptr		Re	boun	ds							
su	Player		FG-FGA	FG-FGA	FT-FTA	Off	Def	Tot	PF	TP	Α	то	Blk	Stl	Min
04	FOUSE, Jordan	f	4-7	0-0	4-6	2	8	10	3	12	2	2	1	0	31
15	MAYS, Greg	f	2-3	0-0	0-0	0	4	4	1	4	0	2	0	0	20
21	BROWN, Alec	С	4-12	2-3	4-4	3	2	5	2	14	1	- 1	8	0	33
12	LOVE, Carrington	g	2-7	0-4	1-1	1	3	4	2	5	5	-1	0	3	36
24	SYKES, Keifer	g	4-13	0-1	11-12	1	2	3	0	19	4	2	0	2	39
02	BOTZ, Turner		0-0	0-0	0-0	0	0	0	0	0	0	0	0	0	0+
05	FULTON, Lamin		0-0	0-0	0-0	0	0	0	0	0	0	0	0	0	- 1
32	FINDLAY, Tevin		0-0	0-0	0-0	0	- 1	- 1	0	0	0	- 1	0	0	3
34	MCKINNIE, Alfonzo		3-6	1-3	2-2	1	- 1	2	0	9	0	0	3	- 1	16
45	LOWE, Kenneth		2-3	0-0	0-0	0	4	4	4	4	2	-1	0	-1	21
	Team					2	2	4							
	Totals		21-51	3-11	22-25	10	27	37	12	67	14	10	12	7	200
	FG % 1st Half: 12-29 41.4% 3FG % 1st Half: 1-6 16.7% FT % 1st Half: 5-6 83.3%	2r	nd half: 2	-22 40.9 -5 40.9 -19 89.9	0% Ga	me:	21-51 3-11 22-25	2	1.2% 7.3% 8.0%						Deadbal Sebound 2

Score Valpa Greer

e by periods	1st	2nd	Total]		In	Off	2nd
araiso	27	26	53]	Points VALPO	Paint 26	T/O 14	Chance 18
en Bay	30	37	67	1	GB	28	9	11



Men's Basketball Game Notes

Contact: AARON LEAVITT Aaron.Leavitt@valpo.edu Office: 219.464.6953 Cell: 219.476.6680 www.valpoathletics.com Valpo Sports Media Relations Athletics-Recreation Center 1009 Union Street Valparaiso IN 46383

Game #29 Saturday, Feb. 22, 2014 Valpo 68, Youngstown State 66

Official Basketball Box Score – Game Totals – Fin al Statistics Youngstown State vs Valparaiso 02/22/14 3:00 p.m. at Valparaiso, Ind. (ARC)

You	ungstown State 66 • 15-14 (6-	8)													
			Total	3-Ptr		Re	boun	ds							
22	Player		FG-FGA	FG-FGA	FT-FTA	Off	Def	Tot	PF	TP	Α	TO	Blk	Stl	Min
05	BELIN, Kamren	f	6-9	2-4	0-0	0	5	5	3	14	1	2	0	0	37
20	HAIN, Bobby	f	5-10	1-2	1-2	1	10	11	3	12	2	1	1	0	34
33	WEBER, Ryan	f	9-16	4-8	2-2	2	4	6	2	24	4	2	0	0	38
03	PERRY, Kendrick	g	2-8	2-5	6-6	1	- 1	2	1	12	3	1	0	1	40
11	COLE, DJ	g	0-3	0-0	2-3	0	3	3	3	2	7	2	0	0	37
04	AMIKER, Shawn		1-1	0-0	0-0	0	0	0	2	2	-1	4	0	0	7
14	CHOJNACKI, Josh		0-0	0-0	0-0	0	0	0	1	0	0	0	0	0	6
34	PODOLSKY, Mike		0-0	0-0	0-0	0	0	0	0	0	0	0	0	0	1
	Team					0	1	- 1							
	Totals	П	23-47	9-19	11-13	4	24	28	15	66	18	12	1	1	200

FG % 1st Haif: 12-24 S0.0% 2nd haif: 11-23 47.8% Game: 23-47 48.9% Dec SFG % 1st Haif: 4-10 40.0% 2nd haif: 5-9 55.6% Game: 9-19 47.4% Reb FT % 1st Haif: 4-4 100.0% 2nd haif: 7-9 77.8% Game: 11-13 84.6%

Valparaiso 68 • 17-12 (9-5)

			Total	3-Ptr		Re	boun	ds							
nn	Player		FG-FGA	FG-FGA	FT-FTA	Off	Def	Tot	PF	TP	Α	TO	Blk	Stl	Min
23	ADEKOYA, Jubril	f	1-3	0-0	0-0	0	1	1	0	2	0	2	0	0	16
25	PETERS, Alec	f	8-15	5-11	1-1	0	6	6	0	22	-1	1	0	3	34
14	FERNANDEZ, Vashil	С	3-6	0-0	1-2	4	4	8	1	7	0	0	2	2	30
04	DORITY, LaVonte	g	4-9	1-5	6-6	1	-1	2	1	15	6	1	0	0	38
15	WILLIAMS, Lexus	g	1-3	1-2	0-0	0	1	- 1	2	3	3	1	0	2	15
00	CARTER, Keith		2-7	0-4	0-1	0	2	2	3	4	6	1	0	1	24
02	COLEMAN, Jordan		0-2	0-2	0-0	0	1	- 1	2	0	0	0	0	0	5
05	CAPOBIANCO, Bobby		2-3	2-2	2-2	0	2	2	1	8	2	0	0	0	19
10	GUEYE, Moussa		2-2	0-0	0-0	0	1	- 1	1	4	0	2	0	0	10
11	YEO, Clay		1-2	1-2	0-0	0	-1	1	2	3	0	1	0	0	9
	Team					0	1	- 1							
	Totals		24-52	10-28	10-12	5	21	26	13	68	18	9	2	8	200

FG % 1st Half: 11-24 45.8% 2nd half: 13-28 46.4% Game: 24-52 46.2% Deads 3FG % 1st Half: 2-10 20.0% 2nd half: 8-18 44.4% Game: 10-28 35.7% Reboun FT % 1st Half: 6-7 85.7% 2nd half: 4-5 80.0% Game: 10-12 83.3% 1

Technical fouls: Youngstown State-None. Valparaiso-None

Attendance: 3657

Score by periods	1st	2nd	Total
Youngstown State	32	34	66
Valparaiso	30	38	68

Last FG - YSU 2nd-01:16, VALPO 2nd-00:59. Largest lead - YSU by 9 1st-10:14, VALPO by 3 1st-16:23.

Score tied - 5 times. Lead changed - 12 times.

2013-14 Valparaiso Men's Basketball Valparaiso Combined Team Statistics (as of Feb 22, 2014) All games

RECORD:	OVERALL	HOME	AWAY	NEUTRAL
ALL GAMES	17-12	11-4	5-8	1-0
CONFERENCE	9-5	5-2	4-3	0-0
NON-CONFERENCE	8-7	6-2	1-5	1-0

					Total		3-Poir	nt	F-Thro	W		Rebo	unds									
##	Player	gp-gs	min	avg	fg-fga	fg%	3fg-fga	3fg%	ft-fta	ft%	off	def	tot	avg	pf	dq	а	to	blk	stl	pts	avg
04	DORITY, LaVonte	29-29	890	30.7	147-317	.464	60-138	.435	128-150	.853	15	59	74	2.6	48	0	75	60	2	18	482	16.6
25	PETERS, Alec	29-29	835	28.8	125-268	.466	49-131	.374	53-69	.768	28	113	141	4.9	61	0	44	58	5	25	352	12.1
02	COLEMAN, Jordan	27-9	586	21.7	67-159	.421	11-49	.224	84-105	.800	32	67	99	3.7	51	1	32	32	14	11	229	8.5
15	WILLIAMS, Lexus	29-20	698	24.1	65-163	.399	26-74	.351	48-60	.800	10	54	64	2.2	62	2	74	50	3	33	204	7.0
05	CAPOBIANCO, Bobby	29-5	509	17.6	60-119	.504	19-45	.422	47-66	.712	31	83	114	3.9	62	4	33	38	10	13	186	6.4
23	ADEKOYA, Jubril	29-20	561	19.3	64-116	.552	5-24	.208	44-70	.629	18	83	101	3.5	61	1	31	36	2	15	177	6.1
00	CARTER, Keith	17-3	302	17.8	32-77	.416	14-39	.359	19-29	.655	2	30	32	1.9	35	1	34	31	2	17	97	5.7
10	GUEYE, Moussa	29-15	473	16.3	49-84	.583	0-0	.000	38-49	.776	57	93	150	5.2	100	7	12	66	60	14	136	4.7
11	YEO, Clay	24-1	315	13.1	36-85	.424	19-42	.452	11-14	.786	9	30	39	1.6	33	0	27	20	3	7	102	4.3
14	FERNANDEZ, Vashil	29-14	557	19.2	43-76	.566	0-0	.000	35-72	.486	44	106	150	5.2	85	6	6	31	50	9	121	4.2
32	CHADWICK, David	12-0	84	7.0	15-29	.517	4-10	.400	1-4	.250	5	8	13	1.1	1	0	5	4	2	2	35	2.9
22	DAVIDSON, Nick	12-0	65	5.4	7-15	.467	2-5	.400	6-6	1.000	2	6	8	0.7	1	0	9	3	0	3	22	1.8
_	Team										46	52	98		1			5				
	Total	29	5875		710-1508	.471	209-557	.375	514-694	.741	299	784	1083	37.3	601	22	382	434	153	167	2143	73.9
	Opponents	29	5875		650-1657	.392	180-540	.333	478-692	.691	327	589	916	31.6	577	-	376	311	112	206	1958	67.5

TEAM STATISTICS	VALPO	OPP		Date	Opponent		Score	Att.
SCORING	2143	1958		11/08/13	MURRAY STATE	W	77-74	4277
Points per game	73.9	67.5		11/10/13	NORTH PARK	W	113-50	1844
Scoring margin	+6.4	-		11/13/13	at Illinois	L	52-64	13504
FIELD GOALS-ATT	710-1508	650-1657		11/17/13	at Ohio	L	72-76	6144
Field goal pct	.471	.392		11/20/13	at Evansville	L	92-100	4018
3 POINT FG-ATT	209-557	180-540		11/23/13	JAMES MADISON	W	81-49	2453
3-point FG pct	.375	.333		11/26/13	UCF	W	85-70	2381
3-pt FG made per game	7.2	6.2		11/29/13	MERCER	Lo3	108-117	2574
FREE THROWS-ATT	514-694	478-692		11/30/13	CINCINNATI CHRISTIAN	W	94-58	1965
Free throw pct	.741	.691		12/4/13	at Ball State	W	69-50	2953
F-Throws made per game	17.7	16.5		12/07/13	SAINT LOUIS	L	65-67	3564
REBOUNDS	1083	916		12/14/13	LOYOLA MARYMOUNT	W	80-73	2548
Rebounds per game	37.3	31.6		12/21/13	vs Southeastern	W	89-46	364
Rebounding margin	+5.8	-		12/22/13	at UCF	L	62-90	4345
ASSISTS	382	376		12/29/13	at ETSU	L	62-73	2462
Assists per game	13.2	13.0	*	01/02/14	UIC	W	87-72	2775
TURNOVERS	434	311	*	01/04/14	at Oakland	L	70-75	2709
Turnovers per game	15.0	10.7	*	01/10/14	WRIGHT STATE	L	45-62	4117
Turnover margin	-4.2	-	*	01/15/14	at Detroit	W	78-70	1602
Assist/turnover ratio	0.9	1.2	*	01/18/14	MILWAUKEE	W	75-62	3281
STEALS	167	206	*	01/23/14	at Youngstown State	W	74-71	1938
Steals per game	5.8	7.1	*	1/25/14	at Cleveland State	L	50-69	2331
BLOCKS	153	112	*	01/29/14	GREEN BAY	W	75-60	3524
Blocks per game	5.3	3.9	*	2-1-14	at UIC	W	70-46	3197
ATTENDANCE	45069	54946	*	02/07/14	DETROIT	L	57-59	3661
Home games-Avg/Game	15-3005	13-4199	*	02/09/14	OAKLAND	W	63-60	2448
Neutral site-Avg/Game	-	1-364	*	02/15/14	at Milwaukee	W	77-62	5815
			*	2/20/14	at Green Bay	L	53-67	3564
Score by Periods 1st	2nd OT OT	2 OT3 Totals	*	02/22/14	YOUNGSTOWN STATE	W	68-66	3657
Valparaiso 964	1149 13 1	0 7 2143						

 Score by Periods
 1st 2nd
 OT 0T2 0T3
 Totals

 Valparaiso
 964 1149
 13 10 7 2143

 Opponents
 935 984 13 10 16 1958

^{* -} Conference game

2013-14 Valparaiso Men's Basketball Valparaiso Combined Team Statistics (as of Feb 22, 2014) Conference games

RECORD:	OVERALL	HOME	AWAY	NEUTRAL
ALL GAMES	9-5	5-2	4-3	0-0
CONFERENCE	9-5	5-2	4-3	0-0
NON-CONFERENCE	0-0	0-0	0-0	0-0

					Total		3-Poi	nt	F-Thro	w		Rebou	nds									
##	Player	gp-gs	min	avg	fg-fga	fg%	3fg-fga	3fg%	ft-fta	ft%	off	def	tot	avg	pf	dq	а	to	blk	stl	pts	avg
04	DORITY, LaVonte	14-14	457	32.6	74-159	.465	31-65	.477	71-83	.855	6	26	32	2.3	23	0	36	25	1	7	250	17.9
25	PETERS, Alec	14-14	396	28.3	54-119	.454	16-58	.276	13-17	.765	11	50	61	4.4	26	0	15	24	4	9	137	9.8
15	WILLIAMS, Lexus	14-14	329	23.5	30-81	.370	15-38	.395	27-32	.844	4	20	24	1.7	29	1	38	25	1	14	102	7.3
02	COLEMAN, Jordan	13-3	236	18.2	25-55	.455	5-16	.313	27-33	.818	12	29	41	3.2	17	0	9	11	4	1	82	6.3
23	ADEKOYA, Jubril	14-11	311	22.2	28-59	.475	3-14	.214	25-38	.658	10	46	56	4.0	38	1	17	22	2	12	84	6.0
00	CARTER, Keith	14-0	242	17.3	25-60	.417	10-30	.333	18-27	.667	2	22	24	1.7	27	1	25	24	2	14	78	5.6
10	GUEYE, Moussa	14-0	210	15.0	23-39	.590	0-0	.000	16-24	.667	21	54	75	5.4	44	3	4	34	29	3	62	4.4
05	CAPOBIANCO, Bobby	14-0	211	15.1	15-39	.385	5-19	.263	23-31	.742	16	33	49	3.5	22	1	12	9	2	5	58	4.1
14	FERNANDEZ, Vashil	14-14	305	21.8	20-35	.571	0-0	.000	14-37	.378	18	54	72	5.1	46	4	4	15	33	7	54	3.9
11	YEO, Clay	10-0	83	8.3	11-25	.440	9-16	.563	0-0	.000	2	13	15	1.5	10	0	3	6	2	1	31	3.1
22	DAVIDSON, Nick	4-0	9	2.3	2-3	.667	0-0	.000	0-0	.000	1	0	1	0.3	0	0	0	0	0	0	4	1.0
32	CHADWICK, David	2-0	11	5.5	0-3	.000	0-3	.000	0-0	.000	0	0	0	0.0	0	0	0	3	0	0	0	0.0
	Team										20	19	39		1			2				
	Total	14	2800		307-677	.453	94-259	.363	234-322	.727	123	366	489	34.9	283	11	163	200	80	73	942	67.3
	Opponents	14	2800		302-767	.394	87-269	.323	210-304	.691	145	288	433	30.9	279	-	185	141	45	86	901	64.4

TEAM STATISTICS	VALPO	OPP
SCORING	942	901
Points per game	67.3	64.4
Scoring margin	+2.9	-
FIELD GOALS-ATT	307-677	302-767
Field goal pct	.453	.394
3 POINT FG-ATT	94-259	87-269
3-point FG pct	.363	.323
3-pt FG made per game	6.7	6.2
FREE THROWS-ATT	234-322	210-304
Free throw pct	.727	.691
F-Throws made per game	16.7	15.0
REBOUNDS	489	433
Rebounds per game	34.9	30.9
Rebounding margin	+4.0	-
ASSISTS	163	185
Assists per game	11.6	13.2
TURNOVERS	200	141
Turnovers per game	14.3	10.1
Turnover margin	-4.2	-
Assist/turnover ratio	0.8	1.3
STEALS	73	86
Steals per game	5.2	6.1
BLOCKS	80	45
Blocks per game	5.7	3.2
ATTENDANCE	23463	21156
Home games-Avg/Game	7-3352	7-3022
Neutral site-Avg/Game	-	0-0

Score by Periods	1st	2nd	Totals
Valparaiso	445	497	942
Opponents	430	471	901

	Date	Opponent		Score	Att.
*	01/02/14	UIC	W	87-72	2775
*	01/04/14	at Oakland	L	70-75	2709
*	01/10/14	WRIGHT STATE	L	45-62	4117
*	01/15/14	at Detroit	W	78-70	1602
*	01/18/14	MILWAUKEE	W	75-62	3281
*	01/23/14	at Youngstown State	W	74-71	1938
*	1/25/14	at Cleveland State	L	50-69	2331
*	01/29/14	GREEN BAY	W	75-60	3524
*	2-1-14	at UIC	W	70-46	3197
*	02/07/14	DETROIT	L	57-59	3661
*	02/09/14	OAKLAND	W	63-60	2448
*	02/15/14	at Milwaukee	W	77-62	5815
*	2/20/14	at Green Bay	L	53-67	3564
*	02/22/14	YOUNGSTOWN STATE	W	68-66	3657

^{* -} Conference game

2013-14 Valparaiso Men's Basketball Valparaiso Team Game-by-Game (as of Feb 24, 2014) All games

TEAM STATISTICS

				Total		3-Pointe	ers	Free thre	ows		Rebou	ınds								
Opponent	Date	Score		fg-fga	pct	3fg-fga	pct	ft-fta	pct	off	def	tot	avg	pf	а	t/o	blk	stl	pts	avg
MURRAY STATE	11/08/13	77-74	W	24-55	.436	3-13	.231	26-38	.684	14	30	44	44.0	24	9	16	3	6	77	77.0
NORTH PARK	11/10/13	113-50	W	40-57	.702	12-18	.667	21-27	.778	6	33	39	41.5	14	23	10	10	12	113	95.0
at Illinois	11/13/13	52-64	L	17-52	.327	7-18	.389	11-20	.550	9	27	36	39.7	20	7	12	5	4	52	80.7
at Ohio	11/17/13	72-76	L	20-54	.370	6-21	.286	26-32	.813	16	27	43	40.5	24	8	19	4	5	72	78.5
at Evansville	11/20/13	92-100	L	35-57	.614	12-25	.480	10-15	.667	8	16	24	37.2	28	17	15	7	4	92	81.2
JAMES MADISON	11/23/13	81-49	W	29-50	.580	9-20	.450	14-16	.875	12	20	32	36.3	17	16	15	0	12	81	81.2
UCF	11/26/13	85-70	W	26-48	.542	6-20	.300	27-33	.818	10	24	34	36.0	21	17	9	6	5	85	81.7
MERCER	11/29/13	108-117	Lot	35-74	.473	9-29	.310	29-32	.906	11	31	42	36.8	29	19	20	0	6	108	85.0
CINCINNATI CHRISTIAN	11/30/13	94-58	W	31-48	.646	8-16	.500	24-33	.727	8	38	46	37.8	13	25	15	4	4	94	86.0
at Ball State	12/4/13	69-50	W	27-56	.482	5-16	.313	10-17	.588	13	31	44	38.4	21	13	16	5	6	69	84.3
SAINT LOUIS	12/07/13	65-67	L	22-58	.379	4-14	.286	17-25	.680	20	33	53	39.7	19	9	17	8	4	65	82.5
LOYOLA MARYMOUNT	12/14/13	80-73	W	21-55	.382	6-17	.353	32-41	.780	20	19	39	39.7	20	13	13	5	7	80	82.3
vs Southeastern	12/21/13	89-46	W	33-60	.550	15-24	.625	8-10	.800	7	37	44	40.0	21	23	16	8	12	89	82.8
at UCF	12/22/13	62-90	L	20-51	.392	9-28	.321	13-17	.765	6	23	29	39.2	24	10	17	2	2	62	81.4
at ETSU	12/29/13	62-73	L	23-56	.411	4-19	.211	12-16	.750	16	29	45	39.6	23	10	24	6	5	62	80.1
UIC	01/02/14	87-72	W	27-47	.574	10-18	.556	23-41	.561	8	24	32	39.1	18	14	11	5	6	87	80.5
at Oakland	01/04/14	70-75	L	24-48	.500	10-23	.435	12-18	.667	6	26	32	38.7	23	12	12	6	5	70	79.9
WRIGHT STATE	01/10/14	45-62	L	15-47	.319	3-11	.273	12-18	.667	10	25	35	38.5	21	10	14	7	4	45	77.9
at Detroit	01/15/14	78-70	W	19-39	.487	4-14	.286	36-44	.818	8	28	36	38.4	19	10	19	2	4	78	77.9
MILWAUKEE	01/18/14	75-62	W	23-53	.434	8-22	.364	21-25	.840	10	37	47	38.8	23	12	15	5	4	75	77.8
at Youngstown State	01/23/14	74-71	W	24-52	.462	4-13	.308	22-25	.880	12	23	35	38.6	25	7	14	2	6	74	77.6
at Cleveland State	1/25/14	50-69	L	16-45	.356	8-21	.381	10-15	.667	11	20	31	38.3	13	10	16	6	5	50	76.4
GREEN BAY	01/29/14	75-60	W	27-46	.587	4-10	.400	17-26	.654	9	29	38	38.3	19	14	19	7	4	75	76.3
at UIC	2-1-14	70-46	W	22-48	.458	10-23	.435	16-22	.727	6	34	40	38.3	23	13	10	10	4	70	76.0
DETROIT	02/07/14	57-59	L	19-47	.404	5-18	.278	14-23	.609	8	22	30	38.0	21	11	15	6	7	57	75.3
OAKLAND	02/09/14	63-60	W	21-46	.457	7-25	.280	14-19	.737	9	25	34	37.8	21	14	17	9	5	63	74.8
at Milwaukee	02/15/14	77-62	W	25-49	.510	5-16	.313	22-27	.815	9	31	40	37.9	26	10	15	6	6	77	74.9
at Green Bay	2/20/14	53-67	L	21-58	.362	6-17	.353	5-7	.714	12	21	33	37.8	18	8	14	7	5	53	74.1
YOUNGSTOWN STATE	02/22/14	68-66	W	24-52	.462	10-28	.357	10-12	.833	5	21	26	37.3	13	18	9	2	8	68	73.9
Valparaiso		2143		710-1508	.471	209-557	.375	514-694	.741	299	784	1083	37.3	601	382	434	153	167	2143	73.9
Opponents		1958		650-1657	.392	180-540	.333	478-692	.691	327	589	916	31.6	577	376	311	112	206	1958	67.5

Games played: 29 Points/game: 73.9 FG Pct: 47.1 3FG Pct: 37.5 FT Pct: 74.1 Rebounds/game: 37.3 Assists/game: 13.2 Turnovers/game: 15.0 Assist/turnover ratio: 0.9 Steals/game: 5.8 Blocks/game: 5.3

2013-14 Valparaiso Men's Basketball Valparaiso Points-Rebounds-Assists (as of Feb 24, 2014) All games

			00	02	04	05	10	11	14
Opponent	Date	Score	CARTER,KEI	COLEMAN,JO	DORITY,LAV	CAPOBIANCO	GUEYE,MOUS	YEO,CLAY	FERNANDEZ,
MURRAY STATE	11/08/13	77-74 v	/ DNP	16-8-1	9-2-1	9-4-1	4-6-0	5-3-3	14-7-0
NORTH PARK	11/10/13	113-50 v		14-4-3	21-1-1	12-4-2	9-4-0	15-2-5	2-8-1
at Illinois	11/13/13	52-64	_ DNP	15-8-2	12-2-2	6-3-1	0-2-0	3-4-0	2-5-0
at Ohio	11/17/13		_ DNP	11-7-1	20-2-3	5-4-1	7-5-1	7-2-0	4-5-0
at Evansville	11/20/13	92-100		12-3-1 16-3-4	17-3-3 15-3-5	9-1-1 6-3-1	6-4-0	6-0-1 3-0-2	0-1-0
JAMES MADISON UCF	11/23/13 11/26/13	81-49 v 85-70 v		15-3-4	12-3-3	14-9-2	4-11-1 8-3-1	0-0-0	2-2-0 2-4-1
MERCER	11/20/13	108-117		0-1-0	31-5-6	23-10-2	6-6-0	3-2-1	2-0-0
CINCINNATI CHRISTIAN	11/30/13	94-58 v		DNP	2-4-3	8-1-4	10-4-0	11-2-5	11-12-0
at Ball State	12/4/13	69-50 v		9-7-1	16-4-1	0-3-1	4-3-2	9-6-1	2-4-0
SAINT LOUIS	12/07/13		DNP	8-3-2	21-4-1	14-8-0	6-13-2	0-0-0	0-5-0
LOYOLA MARYMOUNT	12/14/13	80-73 v	/ DNP	12-4-2	10-2-3	7-5-1	6-8-0	2-0-3	4-3-0
vs Southeastern	12/21/13	89-46 v		5-2-2	18-2-3	6-5-3	4-4-1	7-2-2	7-7-0
at UCF	12/22/13	62-90		9-2-1	14-2-2	7-5-1	0-0-0	0-1-1	5-1-0
at ETSU	12/29/13		_ 5-2-0	5-3-0	14-3-2	2-0-0	0-2-0	DNP	10-14-0
UIC	01/02/14	87-72 v		13-6-3	14-3-6	7-5-0	2-3-0	DNP	4-3-0
at Oakland	01/04/14		_ 10-5-1	12-2-3	20-1-5	0-2-1	3-11-0	DNP	0-5-0
WRIGHT STATE	01/10/14 01/15/14	45-62 78-70 v		10-4-2 DNP	6-1-2	0-1-0	7-7-0	0-0-0 5-2-0	6-7-0
at Detroit MILWAUKEE	01/15/14	78-70 v 75-62 v		8-1-0	20-1-0 27-5-0	10-3-0 3-4-1	2-6-0 4-12-0	5-2-0 DNP	8-5-1 7-6-1
at Youngstown State	01/16/14	75-62 V 74-71 V		2-3-0	27-3-0	2-4-1	11-6-1	0-1-1	0-5-0
at Cleveland State	1/25/14	50-69		6-3-0	10-1-1	0-0-0	1-0-1	8-2-1	2-6-0
GREEN BAY	01/29/14	75-60 v		2-4-0	26-0-1	6-5-1	4-3-0	0-1-0	5-6-1
at UIC	2-1-14	70-46 v		7-1-0	33-5-2	3-4-3	4-5-1	0-0-0	3-7-1
DETROIT	02/07/14		0-0-1	0-2-0	13-4-4	5-3-0	4-6-1	DNP	6-3-0
OAKLAND	02/09/14	63-60 v		0-0-0	11-2-5	10-9-2	9-5-0	12-4-1	2-3-0
at Milwaukee	02/15/14	77-62 v		14-11-1	19-4-2	2-2-1	2-5-0	3-3-0	4-4-0
at Green Bay	2/20/14	53-67	_ 2-1-3	8-3-0	9-1-2	2-5-0	5-5-1	0-1-0	0-4-0
YOUNGSTOWN STATE	02/22/14	68-66 v	<i>i</i> 4-2-6	0-1-0	15-2-6	8-2-2	4-1-0	3-1-0	7-8-0
			15	22	23	25	32		
Opponent	Date	Score	WILLIAMS,L	DAVIDSON,N	23 ADEKOYA,JU	25 PETERS,ALE	32 CHADWICK,D		
MURRAY STATE	11/08/13	77-74 v	WILLIAMS,L / 8-1-1	DAVIDSON,N DNP	ADEKOYA,JU 0-0-0	PETERS,ALE 12-8-1	CHADWICK,D 0-0-1		
MURRAY STATE NORTH PARK	11/08/13 11/10/13	77-74 v 113-50 v	WILLIAMS,L / 8-1-1 / 6-3-4	DNP 5-3-2	0-0-0 11-2-1	PETERS,ALE 12-8-1 9-4-3	0-0-1 9-2-1		
MURRAY STATE NORTH PARK at Illinois	11/08/13 11/10/13 11/13/13	77-74 v 113-50 v 52-64	WILLIAMS,L / 8-1-1 / 6-3-4 5-4-1	DNP 5-3-2 0-0-0	0-0-0 11-2-1 2-0-0	12-8-1 9-4-3 7-3-1	0-0-1 9-2-1 0-0-0		
MURRAY STATE NORTH PARK at Illinois at Ohio	11/08/13 11/10/13 11/13/13 11/17/13	77-74 v 113-50 v 52-64 72-76	WILLIAMS,L / 8-1-1 / 6-3-4 - 5-4-1 - 2-1-1	DAVIDSON,N DNP 5-3-2 0-0-0 DNP	0-0-0 11-2-1 2-0-0 0-0-0	12-8-1 9-4-3 7-3-1 16-13-1	0-0-1 9-2-1 0-0-0 0-0-0		
MURRAY STATE NORTH PARK at Illinois at Ohio at Evansville	11/08/13 11/10/13 11/13/13 11/17/13 11/20/13	77-74 v 113-50 v 52-64 72-76 92-100	WILLIAMS,L / 8-1-1 / 6-3-4 - 5-4-1 - 2-1-1 - 8-2-4	DAVIDSON,N DNP 5-3-2 0-0-0 DNP DNP	0-0-0 11-2-1 2-0-0 0-0-0 4-3-6	12-8-1 9-4-3 7-3-1 16-13-1 30-3-1	0-0-1 9-2-1 0-0-0 0-0-0 DNP		
MURRAY STATE NORTH PARK at Illinois at Ohio at Evansville JAMES MADISON	11/08/13 11/10/13 11/13/13 11/17/13 11/20/13 11/23/13	77-74 v 113-50 v 52-64 72-76 92-100 81-49 v	WILLIAMS,L / 8-1-1 / 6-3-4 - 5-4-1 - 2-1-1 - 8-2-4 / 12-1-2	DAVIDSON,N DNP 5-3-2 0-0-0 DNP DNP DNP 0-0-0	0-0-0 11-2-1 2-0-0 0-0-0 4-3-6 8-4-0	12-8-1 9-4-3 7-3-1 16-13-1 30-3-1 15-2-1	0-0-1 9-2-1 0-0-0 0-0-0 DNP DNP		
MURRAY STATE NORTH PARK at Illinois at Ohio at Evansville JAMES MADISON UCF	11/08/13 11/10/13 11/13/13 11/17/13 11/20/13 11/23/13 11/26/13	77-74 v 113-50 v 52-64 72-76 92-100 81-49 v 85-70 v	WILLIAMS,L / 8-1-1 / 6-3-4 - 5-4-1 - 2-1-1 - 8-2-4 / 12-1-2 / 10-1-4	DAVIDSON,N DNP 5-3-2 0-0-0 DNP DNP 0-0-0 DNP	0-0-0 11-2-1 2-0-0 0-0-0 4-3-6 8-4-0 8-3-0	PETERS,ALE 12-8-1 9-4-3 7-3-1 16-13-1 30-3-1 15-2-1 16-3-3	0-0-1 9-2-1 0-0-0 0-0-0 DNP DNP DNP		
MURRAY STATE NORTH PARK at Illinois at Ohio at Evansville JAMES MADISON UCF MERCER	11/08/13 11/10/13 11/13/13 11/17/13 11/20/13 11/23/13 11/26/13 11/29/13	77-74 v 113-50 v 52-64 72-76 92-100 81-49 v 85-70 v 108-117	WILLIAMS,L / 8-1-1 / 6-3-4 - 5-4-1 - 2-1-1 - 8-2-4 / 12-1-2 / 10-1-4 - 15-4-3	DAVIDSON,N DNP 5-3-2 0-0-0 DNP DNP 0-0-0 DNP DNP	0-0-0 11-2-1 2-0-0 0-0-0 4-3-6 8-4-0 8-3-0 6-3-2	PETERS,ALE 12-8-1 9-4-3 7-3-1 16-13-1 30-3-1 15-2-1 16-3-3 22-9-5	0-0-1 9-2-1 0-0-0 0-0-0 DNP DNP DNP DNP DNP		
MURRAY STATE NORTH PARK at Illinois at Ohio at Evansville JAMES MADISON UCF MERCER CINCINNATI CHRISTIAN	11/08/13 11/10/13 11/13/13 11/17/13 11/20/13 11/23/13 11/26/13 11/29/13 11/30/13	77-74 v 113-50 v 52-64 72-76 92-100 81-49 v 85-70 v 108-117 94-58 v	WILLIAMS,L / 8-1-1 / 6-3-4 - 5-4-1 - 2-1-1 - 8-2-4 / 12-1-2 / 10-1-4 - 15-4-3 / 11-8-4	DAVIDSON,N DNP 5-3-2 0-0-0 DNP DNP 0-0-0 DNP DNP 7-2-5	0-0-0 11-2-1 2-0-0 0-0-0 4-3-6 8-4-0 8-3-0 6-3-2 7-8-1	PETERS,ALE 12-8-1 9-4-3 7-3-1 16-13-1 30-3-1 15-2-1 16-3-3 22-9-5 13-0-1	0-0-1 9-2-1 0-0-0 0-0-0 DNP DNP DNP DNP DNP 14-2-2		
MURRAY STATE NORTH PARK at Illinois at Ohio at Evansville JAMES MADISON UCF MERCER	11/08/13 11/10/13 11/13/13 11/17/13 11/20/13 11/23/13 11/26/13 11/26/13 11/30/13 12/4/13 12/07/13	77-74 v 113-50 v 52-64 72-76 92-100 81-49 v 85-70 v 108-117 94-58 v 69-50 v 65-67	WILLIAMS,L / 8-1-1 / 6-3-4 - 5-4-1 - 2-1-1 - 8-2-4 / 12-1-2 / 10-1-4 - 15-4-3 / 11-8-4 / 9-4-2	DAVIDSON,N DNP 5-3-2 0-0-0 DNP DNP 0-0-0 DNP DNP	0-0-0 11-2-1 2-0-0 0-0-0 4-3-6 8-4-0 8-3-0 6-3-2	PETERS,ALE 12-8-1 9-4-3 7-3-1 16-13-1 30-3-1 15-2-1 16-3-3 22-9-5	0-0-1 9-2-1 0-0-0 0-0-0 DNP DNP DNP DNP DNP		
MURRAY STATE NORTH PARK at Illinois at Ohio at Evansville JAMES MADISON UCF MERCER CINCINNATI CHRISTIAN at Ball State	11/08/13 11/10/13 11/13/13 11/17/13 11/20/13 11/23/13 11/26/13 11/29/13 11/30/13 12/4/13 12/07/13 12/14/13	77-74 v 113-50 v 52-64 72-76 92-100 81-49 v 85-70 v 108-117 94-58 v 69-50 v 65-67 80-73 v	WILLIAMS,L / 8-1-1 / 6-3-4 - 5-4-1 - 2-1-1 - 8-2-4 / 12-1-2 / 10-1-4 - 15-4-3 / 11-8-4 / 9-4-2 - 1-5-2 / 2-2-1	DAVIDSON,N DNP 5-3-2 0-0-0 DNP DNP 0-0-0 DNP DNP 7-2-5 3-0-0 DNP 0-0-0	0-0-0 11-2-1 2-0-0 0-0-0 4-3-6 8-4-0 8-3-0 6-3-2 7-8-1 12-8-1 7-3-0 7-0-1	PETERS,ALE 12-8-1 9-4-3 7-3-1 16-13-1 30-3-1 15-2-1 16-3-3 22-9-5 13-0-1 5-3-4 8-6-2 30-8-2	CHADWICK,D 0-0-1 9-2-1 0-0-0 0-0-0 DNP DNP DNP DNP 14-2-2 0-0-0 DNP 0-0-0		
MURRAY STATE NORTH PARK at Illinois at Ohio at Evansville JAMES MADISON UCF MERCER CINCINNATI CHRISTIAN at Ball State SAINT LOUIS LOYOLA MARYMOUNT vs Southeastern	11/08/13 11/10/13 11/13/13 11/17/13 11/20/13 11/23/13 11/26/13 11/29/13 11/30/13 12/4/13 12/14/13 12/14/13	77-74 V 113-50 V 52-64 72-76 92-100 81-49 V 85-70 V 108-117 94-58 V 69-50 V 65-67 80-73 V 89-46 V	WILLIAMS,L # 8-1-1 # 6-3-4 - 5-4-1 - 2-1-1 - 8-2-4 # 12-1-2 # 10-1-4 - 15-4-3 # 11-8-4 # 9-4-2 - 1-5-2 # 2-2-1 # 5-1-1	DAVIDSON,N DNP 5-3-2 0-0-0 DNP DNP 0-0-0 DNP DNP 7-2-5 3-0-0 DNP 0-0-0 0-2-2	ADEKOYA,JU 0-0-0 11-2-1 2-0-0 0-0-0 4-3-6 8-4-0 8-3-0 6-3-2 7-8-1 12-8-1 7-3-0 7-0-1 6-2-2	PETERS,ALE 12-8-1 9-4-3 7-3-1 16-13-1 30-3-1 15-2-1 16-3-3 22-9-5 13-0-1 5-3-4 8-6-2 30-8-2 16-4-2	0-0-1 9-2-1 0-0-0 0-0-0 DNP DNP DNP DNP DNP 14-2-2 0-0-0 DNP		
MURRAY STATE NORTH PARK at Illinois at Ohio at Evansville JAMES MADISON UCF MERCER CINCINNATI CHRISTIAN at Ball State SAINT LOUIS LOYOLA MARYMOUNT vs Southeastern at UCF	11/08/13 11/10/13 11/13/13 11/17/13 11/20/13 11/23/13 11/26/13 11/29/13 11/30/13 12/4/13 12/07/13 12/14/13 12/21/13	77-74 v 113-50 v 52-64 72-76 92-100 81-49 v 85-70 v 108-117 94-58 v 69-50 v 65-67 v 69-73 v 89-46 v 62-90	WILLIAMS,L ### 8-1-1 ### 6-3-4 ### 5-4-1 ### 12-1-2 ### 10-1-4 ### 15-4-3 ### 11-8-4 ### 9-4-2 ### 1-5-2 ### 2-2-1 ### 5-1-1 ### 1-1-1	DAVIDSON,N DNP 5-3-2 0-0-0 DNP DNP 0-0-0 DNP DNP 7-2-5 3-0-0 DNP 0-0-0 3-0-0 3-0-0	ADEKOYA,JU 0-0-0 11-2-1 2-0-0 0-0-0 4-3-6 8-4-0 8-3-0 6-3-2 7-8-1 12-8-1 7-3-0 7-0-1 6-2-2 11-3-0	PETERS,ALE 12-8-1 9-4-3 7-3-1 16-13-1 30-3-1 15-2-1 16-3-3 22-9-5 13-0-1 5-3-4 8-6-2 30-8-2 16-4-2 3-5-0	0-0-1 9-2-1 0-0-0 0-0-0 DNP DNP DNP DNP 14-2-2 0-0-0 DNP 0-0-0 T-5-0 3-1-0		
MURRAY STATE NORTH PARK at Illinois at Ohio at Evansville JAMES MADISON UCF MERCER CINCINNATI CHRISTIAN at Ball State SAINT LOUIS LOYOLA MARYMOUNT vs Southeastern at UCF at ETSU	11/08/13 11/10/13 11/13/13 11/17/13 11/20/13 11/20/13 11/26/13 11/29/13 11/30/13 12/4/13 12/4/13 12/21/13 12/21/13 12/22/13	77-74 v 113-50 v 52-64 72-76 92-100 81-49 v 85-70 v 108-117 94-58 v 69-50 v 65-67 80-73 v 89-46 v 62-90 62-73	WILLIAMS,L / 8-1-1 / 6-3-4 - 5-4-1 - 2-1-1 - 8-2-4 / 12-1-2 / 10-1-4 - 15-4-3 / 11-8-4 / 9-4-2 - 1-5-2 / 2-2-1 / 5-1-1 - 1-1-1 - 7-2-5	DAVIDSON,N DNP 5-3-2 0-0-0 DNP DNP 0-0-0 DNP DNP 7-2-5 3-0-0 DNP 0-0-0 0-2-2 3-0-0 DNP	ADEKOYA,JU 0-0-0 11-2-1 2-0-0 0-0-0 4-3-6 8-4-0 8-3-0 6-3-2 7-8-1 12-8-1 7-3-0 7-0-1 6-2-2 11-3-0 4-6-0	PETERS,ALE 12-8-1 9-4-3 7-3-1 16-13-1 30-3-1 15-2-1 16-3-3 22-9-5 13-0-1 5-3-4 8-6-2 30-8-2 16-4-2 3-5-0 13-9-2	0-0-1 9-2-1 0-0-0 0-0-0 DNP DNP DNP DNP 14-2-2 0-0-0 DNP 0-0-0 7-5-0 3-1-0 2-3-1		
MURRAY STATE NORTH PARK at Illinois at Ohio at Evansville JAMES MADISON UCF MERCER CINCINNATI CHRISTIAN at Ball State SAINT LOUIS LOYOLA MARYMOUNT vs Southeastern at UCF at ETSU UIC	11/08/13 11/10/13 11/13/13 11/17/13 11/20/13 11/20/13 11/26/13 11/29/13 11/30/13 12/4/13 12/4/13 12/14/13 12/21/13 12/22/13 12/29/13 01/02/14	77-74 V 113-50 V 52-64 72-76 92-100 81-49 V 85-70 V 108-117 94-58 V 69-50 V 65-67 80-73 V 89-46 V 62-90 62-73 87-72 V	WILLIAMS,L / 8-1-1 / 6-3-4 - 5-4-1 - 2-1-1 - 8-2-4 / 12-1-2 / 10-1-4 - 15-4-3 / 11-8-4 / 9-4-2 - 1-5-2 / 2-2-1 / 5-1-1 - 1-1-1 - 7-2-5 / 11-1-3	DAVIDSON,N DNP 5-3-2 0-0-0 DNP DNP 0-0-0 DNP DNP 7-2-5 3-0-0 DNP 0-0-0 0-2-2 3-0-0 DNP	0-0-0 11-2-1 2-0-0 0-0-0 4-3-6 8-4-0 8-3-0 6-3-2 7-8-1 12-8-1 7-3-0 7-0-1 6-2-2 11-3-0 4-6-0 8-4-2	PETERS,ALE 12-8-1 9-4-3 7-3-1 16-13-1 30-3-1 15-2-1 16-3-3 22-9-5 13-0-1 5-3-4 8-6-2 30-8-2 16-4-2 3-5-0 13-9-2 9-4-0	0-0-1 9-2-1 0-0-0 0-0-0 DNP DNP DNP DNP 14-2-2 0-0-0 DNP 0-0-0 7-5-0 3-1-0 2-3-1 DNP		
MURRAY STATE NORTH PARK at Illinois at Ohio at Evansville JAMES MADISON UCF MERCER CINCINNATI CHRISTIAN at Ball State SAINT LOUIS LOYOLA MARYMOUNT vs Southeastern at UCF at ETSU UIC at Oakland	11/08/13 11/10/13 11/13/13 11/17/13 11/20/13 11/26/13 11/29/13 11/29/13 11/30/13 12/4/13 12/07/13 12/14/13 12/21/13 12/22/13 12/29/13 01/02/14 01/04/14	77-74 v 113-50 v 52-64 72-76 92-100 81-49 v 85-70 v 108-117 94-58 v 69-50 v 65-67 80-73 v 89-46 v 62-90 62-73 87-72 v 70-75	WILLIAMS,L / 8-1-1 / 6-3-4 - 5-4-1 - 2-1-1 - 8-2-4 / 12-1-2 / 10-1-4 - 15-4-3 / 11-8-4 / 9-4-2 - 1-5-2 / 2-2-1 / 5-1-1 - 1-1-1 - 7-2-5 / 11-1-3 - 11-1-1	DAVIDSON,N DNP 5-3-2 0-0-0 DNP DNP 0-0-0 DNP DNP 7-2-5 3-0-0 DNP 0-0-2 3-0-0 DNP 0-0-0 DNP	ADEKOYA,JU 0-0-0 11-2-1 2-0-0 0-0-0 4-3-6 8-4-0 8-3-0 6-3-2 7-8-1 12-8-1 7-3-0 7-0-1 6-2-2 11-3-0 4-6-0 8-4-2 2-0-1	PETERS,ALE 12-8-1 9-4-3 7-3-1 16-13-1 30-3-1 15-2-1 16-3-3 22-9-5 13-0-1 5-3-4 8-6-2 30-8-2 16-4-2 3-5-0 13-9-2 9-4-0 12-2-0	0-0-1 9-2-1 0-0-0 0-0-0 DNP DNP DNP DNP 14-2-2 0-0-0 DNP 0-0-0 7-5-0 3-1-0 2-3-1 DNP DNP		
MURRAY STATE NORTH PARK at Illinois at Ohio at Evansville JAMES MADISON UCF MERCER CINCINNATI CHRISTIAN at Ball State SAINT LOUIS LOYOLA MARYMOUNT vs Southeastern at UCF at ETSU UIC at Oakland WRIGHT STATE	11/08/13 11/10/13 11/13/13 11/17/13 11/20/13 11/26/13 11/29/13 11/29/13 11/30/13 12/4/13 12/21/13 12/22/13 12/22/13 01/02/14 01/04/14	77-74 v 113-50 v 52-64 72-76 92-100 81-49 v 85-70 v 108-117 94-58 v 69-50 v 65-67 80-73 v 89-46 v 62-90 62-73 87-72 v 70-75 45-62	WILLIAMS,L # 8-1-1 # 6-3-4 - 5-4-1 - 2-1-1 - 8-2-4 # 12-1-2 # 10-1-4 - 15-4 - 11-8-4 # 9-4-2 - 1-5-2 # 2-2-1 # 5-1-1 - 7-2-5 # 11-1-3 - 11-1-1 - 2-0-2	DAVIDSON,N DNP 5-3-2 0-0-0 DNP DNP 0-0-0 DNP DNP 7-2-5 3-0-0 DNP 0-0-0 0-2-2 3-0-0 DNP 0-0-0 DNP	0-0-0 11-2-1 2-0-0 0-0-0 4-3-6 8-4-0 8-3-0 6-3-2 7-8-1 12-8-1 7-3-0 7-0-1 6-2-2 11-3-0 4-6-0 8-4-2 2-0-1 0-5-1	PETERS,ALE 12-8-1 9-4-3 7-3-1 16-13-1 30-3-1 15-2-1 16-3-3 22-9-5 13-0-1 5-3-4 8-6-2 30-8-2 16-4-2 3-5-0 13-9-2 9-4-0 12-2-0 9-6-1	CHADWICK,D 0-0-1 9-2-1 0-0-0 0-0-0 DNP DNP DNP DNP 14-2-2 0-0-0 DNP 0-0-0 7-5-0 3-1-0 2-3-1 DNP DNP DNP DNP		
MURRAY STATE NORTH PARK at Illinois at Ohio at Evansville JAMES MADISON UCF MERCER CINCINNATI CHRISTIAN at Ball State SAINT LOUIS LOYOLA MARYMOUNT vs Southeastern at UCF at ETSU UIC at Oakland WRIGHT STATE at Detroit	11/08/13 11/10/13 11/13/13 11/17/13 11/20/13 11/26/13 11/26/13 11/26/13 11/20/13 12/4/13 12/07/13 12/14/13 12/21/13 12/22/13 01/02/14 01/04/14 01/10/14 01/15/14	77-74 V 113-50 V 52-64 72-76 92-100 81-49 V 85-70 V 108-117 94-58 V 65-67 80-73 V 89-46 V 62-90 62-73 87-72 V 70-75 45-62 78-70 V	WILLIAMS,L # 8-1-1 # 6-3-4 - 5-4-1 - 2-1-1 - 8-2-4 # 12-1-2 # 10-1-4 - 15-4-3 - 11-8-4 # 9-4-2 - 1-5-2 # 2-2-1 # 5-1-1 - 1-1-1 - 7-2-5 # 11-1-3 - 11-1-1 - 2-0-2 # 22-4-4	DAVIDSON,N DNP 5-3-2 0-0-0 DNP DNP 0-0-0 DNP DNP 7-2-5 3-0-0 DNP 0-0-0 0-2-2 3-0-0 DNP 0-0-0 DNP DNP	ADEKOYA,JU 0-0-0 11-2-1 2-0-0 0-0-0 4-3-6 8-4-0 8-3-0 6-3-2 7-8-1 12-8-1 7-3-0 7-0-1 6-2-2 11-3-0 4-6-0 8-4-2 2-0-1 0-5-1 11-9-2	PETERS,ALE 12-8-1 9-4-3 7-3-1 16-13-1 30-3-1 15-2-1 16-3-3 22-9-5 13-0-1 5-3-4 8-6-2 30-8-2 16-4-2 3-5-0 13-9-2 9-4-0 12-2-0 9-6-1 0-1-3	CHADWICK,D 0-0-1 9-2-1 0-0-0 0-0-0 DNP DNP DNP 14-2-2 0-0-0 DNP 0-0-0 7-5-0 3-1-0 2-3-1 DNP DNP DNP DNP DNP		
MURRAY STATE NORTH PARK at Illinois at Ohio at Evansville JAMES MADISON UCF MERCER CINCINNATI CHRISTIAN at Ball State SAINT LOUIS LOYOLA MARYMOUNT vs Southeastern at UCF at ETSU UIC at Oakland WRIGHT STATE at Detroit MILWAUKEE	11/08/13 11/10/13 11/13/13 11/17/13 11/20/13 11/20/13 11/26/13 11/29/13 11/30/13 12/4/13 12/07/13 12/14/13 12/22/13 12/22/13 12/22/13 01/02/14 01/10/14 01/10/14	77-74 V 113-50 V 52-64 72-76 92-100 81-49 V 85-70 V 108-117 94-58 V 69-50 V 65-67 80-73 V 89-46 V 62-90 62-73 87-72 V 70-75 45-62 V 75-62 V	WILLIAMS,L # 8-1-1 # 6-3-4 - 5-4-1 - 2-1-1 - 8-2-4 # 12-1-2 # 10-1-4 - 15-4-3 # 11-8-4 # 9-4-2 - 1-5-2 # 2-2-1 # 5-1-1 - 1-1-1 - 7-2-5 # 11-1-3 - 11-1-3 - 11-1-1 - 2-0-2 # 22-4-4 # 12-4-2	DAVIDSON,N DNP 5-3-2 0-0-0 DNP DNP 0-0-0 DNP T-2-5 3-0-0 DNP 0-0-0 0-2-2 3-0-0 DNP DNP DNP DNP	ADEKOYA,JU 0-0-0 11-2-1 2-0-0 0-0-0 4-3-6 8-4-0 8-3-0 6-3-2 7-8-1 12-8-1 7-3-0 7-0-1 6-2-2 11-3-0 4-6-0 8-4-2 2-0-1 0-5-1 11-9-2 0-5-2	PETERS,ALE 12-8-1 9-4-3 7-3-1 16-13-1 30-3-1 15-2-1 16-3-3 22-9-5 13-0-1 5-3-4 8-6-2 30-8-2 16-4-2 3-5-0 13-9-2 9-4-0 12-2-0 9-6-1 0-1-3 4-6-1	0-0-1 9-2-1 0-0-0 0-0-0 DNP DNP DNP DNP 14-2-2 0-0-0 DNP 0-0-0 7-5-0 3-1-0 2-3-1 DNP DNP DNP DNP		
MURRAY STATE NORTH PARK at Illinois at Ohio at Evansville JAMES MADISON UCF MERCER CINCINNATI CHRISTIAN at Ball State SAINT LOUIS LOYOLA MARYMOUNT vs Southeastern at UCF at ETSU UIC at Oakland WRIGHT STATE at Detroit	11/08/13 11/10/13 11/13/13 11/17/13 11/20/13 11/20/13 11/26/13 11/29/13 11/30/13 12/4/13 12/21/13 12/22/13 12/22/13 12/29/13 01/02/14 01/10/14 01/10/14 01/15/14 01/18/14	77-74 V 113-50 V 52-64 72-76 92-100 81-49 V 85-70 V 108-117 94-58 V 69-50 V 65-67 80-73 V 89-46 V 62-90 62-73 87-72 V 70-75 45-62 V 75-62 V 74-71 V	WILLIAMS,L ### 8-1-1 ### 6-3-4 ### 5-4-1 ### 12-1-2 ### 10-1-4 ### 15-4-3 ### 11-8-4 ### 9-4-2 ### 1-5-2 ### 2-2-1 ### 5-1-1 ### 1-1-1 ### 7-2-5 ### 11-1-3 ### 11-1-1 ### 20-2 ### 22-4-4 ### 12-4-2 ### 12-4-2 ### 12-4-2 ### 12-4-2 ### 12-4-2 ### 12-4-2 ### 12-4-2 ### 12-4-2 ### 12-4-2 ### 12-4-2	DAVIDSON,N DNP 5-3-2 0-0-0 DNP DNP 0-0-0 DNP T-2-5 3-0-0 DNP 0-0-0 0-2-2 3-0-0 DNP DNP DNP DNP DNP DNP DNP DNP	0-0-0 11-2-1 2-0-0 0-0-0 4-3-6 8-4-0 8-3-0 6-3-2 7-8-1 12-8-1 7-3-0 7-0-1 6-2-2 11-3-0 4-6-0 8-4-2 2-0-1 0-5-1 11-9-2 0-5-2 13-5-1	PETERS,ALE 12-8-1 9-4-3 7-3-1 16-13-1 30-3-1 15-2-1 16-3-3 22-9-5 13-0-1 5-3-4 8-6-2 30-8-2 16-4-2 3-5-0 13-9-2 9-4-0 12-2-0 9-6-1 0-1-3 4-6-1 9-7-0	0-0-1 9-2-1 0-0-0 0-0-0 DNP DNP DNP DNP 14-2-2 0-0-0 DNP 0-0-0 7-5-0 3-1-0 2-3-1 DNP DNP DNP DNP		
MURRAY STATE NORTH PARK at Illinois at Ohio at Evansville JAMES MADISON UCF MERCER CINCINNATI CHRISTIAN at Ball State SAINT LOUIS LOYOLA MARYMOUNT vs Southeastern at UCF at ETSU UIC at Oakland WRIGHT STATE at Detroit MILWAUKEE at Youngstown State	11/08/13 11/10/13 11/13/13 11/17/13 11/20/13 11/20/13 11/26/13 11/29/13 11/30/13 12/4/13 12/07/13 12/14/13 12/22/13 12/22/13 12/22/13 01/02/14 01/10/14 01/10/14	77-74 V 113-50 V 52-64 72-76 92-100 81-49 V 85-70 V 108-117 94-58 V 69-50 V 65-67 80-73 V 89-46 V 62-90 62-73 87-72 V 70-75 45-62 78-70 V 75-62 V 74-71 V 50-69	WILLIAMS,L ### 8-1-1 ### 6-3-4 ### 5-4-1 ### 12-1-2 ### 10-1-4 ### 15-4-3 ### 11-8-4 ### 9-4-2 ### 1-5-2 ### 2-2-1 ### 5-1-1 ### 1-1-1 ### 7-2-5 ### 11-1-3 ### 11-1-1 ### 20-2 ### 22-4-4 ### 12-4-2 ### 12-4-2 ### 22-1-2 ### 3-2-3	DAVIDSON,N DNP 5-3-2 0-0-0 DNP DNP 0-0-0 DNP T-2-5 3-0-0 DNP 0-0-0 0-2-2 3-0-0 DNP DNP DNP DNP	0-0-0 11-2-1 2-0-0 0-0-0 4-3-6 8-4-0 8-3-0 6-3-2 7-8-1 12-8-1 7-3-0 7-0-1 6-2-2 11-3-0 4-6-0 8-4-2 2-0-1 0-5-1 11-9-2 0-5-2 13-5-1 3-7-2 12-5-1	PETERS,ALE 12-8-1 9-4-3 7-3-1 16-13-1 30-3-1 15-2-1 16-3-3 22-9-5 13-0-1 5-3-4 8-6-2 30-8-2 16-4-2 3-5-0 13-9-2 9-4-0 12-2-0 9-6-1 0-1-3 4-6-1 9-7-0 10-1-1 8-7-1	0-0-1 9-2-1 0-0-0 0-0-0 DNP DNP DNP DNP 14-2-2 0-0-0 DNP 0-0-0 3-1-0 2-3-1 DNP		
MURRAY STATE NORTH PARK at Illinois at Ohio at Evansville JAMES MADISON UCF MERCER CINCINNATI CHRISTIAN at Ball State SAINT LOUIS LOYOLA MARYMOUNT vs Southeastern at UCF at ETSU UIC at Oakland WRIGHT STATE at Detroit MILWAUKEE at Youngstown State at Cleveland State GREEN BAY at UIC	11/08/13 11/10/13 11/13/13 11/17/13 11/20/13 11/23/13 11/26/13 11/29/13 11/29/13 12/4/13 12/07/13 12/21/13 12/21/13 12/22/13 12/22/13 12/29/13 01/02/14 01/10/14 01/15/14 01/18/14 01/23/14 1/25/14 01/29/14 2-1-14	77-74 V 113-50 V 52-64 72-76 92-100 81-49 V 85-70 V 108-117 94-58 V 69-50 V 65-67 80-73 V 89-46 V 62-90 62-73 87-72 V 70-75 45-62 V 74-71 V 50-69 75-60 V 70-46 V	WILLIAMS,L ### 8-1-1 ### 6-3-4 ### 5-4-1 ### 12-1-2 ### 10-1-4 ### 15-4-3 ### 11-8-4 ### 9-4-2 ### 12-2-1 ### 15-1 ### 1-1-1 ### 7-2-5 ### 11-1-3 ### 11-1-1 ### 2-0-2 ### 22-4-4 ### 12-4-2 ### 22-1-2 ### 3-3-8 ### 9-4-2	DAVIDSON,N DNP 5-3-2 0-0-0 DNP DNP 0-0-0 DNP DNP 7-2-5 3-0-0 DNP 0-0-0 0-2-2 3-0-0 DNP	ADEKOYA,JU 0-0-0 11-2-1 2-0-0 0-0-0 4-3-6 8-4-0 8-3-0 6-3-2 7-8-1 12-8-1 7-3-0 7-0-1 6-2-2 11-3-0 4-6-0 8-4-2 2-0-1 0-5-1 11-9-2 0-5-2 13-5-1 3-5-1 5-2-1	PETERS,ALE 12-8-1 9-4-3 7-3-1 16-13-1 30-3-1 15-2-1 16-3-3 22-9-5 13-0-1 5-3-4 8-6-2 30-8-2 16-4-2 3-5-0 13-9-2 9-4-0 12-2-0 9-6-1 0-1-3 4-6-1 9-7-0 10-1-1 8-7-1 6-5-3	0-0-1 9-2-1 0-0-0 0-0-0 DNP DNP DNP DNP 14-2-2 0-0-0 DNP 0-0-0 3-1-0 2-3-1 DNP		
MURRAY STATE NORTH PARK at Illinois at Ohio at Evansville JAMES MADISON UCF MERCER CINCINNATI CHRISTIAN at Ball State SAINT LOUIS LOYOLA MARYMOUNT vs Southeastern at UCF at ETSU UIC at Oakland WRIGHT STATE at Detroit MILWAUKEE at Youngstown State at Cleveland State GREEN BAY at UIC DETROIT	11/08/13 11/10/13 11/13/13 11/17/13 11/20/13 11/23/13 11/26/13 11/29/13 11/30/13 12/4/13 12/07/13 12/14/13 12/22/13 12/22/13 12/22/13 01/02/14 01/10/14 01/15/14 01/18/14 01/23/14 1/25/14 01/29/14 2-1-14 02/07/14	77-74 V 113-50 V 52-64 72-76 92-100 81-49 V 85-70 V 108-117 94-58 V 69-50 V 65-67 80-73 V 89-46 V 62-90 62-73 87-72 V 70-75 45-62 78-70 V 75-62 V 74-71 V 50-69 75-60 V 70-46 V 57-59	WILLIAMS,L # 8-1-1 # 6-3-4 - 5-4-1 - 2-1-1 - 8-2-4 # 12-1-2 # 10-1-4 - 15-4 - 11-8-4 # 9-4-2 - 1-5-2 # 2-2-1 # 5-1-1 - 7-2-5 # 11-1-3 - 11-1-1 - 2-0-2 # 22-4-4 # 12-4-2 # 3-2-3 # 5-3-8 # 9-4-2 8-0-3	DAVIDSON,N DNP 5-3-2 0-0-0 DNP DNP 0-0-0 DNP DNP 7-2-5 3-0-0 DNP 0-0-0 0-2-2 3-0-0 DNP	ADEKOYA,JU 0-0-0 11-2-1 2-0-0 0-0-0 4-3-6 8-4-0 8-3-0 6-3-2 7-8-1 12-8-1 7-3-0 7-0-1 6-2-2 11-3-0 4-6-0 8-4-2 2-0-1 0-5-1 11-9-2 0-5-2 13-5-1 3-7-2 12-5-1 5-4-1	PETERS,ALE 12-8-1 9-4-3 7-3-1 16-13-1 30-3-1 15-2-1 16-3-3 22-9-5 13-0-1 5-3-4 8-6-2 30-8-2 16-4-2 3-5-0 13-9-2 9-4-0 12-2-0 9-6-1 0-1-3 4-6-1 9-7-0 10-1-1 8-7-1 6-5-3 16-4-1	0-0-1 9-2-1 0-0-0 0-0-0 DNP DNP DNP DNP 14-2-2 0-0-0 0-0-0 3-1-0 2-3-1 DNP		
MURRAY STATE NORTH PARK at Illinois at Ohio at Evansville JAMES MADISON UCF MERCER CINCINNATI CHRISTIAN at Ball State SAINT LOUIS LOYOLA MARYMOUNT vs Southeastern at UCF at ETSU UIC at Oakland WRIGHT STATE at Detroit MILWAUKEE at Youngstown State at Cleveland State GREEN BAY at UIC DETROIT OAKLAND	11/08/13 11/10/13 11/13/13 11/17/13 11/20/13 11/26/13 11/26/13 11/29/13 11/30/13 12/4/13 12/21/13 12/22/13 12/22/13 12/29/13 01/02/14 01/10/14 01/15/14 01/15/14 01/23/14 1/25/14 01/29/14 01/29/14 01/29/14 01/29/14	77-74 V 113-50 V 52-64 72-76 92-100 81-49 V 85-70 V 108-11-9 94-58 V 69-50 V 65-67 80-73 V 89-46 V 62-90 62-73 87-72 V 70-75 45-62 V 70-75 45-62 V 74-71 V 50-69 75-60 V 70-46 V 70-46 57-59 63-60 V	WILLIAMS,L # 8-1-1 # 6-3-4 - 5-4-1 - 2-1-1 - 8-2-4 # 12-1-2 # 10-1-4 - 15-4-3 - 11-8-4 # 9-4-2 - 1-5-2 # 2-2-1 # 5-1-1 - 1-1-1 - 7-2-5 # 11-1-3 - 11-1-1 - 2-0-2 # 22-4-4 # 12-4-2 # 2-1-2 - 3-2-3 # 5-3-8 # 9-4-2 - 8-0-3 # 0-0-3	DAVIDSON,N DNP 5-3-2 0-0-0 DNP DNP 0-0-0 DNP DNP 7-2-5 3-0-0 DNP 0-0-0 0-2-2 3-0-0 DNP	ADEKOYA,JU 0-0-0 11-2-1 2-0-0 0-0-0 4-3-6 8-4-0 8-3-0 6-3-2 7-8-1 12-8-1 7-3-0 7-0-1 6-2-2 11-3-0 4-6-0 8-4-2 2-0-1 0-5-1 11-9-2 0-5-2 13-5-1 3-7-2 12-5-1 5-2-1 5-4-1 4-4-1	PETERS,ALE 12-8-1 9-4-3 7-3-1 16-13-1 30-3-1 15-2-1 16-3-3 22-9-5 13-0-1 5-3-4 8-6-2 30-8-2 16-4-2 3-5-0 13-9-2 9-4-0 12-2-0 9-6-1 0-1-3 4-6-1 9-7-0 10-1-1 8-7-1 6-5-3 16-4-1 13-3-1	0-0-1 9-2-1 0-0-0 0-0-0 DNP DNP DNP DNP 14-2-2 0-0-0 DNP 0-0-0 3-1-0 2-3-1 DNP		
MURRAY STATE NORTH PARK at Illinois at Ohio at Evansville JAMES MADISON UCF MERCER CINCINNATI CHRISTIAN at Ball State SAINT LOUIS LOYOLA MARYMOUNT vs Southeastern at UCF at ETSU UIC at Oakland WRIGHT STATE at Detroit MILWAUKEE at Youngstown State at Cleveland State GREEN BAY at UIC DETROIT OAKLAND at Milwaukee	11/08/13 11/10/13 11/13/13 11/17/13 11/20/13 11/26/13 11/26/13 11/29/13 11/30/13 12/4/13 12/21/13 12/21/13 12/22/13 12/29/13 01/02/14 01/04/14 01/15/14 01/15/14 01/23/14 1/25/14 01/29/14 01/29/14 01/29/14 01/29/14 01/29/14 01/29/14 01/25/14 01/29/14 01/25/14	77-74 V 113-50 V 52-64 72-76 92-100 81-49 V 85-70 V 108-118 V 69-50 V 65-67 80-73 V 89-46 V 62-90 62-73 87-72 V 70-75 45-62 V 74-71 V 50-69 75-60 V 70-46 70-46 V 77-62 V	WILLIAMS,L ### 8-1-1 ### 6-3-4	DAVIDSON,N DNP 5-3-2 0-0-0 DNP DNP 0-0-0 DNP DNP 7-2-5 3-0-0 DNP 0-0-0 0-2-2 3-0-0 DNP	ADEKOYA,JU 0-0-0 11-2-1 2-0-0 0-0-0 4-3-6 8-4-0 8-3-0 6-3-2 7-8-1 12-8-1 7-3-0 7-0-1 6-2-2 11-3-0 4-6-0 8-4-2 2-0-1 0-5-1 11-9-2 0-5-2 13-5-1 3-7-2 12-5-1 5-2-1 5-4-1 4-4-1 8-2-2	PETERS,ALE 12-8-1 9-4-3 7-3-1 16-13-1 30-3-1 15-2-1 16-3-3 22-9-5 13-0-1 5-3-4 8-6-2 30-8-2 16-4-2 3-5-0 13-9-2 9-4-0 12-2-0 9-6-1 0-1-3 4-6-1 9-7-0 10-1-1 8-7-1 6-5-3 16-4-1 13-3-1 8-4-0	0-0-1 9-2-1 0-0-0 0-0-0 DNP DNP DNP DNP 14-2-2 0-0-0 DNP 0-0-0 7-5-0 3-1-0 2-3-1 DNP		
MURRAY STATE NORTH PARK at Illinois at Ohio at Evansville JAMES MADISON UCF MERCER CINCINNATI CHRISTIAN at Ball State SAINT LOUIS LOYOLA MARYMOUNT vs Southeastern at UCF at ETSU UIC at Oakland WRIGHT STATE at Detroit MILWAUKEE at Youngstown State at Cleveland State GREEN BAY at UIC DETROIT OAKLAND	11/08/13 11/10/13 11/13/13 11/17/13 11/20/13 11/26/13 11/26/13 11/29/13 11/30/13 12/4/13 12/21/13 12/22/13 12/22/13 12/29/13 01/02/14 01/10/14 01/15/14 01/15/14 01/23/14 1/25/14 01/29/14 01/29/14 01/29/14 01/29/14	77-74 V 113-50 V 52-64 72-76 92-100 81-49 V 85-70 V 108-11-9 94-58 V 69-50 V 65-67 80-73 V 89-46 V 62-90 62-73 87-72 V 70-75 45-62 V 70-75 45-62 V 74-71 V 50-69 75-60 V 70-46 V 70-46 57-59 63-60 V	WILLIAMS,L # 8-1-1 # 6-3-4 - 5-4-1 - 2-1-1 # 8-2-4 # 12-1-2 # 10-1-4 - 15-4-3 # 11-8-4 # 9-4-2 - 1-5-2 # 2-2-1 # 5-1-1 - 1-1-1 - 7-2-5 # 11-1-3 11-1-1 2-0-2 # 22-4-4 # 12-4-2 # 3-2-3 # 5-3-8 # 9-4-2 # 8-0-3 # 9-1-2 - 5-2-0	DAVIDSON,N DNP 5-3-2 0-0-0 DNP DNP 0-0-0 DNP DNP 7-2-5 3-0-0 DNP 0-0-0 0-2-2 3-0-0 DNP	ADEKOYA,JU 0-0-0 11-2-1 2-0-0 0-0-0 4-3-6 8-4-0 8-3-0 6-3-2 7-8-1 12-8-1 7-3-0 7-0-1 6-2-2 11-3-0 4-6-0 8-4-2 2-0-1 0-5-1 11-9-2 0-5-2 13-5-1 3-7-2 12-5-1 5-2-1 5-4-1 4-4-1	PETERS,ALE 12-8-1 9-4-3 7-3-1 16-13-1 30-3-1 15-2-1 16-3-3 22-9-5 13-0-1 5-3-4 8-6-2 30-8-2 16-4-2 3-5-0 13-9-2 9-4-0 12-2-0 9-6-1 0-1-3 4-6-1 9-7-0 10-1-1 8-7-1 6-5-3 16-4-1 13-3-1	0-0-1 9-2-1 0-0-0 0-0-0 DNP DNP DNP DNP 14-2-2 0-0-0 DNP 0-0-0 3-1-0 2-3-1 DNP		

2013-14 Valparaiso Men's Basketball Valparaiso Game-by-Game Highs (as of Feb 24, 2014) All games

Opponent	Date	Score	Points	Rebounds	Assists	Steals	Blocked shots
MURRAY STATE	11/08/13	77-74	16-COLEMAN, Jordan	8-PETERS, Alec COLEMAN, Jordan	3-YEO, Clay	1-PETERS, Alec CAPOBIANCO, Bob DORITY, LaVonte YEO, Clay WILLIAMS, Lexus COLEMAN, Jordan	2-GUEYE, Moussa
NORTH PARK at Illinois	11/10/13 11/13/13		21-DORITY, LaVonte 15-COLEMAN, Jordan		5-YEO, Clay 2-DORITY, LaVonte COLEMAN, Jordan	4-WILLIAMS, Lexus 2-GUEYE, Moussa	4-FERNANDEZ, Vas 3-GUEYE, Moussa
at Ohio at Evansville	11/17/13 11/20/13		20-DORITY, LaVonte 30-PETERS, Alec	13-PETERS, Alec 4-GUEYE, Moussa	3-DORITY, LaVonte 6-ADEKOYA, Jubril	3-PETERS, Alec 1-DORITY, LaVonte ADEKOYA, Jubril	2-GUEYE, Moussa 4-GUEYE, Moussa
						PETERS, Alec WILLIAMS, Lexus	
JAMES MADISON	11/23/13	81-49	16-COLEMAN, Jordan	11-GUEYE, Moussa	5-DORITY, LaVonte	4-WILLIAMS, Lexus	None
UCF	11/26/13	85-70	16-PETERS, Alec	9-CAPOBIANCO, Bo	4-WILLIAMS, Lexus	3-CAPOBIANCO, Bo	3-CAPOBIANCO, Bo
MERCER	11/29/13	108-117	31-DORITY, LaVonte	10-CAPOBIANCO, Bo	6-DORITY, LaVonte	2-WILLIAMS, Lexus	None
CINCINNATI CHRISTIAN	11/30/13		14-CHADWICK, David	•	•	3-WILLIAMS, Lexus	2-GUEYE, Moussa
at Ball State	12/4/13	69-50	16-DORITY, LaVonte	8-ADEKOYA, Jubril	4-PETERS, Alec	2-WILLIAMS, Lexus	3-GUEYE, Moussa
SAINT LOUIS	12/07/13	65-67	21-DORITY, LaVonte	13-GUEYE, Moussa	2-WILLIAMS, Lexus PETERS, Alec GUEYE, Moussa COLEMAN, Jordan	2-DORITY, LaVonte	4-GUEYE, Moussa
LOYOLA MARYMOUNT	12/14/13	80-73	30-PETERS, Alec	8-PETERS, Alec GUEYE, Moussa	3-DORITY, LaVonte YEO, Clay	2-ADEKOYA, Jubril	2-GUEYE, Moussa
vs Southeastern	12/21/13	89-46	18-DORITY, LaVonte	7-FERNANDEZ, Vas	5-CARTER, Keith	2-YEO, Clay DAVIDSON, Nick PETERS, Alec GUEYE, Moussa CARTER, Keith	3-GUEYE, Moussa FERNANDEZ, Vashi
at UCF	12/22/13	62-90	14-DORITY, LaVonte	5-PETERS, Alec CAPOBIANCO, Bob	4-CARTER, Keith	1-DORITY, LaVonte CARTER, Keith	1-COLEMAN, Jordan GUEYE, Moussa
at ETSU	12/29/13	62-73	14-DORITY, LaVonte	14-FERNANDEZ, Vas	5-WILLIAMS, Lexus	2-PETERS, Alec COLEMAN, Jordan	3-FERNANDEZ, Vas
UIC	01/02/14	87-72	19-CARTER, Keith	6-COLEMAN, Jordan	6-DORITY, LaVonte	2-CARTER, Keith	2-FERNANDEZ, Vas
at Oakland	01/04/14	70-75	20-DORITY, LaVonte	11-GUEYE, Moussa	5-DORITY, LaVonte	4-ADEKOYA, Jubril	3-FERNANDEZ, Vas
WRIGHT STATE	01/10/14	45-62	10-COLEMAN, Jordan	7-FERNANDEZ, Vas GUEYE, Moussa	2-DORITY, LaVonte CARTER, Keith WILLIAMS, Lexus COLEMAN, Jordan	3-WILLIAMS, Lexus	5-FERNANDEZ, Vas
at Detroit	01/15/14	78-70	22-WILLIAMS, Lexus	9-ADEKOYA, Jubril	4-WILLIAMS, Lexus	1-YEO, Clay CAPOBIANCO, Bob WILLIAMS, Lexus ADEKOYA, Jubril	1-GUEYE, Moussa FERNANDEZ, Vashi
MILWAUKEE	01/18/14	75-62	27-DORITY, LaVonte	12-GUEYE, Moussa	5-CARTER, Keith	2-DORITY, LaVonte	2-GUEYE, Moussa FERNANDEZ, Vashi
at Youngstown State	01/23/14	74-71	27-DORITY, LaVonte	7-PETERS, Alec	2-WILLIAMS, Lexus	1-CARTER, Keith GUEYE, Moussa DORITY, LaVonte ADEKOYA, Jubril FERNANDEZ, Vashi WILLIAMS, Lexus	2-FERNANDEZ, Vas

2013-14 Valparaiso Men's Basketball Valparaiso Game-by-Game Highs (as of Feb 24, 2014) All games

Opponent	Date	Score	Points	Rebounds	Assists	Steals	Blocked shots
at Cleveland State	1/25/14	50-69	10-DORITY, LaVonte PETERS, Alec	7-ADEKOYA, Jubril	3-WILLIAMS, Lexus	2-ADEKOYA, Jubril	2-FERNANDEZ, Vas
GREEN BAY	01/29/14	75-60	26-DORITY, LaVonte	7-PETERS, Alec	8-WILLIAMS, Lexus	3-CARTER, Keith	4-FERNANDEZ, Vas
at UIC	2-1-14	70-46	33-DORITY, LaVonte	7-FERNANDEZ, Vas	3-CAPOBIANCO, Bo PETERS, Alec	3-DORITY, LaVonte	7-FERNANDEZ, Vas
DETROIT	02/07/14	57-59	16-PETERS, Alec	6-GUEYE, Moussa	4-DORITY, LaVonte	2-CAPOBIANCO, Bo CARTER, Keith	4-GUEYE, Moussa
OAKLAND	02/09/14	63-60	13-PETERS, Alec	9-CAPOBIANCO, Bo	5-DORITY, LaVonte	2-PETERS, Alec	7-GUEYE, Moussa
at Milwaukee	02/15/14	77-62	19-DORITY, LaVonte	11-COLEMAN, Jordan	2-CARTER, Keith WILLIAMS, Lexus DORITY, LaVonte ADEKOYA, Jubril	2-PETERS, Alec WILLIAMS, Lexus	4-GUEYE, Moussa
at Green Bay	2/20/14	53-67	11-ADEKOYA, Jubril PETERS, Alec	5-CAPOBIANCO, Bo PETERS, Alec GUEYE, Moussa	3-CARTER, Keith	2-ADEKOYA, Jubril WILLIAMS, Lexus	5-GUEYE, Moussa
YOUNGSTOWN STATE	02/22/14	68-66	22-PETERS, Alec	8-FERNANDEZ, Vas	6-DORITY, LaVonte CARTER, Keith	3-PETERS, Alec	2-FERNANDEZ, Vas

Individual Career History

							ADEKOYA	, Jubi	ʻil											
			Total		3-Point													- 1	Scori	ng
Season	gp-gs	min/avg	fg-fga	pct	fg-fga	pct	ft-fta	pct	off	def	tot	avg	pf	fo	ast	to	blk	stl	pts	avg
2013-14	29-20	561/19.3	64-116	.552	5-24	.208	44-70	.629	18	83	101	3.5	61	1	31	36	2	15	177	6.1
TOTAL	29-20	561/19.3	64-116	.552	5-24	.208	44-70	.629	18	83	101	3.5	61	1	31	36	2	15	177	6.1

CAPOBIANCO, Bobby

			Total				F-Throw	ıs		Rebo	ounds								Scori	ng
Season	gp-gs	min/avg	fg-fga	pct	fg-fga	pct	ft-fta	pct	off	def	tot	avg	pf	fo	ast	to	blk	stl	pts	avg
2010-11*	26-0	165/6.3	9-19	.474	0-3	.000	8-16	.500	14	17	31	1.2	44	0	6	9	3	3	26	1.0
2012-13	30-1	487/16.2	70-127	.551	6-17	.353	32-51	.627	49	85	134	4.5	66	2	20	31	12	14	178	5.9
2013-14	29-5	509/17.6	60-119	.504	19-45	.422	47-66	.712	31	83	114	3.9	62	4	33	38	10	13	186	6.4
TOTAL	59-6	996/16.9	130-246	.528	25-62	.403	79-117	.675	80	168	248	4.2	128	6	53	69	22	27	364	6.2
All*	85-6	1161/13.7	139-265	.525	25-65	.385	87-133	.654	94	185	279	3.3	172	6	59	78	25	30	390	4.6

^{*} Statistics from prior team/school

CARTER.	Keith	

			Total	Total		t	F-Throw	ıs		Rebo	unds								Scori	ng
Season	gp-gs	min/avg	fg-fga	pct	fg-fga	pct	ft-fta	pct	off	def	tot	avg	pf	fo	ast	to	blk	stl	pts	avg
2012-13*	3-0	39/13.0	3-4	.750	2-2	1.000	1-3	.333	0	3	3	1.0	3	0	3	1	0	1	9	3.0
2013-14	17-3	302/17.8	32-77	.416	14-39	.359	19-29	.655	2	30	32	1.9	35	1	34	31	2	17	97	5.7
TOTAL	17-3	302/17.8	32-77	.416	14-39	.359	19-29	.655	2	30	32	1.9	35	1	34	31	2	17	97	5.7
All*	20-3	341/17.1	35-81	.432	16-41	.390	20-32	.625	2	33	35	1.8	38	1	37	32	2	18	106	5.3

^{*} Statistics from prior team/school

CHADWICK, David

			Total	1	3-Point		F-Throw	ıs		Rebo	unds								Scori	ng
Season	gp-gs	min/avg	fg-fga	pct	fg-fga	pct	ft-fta	pct	off	def	tot	avg	pf	fo	ast	to	blk	stl	pts	avg
2010-11*	22-0	138/6.3	16-27	.593	1-8	.125	2-4	.500	6	15	21	1.0	11	0	4	4	3	1	35	1.6
2011-12*	30-0	209/7.0	19-42	.452	3-10	.300	4-4	1.000	5	22	27	0.9	18	0	3	11	7	6	45	1.5
2013-14	12-0	84/7.0	15-29	.517	4-10	.400	1-4	.250	5	8	13	1.1	1	0	5	4	2	2	35	2.9
TOTAL	12-0	84/7.0	15-29	.517	4-10	.400	1-4	.250	5	8	13	1.1	1	0	5	4	2	2	35	2.9
All*	64-0	431/6.7	50-98	.510	8-28	.286	7-12	.583	16	45	61	1.0	30	0	12	19	12	9	115	1.8

^{*} Statistics from prior team/school

COLEMAN, Jordan

			Total		3-Point		F-Throw	rs		Rebo	unds								Scori	ng
Season	gp-gs	min/avg	fg-fga	pct	fg-fga	pct	ft-fta	pct	off	def	tot	avg	pf	fo	ast	to	blk	stl	pts	avg
2010-11*	2-0	8/4.0	0-1	.000	0-0	.000	0-0	.000	0	3	3	1.5	0	0	1	0	1	0	0	0.0
2012-13	29-0	432/14.9	46-109	.422	11-37	.297	25-43	.581	25	48	73	2.5	45	1	11	25	9	18	128	4.4
2013-14	27-9	586/21.7	67-159	.421	11-49	.224	84-105	.800	32	67	99	3.7	51	1	32	32	14	11	229	8.5
TOTAL	56-9	1018/18.2	113-268	.422	22-86	.256	109-148	.736	57	115	172	3.1	96	2	43	57	23	29	357	6.4
All*	58-9	1026/17.7	113-269	.420	22-86	.256	109-148	.736	57	118	175	3.0	96	2	44	57	24	29	357	6.2

^{*} Statistics from prior team/school

DV	/IDSON.	Nick	
יחט	VIDOCIA.	INICK	

			Total		3-Point		F-Throv	vs		Rebo	unds								Scori	ng
Season	gp-gs	min/avg	fg-fga	pct	fg-fga	pct	ft-fta	pct	off	def	tot	avg	pf	fo	ast	to	blk	stl	pts	avg
2013-14	12-0	65/5.4	7-15	.467	2-5	.400	6-6	1.000	2	6	8	0.7	1	0	9	3	0	3	22	1.8
TOTAL	12-0	65/5 4	7-15	467	2-5	400	6-6	1 000	2	6	8	0.7	1	0	9	3	0	3	22	18

Individual Career History

						DORITY, Lavonte														
			Total								ounds								Scori	ng
Season	gp-gs	min/avg	fg-fga	pct	fg-fga	pct	ft-fta	pct	off	def	tot	avg	pf	fo	ast	to	blk	stl	pts	avg
2010-11*	26-0	149/5.7	6-19	.316	2-7	.286	4-4	1.000	2	6	8	0.3	14	0	11	14	0	2	18	0.7
2011-12*	9-7	136/15.1	8-25	.320	5-11	.455	6-6	1.000	4	6	10	1.1	10	0	16	7	0	2	27	3.0
2012-13	25-4	533/21.3	65-175	.371	23-74	.311	62-75	.827	9	21	30	1.2	45	0	47	52	2	18	215	8.6
2013-14	29-29	890/30.7	147-317	.464	60-138	.435	128-150	.853	15	59	74	2.6	48	0	75	60	2	18	482	16.6
TOTAL	54-33	1423/26.4	212-492	.431	83-212	.392	190-225	.844	24	80	104	1.9	93	0	122	112	4	36	697	12.9
All*	89-40	1708/19.2	226-536	.422	90-230	.391	200-235	.851	30	92	122	1.4	117	0	149	133	4	40	742	8.3

^{*} Statistics from prior team/school

			Total		3-Point	- 1	F-Throw	s		Rebo	unds								Scori	ng
Season	gp-gs	min/avg	fg-fga	pct	fg-fga	pct	ft-fta	pct	off	def	tot	avg	pf	fo	ast	to	blk	stl	pts	avg
2012-13	27-0	197/7.3	13-22	.591	0-0	.000	4-14	.286	10	28	38	1.4	29	0	4	18	14	2	30	1.1
2013-14	29-14	557/19.2	43-76	.566	0-0	.000	35-72	.486	44	106	150	5.2	85	6	6	31	50	9	121	4.2
TOTAL	56-14	754/13.5	56-98	.571	0-0	.000	39-86	.453	54	134	188	3.4	114	6	10	49	64	11	151	2.7
·		•				·						•								
							GUEYE. N													

			Total		3-Point F-Throws Rebounds pct fg-fga pct ft-fta pct off def tot avg												1	Scori	ng	
Season	gp-gs	min/avg	fg-fga	pct	fg-fga	pct	ft-fta	pct	off	def	tot	avg	pf	fo	ast	to	blk	stl	pts	avg
2011-12*	12-3	96/8.0	5-13	.385	0-0	.000	8-12	.667	9	13	22	1.8	22	0	2	17	11	0	18	1.5
2012-13*	36-27	556/15.4	19-51	.373	0-0	.000	11-26	.423	48	93	141	3.9	98	3	3	44	52	9	49	1.4
2013-14	29-15	473/16.3	49-84	.583	0-0	.000	38-49	.776	57	93	150	5.2	100	7	12	66	60	14	136	4.7
TOTAL	29-15	473/16.3	49-84	.583	0-0	.000	38-49	.776	57	93	150	5.2	100	7	12	66	60	14	136	4.7
All*	77-45	1125/14.6	73-148	.493	0-0	.000	57-87	.655	114	199	313	4.1	220	10	17	127	123	23	203	2.6

^{*} Statistics from prior team/school

					PETERS, Alec														
			Total		3-Point		F-Throws		Rebounds										Scoring
Season	gp-gs	min/avg	fg-fga	pct	fg-fga	pct	ft-fta	pct	off	def	tot	avg	pf	fo	ast	to	blk	stl	pts avg
2013-14 TOTAL	29-29 29-29	835/28.8 835/28.8	125-268 125-268	.466 .466	49-131 49-131	.374 .374	53-69 53-69	.768 .768	28 28	113 113	141 141	4.9 4.9	61 61	0	44 44	58 58	5 5	25 25	352 12.1 352 12.1

					WILLIAMS, Lexus															
			Total		3-Point	3-Point F-Throws			Rebounds										Scori	ng
Season	gp-gs	min/avg	fg-fga	pct	fg-fga	pct	ft-fta	pct	off	def	tot	avg	pf	fo	ast	to	blk	stl	pts	avg
2013-14	29-20	698/24.1	65-163	.399	26-74	.351	48-60	.800	10	54	64	2.2	62	2	74	50	3	33	204	7.0
TOTAL	29-20	698/24.1	65-163	.399	26-74	.351	48-60	.800	10	54	64	2.2	62	2	74	50	3	33	204	7.0

					YEO, Clay															
		1	Total		3-Point		F-Throws		Rebounds										Scori	ng
Season	gp-gs	min/avg	fg-fga	pct	fg-fga	pct	ft-fta	pct	off	def	tot	avg	pf	fo	ast	to	blk	stl	pts	avg
2013-14	24-1	315/13.1	36-85	.424	19-42	.452	11-14	.786	9	30	39	1.6	33	0	27	20	3	7	102	4.3
TOTAL	24-1	315/13.1	36-85	.424	19-42	.452	11-14	.786	9	30	39	1.6	33	0	27	20	3	7	102	4.3